# HOTEL COST ESTIMATING GUIDE 2021 NEHMER HVS DESIGN

NEHMER and HVS DESIGN

# HOTEL COST ESTIMATING GUIDE

2 0 2 1

# TABLE OF CONTENTS

HOTEL COST ESTIMATING GUIDE 2021

Guide to the Cost Guide	6
About the Cost Guide	8
Cost Estimating Summary Sheets	10
Cost Estimating Tables by Hotel Tier	12
Economy	12
Extended Stay	20
Midscale	32
Upscale	46
Upper Upscale	62
Luxury	78
Industry Insights	94
Designing to a Schedule	96
Freight and Warehouse Pricing	98
Sponsor Recognition	100
Glossary of Terms	106

The 2021 Hotel Cost Estimating Guide is the thirteenth edition of this comprehensive planning tool. Nehmer and HVS Design developed the Guide to examine construction and FF&E costs for renovations in each hotel tier. The Guide is intended to be just that - a guide to help provide approximate costs for your softgoods or full renovation with flexibility to customize your preliminary budget to fit your scope. As with any generic budgeting tool, the final costs for a specific project should be developed on a case-specific basis. Below are some tips to aid in directing you to get the most out of this helpful tool.

# Overall

The Guide is divided into six hotel tiers. Each tier has an assumed hotel size and configuration from which the cost data is derived. The assumptions are a way for you to compare against your property to help determine which tier and hotel size it fits.

Once you have selected a hotel tier, you should determine if you want a quick budget number or want to develop a more detailed version of the budget. For quick numbers use the summary pages (Pages 12 and 13). If you want a detailed budget, then use the detailed numbers within the tier you have selected.

The next step is to apply the scope of your renovation to the forecasted numbers, having determined which tier your hotel falls under and determined your scope of work for the renovation. Let's assume you have a six-story, 200-room hotel that needs a softgoods guestroom renovation, but you are planning to keep the artwork, lighting, and soft seating. Due to the type of hotel, you know that your project falls under the Upper Upscale tier.

# **Softgoods Renovation**

For a quick preliminary budget using the summary page only, you would use the guestroom softgoods renovation price for an Upper Upscale hotel in the cost range of between \$9,182 and \$12,551. Now, skip ahead to the adjustments section.

For a more detailed budget you would skip ahead to the Guestroom Softgoods Renovation for the Upper Upscale (page 64) category, and highlight each item that you are replacing including demo and FF&E installation. Each item has a cost range (low to high) and an average cost. Utilizing the average cost number will provide you with the general idea of the cost. Add up the select items needed for your renovation and multiply by the number of keys. This number will provide you with an approximate idea of how much it will cost to do a basic softgoods renovation including construction and FF&E.

Assume guestroom area of approximately 15' x 24' and 7' x 8' entry / closet area (472 SF). Ceilings 9	)' AFF. Painted dryv	vall.		
	RANGE			
Demolition	\$395.31	to	\$589.67	\$484.5
FF&E Installation	\$178.25	to	\$292.42	\$226.8
Artwork, Mirrors and Accessories (Installed Package)	\$911.45	to	\$1,401.04	\$1,145.
Full-height Framed Dressing Mirror	\$221.89	to	\$314.89	\$259.0
Bed Skirt or Box Spring Cover	\$176.64	to	\$210.06	\$193.0
Decorative Pillow	\$109.75	to	\$142.65	\$126.2
Carpet and Pad	\$901.31	to	\$1,078.65	\$988.
Desk Lamp	\$158.07	to	\$197.33	\$177.
Floor Lamp	\$286.44	to	\$382.98	\$334.
End Table Lamp	\$284.32	to	\$362.83	\$323.
Nightstand or Bracket Lamp (2)	\$404.20	to	\$539.47	\$472.
Welcome Light (in Existing Location)	\$228.68	to	\$329.53	\$274.
Desk Chair (including Fabric)	\$341.61	to	\$451.94	\$397.
Lounge Chair (including Fabric)	\$709.74	to	\$930.41	\$820.
Ottoman (including Fabric)	\$291.75	to	\$390.41	\$340.
Sleeper Sofa (including Fabric; Assumes King Rooms Only)	\$536.28	to	\$693.30	\$614.
Paint Textured or Drywall Ceiling	\$322.59	to	\$451.62	\$398.
Paint Trim (Base and Crown)	\$404.81	to	\$631.07	\$508.
Paint Entry Doors, Closet Doors, Frames, and Grilles	\$160.00	to	\$270.00	\$194.
Vinyl Wallcovering (LY 54")	\$1,582.65	to	\$2,017.85	\$1,767.
Window Treatments (Sheer, Blackout, Hardware, Installed)	\$576.07	to	\$873.12	\$724.
Guestroom Softgoods Renovation Cost Per Key	\$9,181.83	to	\$12,551.25	\$10,773

# **Additional Renovation / Full Renovation**

The Guide provides an additional level of renovation costs in the event you want to do a full renovation or even additional elements of a full renovation. Armed with your softgoods renovation cost, you decide you also want to replace the beds, add a tile foyer to the entry, and get new televisions. Under the Upper Upscale Guestroom – Add for a Full Renovation category (page 64), you should highlight the three additions to your scope. Add the average costs associated with each line item.

	RANGE			AVERAGE
Bedsets (Box Spring, Mattress, and Frame)	\$878.53	to	\$1,134.45	\$1,006.49
Entry Area Hard Surface Flooring	\$790.02	to	\$1,127.00	\$994.32
TV and Mount (HD LCD, including Programming Allowance)	\$1,336.16	to	\$1,502.66	\$1,414.06
Guestroom Full Renovation Additional Cost Per Key	\$3.004.71	to	\$3.764.10	\$3,414,86

Take the additional renovation costs and add them to your total softgoods number (before you multiply by the number of keys). Take the combined total of the softgoods and additional renovation item total and multiply that number by the number of keys to get the total construction and FF&E cost for your proposed renovation.

Total Guestroom Renovation Cost				
		AVERAGE		
Guestrooms Softgoods Renovation Cost Per Key	\$9,181.83	to	\$12,551.25	\$10,773.01
Guestroom Full Renovation Additional Cost Per Key	\$3,004.71	to	\$3,764.10	\$3,414.86
Total Construction and FF&E Cost Per Key	\$12,186.54	to	\$16,315.36	\$14,187.87

# **Adjustments**

Once you have the construction and FF&E costs for your project, you also need to account for things not included in the costs above. As stated in the Guide, these costs do not include Professional Fees, Contingency, Operating Supplies + Equipment, Attic Stock, Freight or Sales Tax, the Contractor's General Conditions, Overhead and Profit, etc. Typically, the design cost of a project including the Architecture, Interior Design, Project Management, and Procurement make up about 10% of the overall budget. The freight and tax vary greatly by location and should be adjusted based upon your specific location. For the freight and tax calculation, assume that the FF&E costs are 50% of the costs of the construction and FF&E. For our sample project, we will assume it is a Midwestern location with 6% state and local tax. You also need to apply a contingency to the budget. If you are doing a quick budget, you might apply 15%. If you are doing a detailed version, it might be 10%.

	AVERAGE		
\$9,181.83	to	\$12,551.25	\$10,773.01
\$826.36	to	\$1,129.61	\$969.57
\$275.45	to	\$502.05	\$377.06
\$1,028.36	to	\$1,418.29	\$1,211.96
\$1,696.80	to	\$2,340.18	\$1,999.74
\$13,008.82	to	\$17,941.39	\$15,331.34
	\$9,181.83 \$826.36 \$275.45 \$1,028.36 \$1,696.80	\$826.36 to \$275.45 to \$1,028.36 to \$1,696.80 to	\$9,181.83 to \$12,551.25 \$826.36 to \$1,129.61 \$275.45 to \$502.05 \$1,028.36 to \$1,418.29 \$1,696.80 to \$2,340.18

Adjustments for Detailed Budget				
		AVERAGE		
Costs for Guestroom Renovation from the Detail Pages	\$12,186.54	to	\$16,315.36	\$14,187.87
Construction Markups (18% of Construction)	\$1,096.79	to	\$1,468.38	\$1,276.91
Freight and Tax (6%-8%)	\$365.60	to	\$489.46	\$425.64
Professional Fees	\$1,364.89	to	\$1,827.32	\$1,589.04
Contingency (10%)	\$1,501.38	to	\$2,010.05	\$1,747.95
Total Construction and FF&E Cost Per Key	\$16,515.20	to	\$22,110.57	\$19,227.41



# About the Author

Mr. Feldman has expertise in all facets of Project Management, Architecture, Interior Design, Design Management, and Construction Administration. His experience includes work as Architect and Owner's Representative in the direction and management of commercial, institutional, educational, residential, and hospitality projects. Complementing his education in Architecture, Mr. Feldman completed his Juris Doctorate from Georgetown University in December 1998 and is a member of the Maryland Bar.

# 2021 COST GUIDE CONTRIBUTORS

# NEHMER HVS DESIGN

### **Nehmer and HVS Design**

702 King Farm Blvd, Suite 600 Rockville, MD 20850 ph: 301.670.1635 | ph: 240.683.7123 info@nehmer.com | designinfo@hvs.com nehmer.com | hvsdesign.com



# **Benjamin West**

428 CTC Boulevard Louisville, CO 80027 ph: 303.530.3885 info@benjaminwest.com benjaminwest.com



# The Allied Group

2109 Heck Avenue Neptune, NJ 07753 ph: 732.751.2522 info@addastar.com addastar.com



Freight, Warehouse & Installation Management

# **Audit Logistics**

1172 Century Drive, Suite 245 Louisville, CO 80027 ph: 303.994.7418 dhenke@auditlogistics.com auditlogistics.com



# Reliance Construction Company, LLC

1025 South Dixie Highway Delray Beach, FL 33483 ph: 561.613.5423 rocky@reliancefl.com reliancefl.com



# HITT Contracting Inc.

2900 Fairview Park Drive Falls Church, Virginia 22042 ph: 703.846.9000 planfranchi@hitt-gc.com hitt.com



### First Finish

6240 Old Dobbin Lane, Suite 190 Columbia, MD 21045 ph: 410.290.6450 info@firstfinish.net firstfinish.net

The Nehmer and HVS Design Team would like to thank the above firms for the large amount of time they volunteered to provide us with unit cost data for each of the categories and sub-categories included in the Guide. Nehmer and HVS Design have successfully worked with each of these firms on past projects. All of them are well-known, regionally- or nationally-based contractors that specialize in the hospitality industry. These organizations are acutely aware of the crucial need for efficient operation in hotels with regard to noise and guest satisfaction, as well as the primary need to produce complete, guest-ready hotel rooms, broad areas of costs that will likely apply to most types of hotel renovations, and can provide preliminary insight when planning for such work.

# HOTEL MARKET TIERS | MODEL HOTEL CRITERIA

Line item costs included in this Guide have been estimated using the following models in each hotel tier:

**Economy** | 90 guestrooms, 3 stories (all with guestrooms), 30 rooms/floor

**Extended Stay** | 150 guestrooms, 4 stories (all with guestrooms), 38 rooms/floor

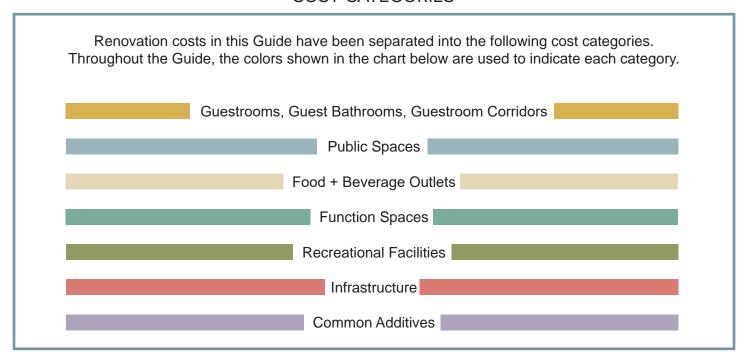
Midscale | 135 guestrooms, 5 stories (all with guestrooms), 27 rooms/floor

**Upscale** | 304 guestrooms, 9 stories (8 with guestrooms), 34 rooms/floor

Upper Upscale | 192 guestrooms, 25 suites, 7 stories (6 with guestrooms), 31 bays/floor

**Luxury** | 200 guestrooms, 20 suites, 6 stories (5 with guestrooms), 37 bays/floor

# **COST CATEGORIES**



When using this Guide, please note that since project-specific conditions will affect the final cost of every renovation project, this Estimating Guide will not include all costs for each hotel renovation. Costs such as Professional Fees, Contingency, Operating Supplies + Equipment, Attic Stock, Freight, Sales Tax, etc. have not been included. However, this Guide does identify broad areas of costs that will likely apply to most types of hotel renovations and can provide preliminary insight when planning for such work.

# HOTEL COST ESTIMATING GUIDE 2021 SUMMARY

Cost Per Guestroom | Per Seat | Per Square Foot

		Economy	Extended Stay	Midscale
Guestrooms & Corridors				
Guestroom	Softgoods Renovation Add for Full Renovation	\$2,261 to \$3,277 Per Guestroom \$2,187 to \$2,819 Per Guestroom	\$6,462 to \$9,004 Per Guestroom \$10,731 to \$14,954 Per Guestroom	\$5,207 to \$7,122 Per Guestroo \$4,897 to \$6,342 Per Guestroo
athroom	Softgoods Renovation (1) Add for Full Renovation (2)	\$709 to \$1,135 Per Guestroom \$3,819 to \$5,332 Per Guestroom	\$963 to \$1,705 Per Guestroom \$7,826 to \$10,320 Per Guestroom	\$1,304 to \$2,210 Per Guestroo \$7,300 to \$9,766 Per Guestroo
Guestroom Corridors (3,4)		\$415 to \$642 Per Guestroom	\$894 to \$1,231 Per Guestroom	\$1,007 to \$1,367 Per Guestroo
ublic Spaces				
Reception Area	Softgoods Renovation (5) Add for Full Renovation	\$33 to \$45 Per SF (180) \$142 to \$186 Per SF (180)	\$12 to \$16 Per SF (1400) \$73 to \$98 Per SF (1400)	\$13 to \$18 Per SF (2500 \$64 to \$88 Per SF (2500
Marketplace / Sundries	Full Renovation	N/A	\$487 to \$714 Per SF (85)	\$490 to \$721 Per SF (85)
Public Restrooms	Softgoods Renovation Add for Full Renovation	\$6 to \$11 Per SF (80) \$75 to \$102 Per SF (80)	\$8 to \$13 Per SF (480) \$78 to \$118 Per SF (480)	\$11 to \$17 Per SF (480) \$79 to \$120 Per SF (480)
ood & Beverage Facilities				
Restaurant	Softgoods Renovation	\$20 to \$28 Per SF (400)	\$31 to \$43 Per SF (1400)	\$31 to \$44 Per SF (1296
Economy: Breakfast Bar Only)	Add for Full Renovation	\$681 to \$930 Per Seat (12) \$41 to \$61 Per SF (400) \$1,367 to \$2,042 Per Seat (12)	\$564 to \$789 Per Seat (76) \$67 to \$99 Per SF (1400) \$1,243 to \$1,816 Per Seat (76)	\$596 to \$832 Per Seat (68) \$96 to \$140 Per SF (1296) \$1,820 to \$2,676 Per Seat (68)
ar & Lounge	Softgoods Renovation	N/A	N/A	\$52 to \$72 Per SF (720)
ar a Lourigo		N/A	N/A	\$692 to \$964 Per Seat (54)
	Add for Full Renovation	N/A N/A	N/A N/A	\$167 to \$229 Per SF (720) \$2,231 to \$3,052 Per Seat (54)
itchen (6) Economy: Storage Pantry Only)	Excl. Equipment Select Kitchen Equipment	N/A N/A	\$56 to \$95 Per SF (80) \$33 to \$43 Per SF (80)	\$18 to \$25 Per SF (400) \$15 to \$20 Per SF (400)
unction Spaces				
refunction	Softgoods Renovation Add for Full Renovation	N/A N/A	N/A N/A	\$24 to \$34 Per SF (750) \$78 to \$121 Per SF (750)
allroom	Softgoods Renovation	N/A	N/A	N/A
leeting Rooms	Add for Full Renovation  Softgoods Renovation	N/A	N/A \$15 to \$21 Per SF (552)	N/A \$13 to \$18 Per SF (2964
· ·	Add for Full Renovation	N/A	\$63 to \$88 Per SF (552)	\$77 to \$111 Per SF (2964
oard Rooms	Softgoods Renovation Add for Full Renovation	N/A N/A	N/A N/A	N/A N/A
uest Amenities				
xercise Facility	Softgoods Renovation Add for Full Renovation (7)	N/A N/A	\$18 to \$31 Per SF (728) \$107 to \$141 Per SF (728)	\$26 to \$33 Per SF (728) \$112 to \$148 Per SF (728)
lutdoor Swimming Pool (8) door Swimming Pool (8,9)		N/A N/A	\$17 to \$29 Per SF (1656) \$57 to \$80 Per SF (1656)	\$19 to \$34 Per SF (1656 \$59 to \$84 Per SF (1656
Outdoor Amenities		N/A	\$46,497 to \$72,635 Allowance	\$50,563 to \$80,207 Allowance
nfrastructure				
outdoor Parking (Seal Lot & Strip	pe Spaces)	\$375 to \$1,050 Per Space (100)	\$375 to \$1,050 Per Space (175)	\$375 to \$1,050 Per Space (1
tructured Parking andscaping (10)		N/A \$11,948 to \$20,072 Allowance	N/A \$23,895 to \$32,617 Allowance	N/A \$23,895 to \$32,617 Allowance
Common Additives (11)				
lew Electronic Key System		\$230 to \$332 Per Key	N/A	N/A
ew RFID Key System (Nested W	ViFi)	N/A	\$345 to \$483 Per Key	\$345 to \$483 Per Key
ew RFID Key System (Nested W levator Cab Finishes levator Modernization	ViFi)	N/A \$7,169 to \$10,036 Per Cab	\$345 to \$483 Per Key \$10,156 to \$15,430 Per Cab	\$3,416 to \$12,426 Per Cab
ew RFID Key System (Nested W levator Cab Finishes levator Modernization Hydraulic, per Cab Traction, per Cab	ViFi)	N/A	\$345 to \$483 Per Key	\$3,416 to \$12,426 Per Cab
ew RFID Key System (Nested Wevator Cab Finishes evator Modernization Hydraulic, per Cab Traction, per Cab scalator Modernization		N/A \$7,169 to \$10,036 Per Cab \$50,426 to \$67,517 Per Cab (3 Stops) N/A	\$345 to \$483 Per Key \$10,156 to \$15,430 Per Cab \$67,234 to \$90,023 Per Cab (4 Stops) N/A	\$3,416 to \$12,426 Per Cab \$84,043 to \$112,529 Per Cab (5 S N/A
ew RFID Key System (Nested Wevator Cab Finishes levator Modernization Hydraulic, per Cab Traction, per Cab Scalator Modernization lectronic Signage Boards Basic System - One Lobby Scr Additional Lobby / Prefunction	rreen (42* diag.) Screens	N/A   S7,169 to \$10,036 Per Cab   S50,426 to \$67,517 Per Cab (3 Stops)   N/A	\$345 to \$483 Per Key \$10,156 to \$15,430 Per Cab \$67,234 to \$90,023 Per Cab (4 Stops) N/A N/A N/A	\$3,416 to \$12,426 Per Cab  \$84,043 to \$112,529 Per Cab (5 S N/A N/A  \$11,948 to \$16,309 Per Screen N/A
ew RFID Key System (Nested W levator Cab Finishes levator Modernization Hydraulic, per Cab Traction, per Cab scalator Modernization lectronic Signage Boards Basic System - One Lobby Sci Additional Meeting Room Doo Additional Meeting Room Doo TAC Unit Direct Replacement, N	rreen (42° diag.) Screens r Screen (18° diag.) NIC Finishes	N/A   S1,039 to \$10,036 Per Cab   S50,426 to \$67,517 Per Cab (3 Stops)   N/A   N/A   N/A   N/A   N/A   N/A   N/A   S1,039 to \$1,372 Each   S7,169	\$345 to \$483 Per Key \$10,156 to \$15,430 Per Cab \$67,234 to \$90,023 Per Cab (4 Stops) N/A N/A N/A \$1,070 to \$1,372 Each	\$3,416 to \$12,426 Per Cab  \$84,043 to \$112,529 Per Cab (5 \$
ew RFID Key System (Nested Wevator Cab Finishes evator Cab Finishes evator Modernization Hydraulic, per Cab Traction, per Cab scalator Modernization ectronic Signage Boards Basic System - One Lobby Sci Additional Lobby / Prefunction Additional Meeting Room Doo TAC Unit Direct Replacement, N wo-Pipe Horizontal Fan Coil Unit Dur-Pipe Vertical Fan Coil Unit Unit 20	rreen (42° diag.) Screens r Screen (18° diag.) NIC Finishes It Direct Replacement, NIC Finishes Direct Replacement with Drywall Repair	N/A   S7,169 to \$10,036 Per Cab   \$50,426 to \$67,517 Per Cab (3 Stops)   N/A	\$345 to \$483 Per Key \$10,156 to \$15,430 Per Cab \$67,234 to \$90,023 Per Cab (4 Stops) N/A N/A N/A N/A N/A	\$3,416 to \$12,426 Per Cab  \$84,043 to \$112,529 Per Cab (5 S N/A N/A    \$11,948 to \$16,309 Per Screen N/A N/A    \$11,948 to N/A    \$10,000 Per Screen N/A N/A    \$11,948 N/A    \$11,948 N/A   \$11,948 N/A    \$11,948 N/A   \$11,948 N/A    \$11,948 N/A    \$11,948 N/A     \$11,948 N/A     \$11,948 N/A     \$11,948 N/A     \$11,948
ew RFID Key System (Nested Wevator Cab Finishes evator Cab Finishes evator Modernization Hydraulic, per Cab Traction, per Cab Scalator Modernization ectronic Signage Boards Basic System - One Lobby Scr Additional Meeting Room Doo TAC Unit Direct Replacement, N wo-Pipe Horizontal Fan Coil Unit pur-Pipe Vertical Fan Coil Unit pur-Pipe Vertical Fan Coil Unit guindry Equipment (Direct Equip 75# Washer	rreen (42° diag.) Screens r Screen (18° diag.) NIC Finishes It Direct Replacement, NIC Finishes Direct Replacement with Drywall Repair	N/A   S7,169 to \$10,036 Per Cab   S50,426 to \$67,517 Per Cab (3 Stops)   N/A	\$445 to \$483 Per Key \$10,156 to \$15,430 Per Cab \$67,234 to \$90,023 Per Cab (4 Stops) N/A N/A N/A \$1,070 to \$1,372 Each N/A N/A N/A \$1,070 to \$1,372 Each N/A N/A	\$3,416 to \$12,426 Per Cab  \$84,043 to \$112,529 Per Cab (5 S N/A N/A  \$11,948 to \$16,309 Per Screen N/A N/A  \$1,070 to \$1,372 Each N/A
aw RFID Key System (Nested Wevator Cab Finishes evator Cab Finishes evator Modernization Hydraulic, per Cab Traction, per Cab scalator Modernization ectronic Signage Boards Basic System - One Lobby Sci Additional Lobby / Prefunction Additional Meeting Room Doo TAC Unit Direct Replacement, No-Pipe Horizontal Fan Coil Unit undry Equipment (Direct Equip 75# Washer 125# Dyver	rreen (42° diag.) Screens r Screen (18° diag.) NIC Finishes It Direct Replacement, NIC Finishes Direct Replacement with Drywall Repair	N/A   S7,169 to \$10,036 Per Cab   S50,426 to \$67,517 Per Cab (3 Stops)   N/A	\$445 to \$483 Per Key \$10,156 to \$15,430 Per Cab  \$67,234 to \$90,023 Per Cab (4 Stops)	\$3,416 to \$12,426 Per Cab  \$84,043 to \$112,529 Per Cab (5 S)  N/A  \$11,948 to \$16,309 Per Screen  N/A  N/A  \$1,070 to \$1,372 Each  N/A  N/A  \$1,070 to \$31,72 Each  N/A  \$23,895 to \$32,617 Each  \$35,843 to \$45,162 Each
aw RFID Key System (Nested Wevator Cab Finishes evator Modernization Hydraulic, per Cab Traction, per Cab per	ereen (42" diag.) Screens r Screen (18" diag.) NIC Finishes It Direct Replacement, NIC Finishes Direct Replacement with Drywall Repair ment Replacement with Access)	N/A   S7,169 to \$10,036 Per Cab   S50,426 to \$67,517 Per Cab (3 Stops)   N/A	\$445 to \$483 Per Key \$10,156 to \$15,430 Per Cab \$67,234 to \$90,023 Per Cab (4 Stops) N/A N/A N/A \$1,070 to \$1,372 Each N/A N/A N/A \$1,070 to \$1,372 Each N/A N/A	\$3,416 to \$12,426 Per Cab  \$84,043 to \$112,529 Per Cab (5 S)  N/A  \$11,948 to \$16,309 Per Screen  N/A  N/A  \$1,070 to \$1,372 Each  N/A  N/A  \$23,895 to \$32,617 Each
ew RFID Key System (Nested Wevator Cab Finishes evator Modernization Hydraulic, per Cab Traction, per Cab per	ereen (42" diag.) Screens r Screen (18" diag.) NIC Finishes It Direct Replacement, NIC Finishes Direct Replacement with Drywall Repair ment Replacement with Access)	N/A   S7,169 to \$10,036 Per Cab   S50,426 to \$67,517 Per Cab (3 Stops)   N/A	\$345 to \$483 Per Key \$10,156 to \$15,430 Per Cab \$67,234 to \$90,023 Per Cab (4 Stops) N/A N/A \$1,070 to \$1,372 Each N/A N/A \$1,070 to \$1,372 Each N/A N/A \$1,070 to \$4,372 Each N/A \$1,070 to \$4,372 Each N/A \$1,070 to \$4,372 Each \$1,372 Each	\$3,416 to \$12,426 Per Cab  \$84,043 to \$112,529 Per Cab (5 S N/A N/A  \$11,948 to \$16,309 Per Screen N/A N/A  \$1,070 to \$1,372 Each N/A N/A  \$23,895 to \$32,617 Each \$35,643 to \$45,162 Each \$119,477 to \$135,487 Each
ew RFID Key System (Nested Wevator Cab Finishes levator Modernization Hydraulic, per Cab Traction, per Cab Traction, per Cab	ereen (42" diag.) Screens r Screen (18" diag.) NIC Finishes It Direct Replacement, NIC Finishes Direct Replacement with Drywall Repair ment Replacement with Access)	N/A   S7,169 to \$10,036 Per Cab   S50,426 to \$67,517 Per Cab (3 Stops)   N/A	\$345 to \$483 Per Key \$10,156 to \$15,430 Per Cab  \$67,234 to \$90,023 Per Cab (4 Stops)	\$3,416 to \$12,426 Per Cab  \$84,043 to \$112,529 Per Cab (5 S) N/A  \$11,948 to \$16,309 Per Screen N/A  \$1,070 to \$1,372 Each N/A  \$1,070 to \$3,372 Each N/A  \$23,895 to \$32,617 Each \$35,843 to \$45,162 Each \$119,477 to \$135,487 Each \$11,948 to \$50,180 Allowance  \$17,371 to \$24,000 Per Key \$19,602 to \$24,000 Per Key
ew RFID Key System (Nested Wewator Cab Finishes levator Cab Finishes levator Modernization Hydraulic, per Cab Traction, per Cab Scalator Modernization lectronic Signage Boards Basic System - One Lobby Scr Additional Lobby / Prefunction TAC Unit Direct Replacement, No wo-Pipe Horizontal Fan Coil Unit Da undry Equipment (Direct Equip 75# Washer 125# Dryer Inoner / Folder orte Cochere - Re-image: Demo uestroom ADA Modifications Balthub Room Roll-in Shower Room	ereen (42" diag.) Screens r Screen (18" diag.) NIC Finishes It Direct Replacement, NIC Finishes Direct Replacement with Drywall Repair ment Replacement with Access)	N/A   S7,169 to \$10,036 Per Cab   S50,426 to \$67,517 Per Cab (3 Stops)   N/A	\$345 to \$483 Per Key \$10,156 to \$15,430 Per Cab \$67,234 to \$90,023 Per Cab (4 Stops) N/A N/A N/A \$1,070 to \$1,372 Each N/A N/A \$1,070 to \$1,372 Each N/A N/A \$1,070 to \$32,617 Each \$35,843 to \$45,162 Each \$119,477 to \$135,487 Each \$119,477 to \$135,487 Each \$119,487 to \$50,180 Allowance \$116,000 to \$24,000 Per Key \$17,857 to \$28,000 Per Key \$11,948 to \$17,563 Each	\$3,416 to \$12,426 Per Cab  \$84,043 to \$112,529 Per Cab (5 S N/A N/A N/A  \$11,948 to \$16,309 Per Screen N/A N/A  \$1,070 to \$1,372 Each N/A N/A  \$23,895 to \$32,617 Each \$35,843 to \$45,162 Each \$119,477 to \$135,487 Each \$119,477 to \$135,487 Each \$119,48 to \$50,180 Allowance  \$17,371 to \$24,000 Per Key \$19,602 to \$28,000 Per Key \$11,948 to \$71,636 Each
ew RFID Key System (Nested Wevator Cab Finishes levator Modernization Hydraulic, per Cab Traction, per Cab Traction, per Cab Scalator Modernization lectronic Signage Boards Basic System - One Lobby Sca Additional Lobby / Prefunction Additional Meeting Room Door TAC Unit Direct Replacement, wo-Pipe Horizontal Fan Coil Unit Daur-Pipe Vertical Fan Coil Unit Daurdy Equipment (Direct Equipment Comment (Direct Equipment (Direct Eq	creen (42" diag.) Screens r Screen (18" diag.) NIC Finishes it Direct Replacement, NIC Finishes Direct Replacement with Drywall Repair ment Replacement with Access) Dish and Replace	N/A   S7,169 to \$10,036 Per Cab   S50,426 to \$67,517 Per Cab (3 Stops)   N/A	\$445 to \$483 Per Key \$10,156 to \$15,430 Per Cab \$67,234 to \$90,023 Per Cab (4 Stops) N/A N/A N/A \$1,070 to \$1,372 Each N/A N/A \$1,070 to \$1,372 Each N/A N/A \$11,947 to \$135,487 Each \$119,477 to \$135,487 Each \$119,487 to \$50,180 Allowance \$16,000 to \$24,000 Per Key \$17,867 to \$28,000 Per Key \$11,948 to \$50,180 Allowance	\$3,416 to \$12,426 Per Cab  \$84,043 to \$112,529 Per Cab (5 S N/A N/A
lew RFID Key System (Nested Milewator Cab Finishes clevator Modernization Hydraulic, per Cab Traction, per Cab Scalator Modernization Historian Signape Boards Basic System - One Lobby Sca Additional Lobby / Prefunction Additional Meeting Room Door TAC Unit Direct Replacement, Moe-Pipe Horizontal Fan Coil Unit Our-Pipe Vertical Fan Coil Unit Our-Pipe Vertical Fan Coil Unit Our-Pipe Vertical Fan Coil Unit Direct Equip 75# Washer 125# Dryer Itoner / Folder Forte Cochere - Re-image: Demo Suestroom ADA Modifications Balthub Room Sterior Signage - Monument Acterior Signage - How Exterior Signage - New Exterior Signage - New Exterior Signage - New Exterior Summer Enclosure (CMU Walls, Swer-operated, B-partine Entra En	ereen (42" diag.) Screens 's Screen (18" diag.) NIC Finishes It Direct Replacement, NIC Finishes Direct Replacement with Drywall Repair ment Replacement with Access)  Dish and Replace  Brand Sign in Existing Location , Wood Gate, Bollards, Concrete Pad) noe Doors (Inner and Outer at a Vestibule)	N/A   \$7,169 to \$10,036 Per Cab   \$50,426 to \$67,517 Per Cab (3 Stops)   N/A	\$445 to \$483 Per Key \$10,156 to \$15,430 Per Cab  \$67,234 to \$90,023 Per Cab (4 Stops)	\$3,416 to \$12,426 Per Cab  \$84,043 to \$112,529 Per Cab (5 S)  N/A  \$11,948 to \$16,309 Per Screen  N/A  \$1,070 to \$1,372 Each  N/A  \$1,070 to \$3,372 Each  N/A  \$1,070 to \$3,372 Each  N/A  \$1,070 to \$4,162 Each  \$119,477 to \$135,487 Each  \$119,477 to \$135,487 Each  \$119,48 to \$50,180 Allowance  \$17,371 to \$24,000 Per Key  \$11,948 to \$24,000 Per Key  \$11,948 to \$45,162 Each  \$11,948 to \$45,162 Each  \$15,763 Each  \$29,869 to \$38,890 Each  \$35,843 to \$45,162 Each  \$15,711 to \$17,922 Each  \$15,711 to \$17,922 Each
lew RFID Key System (Nested Wilewator Cab Finishes clevator Modernization Hydraulic, per Cab Traction, per Cab Scalator Modernization Heldraulic, per Cab Scalator Modernization Electronic Signage Boards Basic System - One Lobby Scalator Modernization Additional Meeting Room Door TAC Unit Direct Replacement, No-Pipe Horizontal Fan Coil Unit Our-Pipe Vertical Fan Coil Unit Caundry Equipment (Direct Equipi 75# Washer 125# Dryer Ironer / Folder Order Cochere - Re-image: Demo Statistic Modernic Mod	creen (42" diag.) Screens 's Screen (18" diag.) IXIC Finishes It Direct Replacement, IXIC Finishes IT Direct Replacement with Drywall Repair ment Replacement with Access)  Dish and Replace  Grand Sign in Existing Location , Wood Gate, Bollards, Concrete Pad) noe Doors (Inner and Outer at a Vestibule) e Hearth and Surrounding Wall (Public Area) aurant	N/A   S7,169 to \$10,036 Per Cab   S50,426 to \$67,517 Per Cab (3 Stops)   N/A	\$445 to \$483 Per Key \$10,156 to \$15,430 Per Cab  \$67,234 to \$90,023 Per Cab (4 Stops)	\$3,416 to \$12,426 Per Cab  \$84,043 to \$112,529 Per Cab (5 S)  N/A  \$11,948 to \$16,309 Per Screen  N/A  \$1,070 to \$1,372 Each  N/A  \$1,070 to \$3,372 Each  N/A  \$1,070 to \$4,372 Each  N/A  \$23,895 to \$32,617 Each  \$35,643 to \$45,162 Each  \$11,947 to \$135,487 Each  \$11,947 to \$135,487 Each  \$11,948 to \$50,180 Allowance  \$17,371 to \$24,000 Per Key  \$19,602 to \$28,000 Per Key  \$1,948 to \$17,563 Each  \$29,869 to \$38,90 Each  \$35,843 to \$45,162 Each  \$15,711 to \$12,000 Per Key  \$11,948 to \$17,563 Each  \$29,869 to \$38,890 Each  \$35,843 to \$45,162 Each  \$35,843 to \$45,162 Each  \$15,711 to \$17,922 Each  \$22,000 to \$35,640 Per Pair  \$12,075 to \$25,000 Allowance
lew RFID Key System (Nested W levator Cab Finishes levator Modernization Hydraulic, per Cab Traction, per Cab Scalator Modernization lectronic Signage Boards Basic System - One Lobby Sca Additional Lobby / Prefunction Additional Meeting Room Door TAC Unit Direct Replacement, Noe-Pipe Horizontal Fan Coil Unit Our-Pipe Vertical Fan Coil Unit Our-Pipe Vertical Fan Coil Unit Our-Pipe Vertical Fan Coil Unit Caundry Equipment (Direct Equip 75# Washer 125# Dryer Ironer / Folder orte Cochere - Re-image: Demo isuestroom ADA Modifications Bathub Room Roll-in Shower Room Kerier Signage - Monument xterior Signage - New Exterior B irumpster Enclosure (CMU Walls, ower-operated, Bi-parting Entra ireplace - Natural Gas with Ston dd Screening for Buffer in Resta	ereen (42" diag.)  Screens  To Screen (18" diag.)  NIC Finishes  It Direct Replacement, NIC Finishes  Tirect Replacement with Drywall Repair ment Replacement with Access)  Diish and Replace  Grand Sign in Existing Location  , Wood Gate, Bollards, Concrete Pad)  nce Doors (Inner and Outer at a Vestibule)  te Hearth and Surrounding Wall (Public Area)  surrant  in did Hardware	N/A   S7,169 to \$10,036 Per Cab   S50,426 to \$67,517 Per Cab (3 Stops)   N/A	\$445 to \$483 Per Key \$10,156 to \$15,430 Per Cab  \$67,234 to \$90,023 Per Cab (4 Stops) N/A N/A  \$1,070 to \$1,372 Each N/A N/A  \$1,070 to \$1,372 Each N/A  \$23,895 to \$32,617 Each \$35,843 to \$45,162 Each \$11,947 to \$135,487 Each \$11,948 to \$50,180 Allowance  \$16,000 to \$24,000 Per Key \$17,857 to \$28,000 Per Key \$17,857 to \$28,000 Per Key \$17,857 to \$38,990 Each \$29,869 to \$38,890 Each \$29,869 to \$38,890 Each \$20,000 to \$34,000 Per Key \$11,948 to \$17,563 Each \$29,869 to \$38,890 Each \$20,000 to \$36,640 Per Pair \$12,075 to \$25,000 Allowance  N/A  \$10,000 to \$24,000 Per Key \$11,948 to \$17,563 Each \$29,869 to \$38,890 Each \$20,000 to \$36,640 Per Pair \$12,075 to \$25,000 Allowance N/A  \$10,000 to \$24,000 Per Key \$11,948 to \$17,563 Each \$20,000 to \$36,640 Per Pair \$20,000 to \$36,640 Per Pair \$10,000 to \$26,000 Allowance N/A	\$3,416 to \$12,426 Per Cab  \$84,043 to \$112,529 Per Cab (5 S N/A N/A    \$11,948 to \$16,309 Per Screen N/A N/A    \$11,948 to \$16,309 Per Screen N/A N/A    \$1,070 to \$1,372 Each N/A N/A    \$23,895 to \$32,617 Each \$35,843 to \$45,162 Each \$119,477 to \$135,487 Each \$119,477 to \$135,487 Each \$119,477 to \$135,487 Each \$119,477 to \$135,487 Each \$119,488 to \$50,180 Allowance \$17,371 to \$24,000 Per Key \$19,602 to \$28,000 Per Key \$11,948 to \$17,563 Each \$29,869 to \$38,890 Each \$29,869 to \$38,890 Each \$23,861 to \$45,162 Each \$15,711 to \$17,922 Each \$22,000 to \$35,640 Per Pair \$12,075 to \$25,000 Allowance N/A \$676 to \$1,208 Each \$10,000 Allowance N/A \$676 to \$1,208 Each \$1,000 Allowance N/A \$1,000 A
lew RFID Key System (Nested Wiewator Cab Finishes levator Modernization Hydraulic, per Cab Scalator Modernization Ectronic Signage Portugation Bectronic Signage Hostory Additional Lobby / Prefunction Additional Meeting Room Door TAC Unit Direct Replacement, Move-Pipe Horizontal Fan Coil Unit Our-Pipe Vertical Fan Coil Unit Direct Equipy 75# Washer 125# Dryer Itoner / Folder orte Cochere - Re-image: Demo tusestrom ADA Modifications Bathub Room xterior Signage - Monument xterior Signage - New Exterior B yterior Signage - New Exterior B	reen (42" diag.) Screens 'r Screen (18" diag.) NIC Finishes It Direct Replacement, NIC Finishes Direct Replacement with Drywall Repair ment Replacement with Access)  Dish and Replace  Grand Sign in Existing Location , Wood Gate, Bollards, Concrete Pad) noe Doors (Inner and Outer at a Vestibule) the Hearth and Surrounding Wall (Public Area) aurrant and Hardware Doors and Hardware Doors and Hardware	N/A   S7,169 to \$10,036 Per Cab   S50,426 to \$67,517 Per Cab (3 Stops)	\$445 to \$483 Per Key \$10,156 to \$15,430 Per Cab  \$67,234 to \$90,023 Per Cab (4 Stops)  N/A  N/A  N/A  \$1,070 to \$1,372 Each  N/A  \$1,070 to \$1,372 Each  N/A  \$23,895 to \$32,617 Each  \$35,843 to \$45,162 Each \$119,477 to \$135,487 Each \$119,487 to \$50,180 Allowance  \$16,000 to \$24,000 Per Key \$11,948 to \$50,180 Allowance  \$16,800 to \$24,000 Per Key \$11,948 to \$17,563 Each \$29,869 to \$38,890 Each \$29,869 to \$38,890 Each \$21,075 to \$26,000 Allowance  \$16,000 to \$24,000 Per Key \$11,948 to \$17,563 Each \$29,000 to \$35,640 Per Pair \$22,000 to \$35,640 Per Pair \$12,075 to \$26,000 Allowance  N/A \$676 to \$1,035 Each \$5,791 to \$2,222 Each \$2,222 Each \$2,235 Each \$22,000 Long Each \$22,000 Allowance \$22,000 Allowance \$22,000 Allowance \$22,000 Each \$22,	\$3,416 to \$12,426 Per Cab  \$84,043 to \$112,529 Per Cab (5 S N/A N/A
lew RFID Key System (Nested Milewator Cab Finishes cilevator Cab Finishes cilevator Cab Finishes cilevator Modernization Hydraulic, per Cab Traction, per Cab Scalator Modernization Electronic Signage Boards Basic System - One Lobby Sca Additional Lobby / Prefunction Additional Meeting Room Door TAG Unit Direct Replacement, Nico-Pipe Horizontal Fan Coil Unit Our-Pipe Vertical Fan Coil Unit Caundry Equipment (Direct Equip 75# Washer 125# Dryer Londer Folder Toner / Folder Porte Cochere - Re-image: Demo Suestroom ADA Modifications Bathub Room Roll-in Shower Room Exterior Signage - Monument Exterior Signage - New Exterior Bumpster Enclosure (CMU Walls, lower-operated, Bi-parting Entra Fireplace - Natural Gas with Ston 4dd Screening for Buffet in Rosta Replace Guestroom Connecting Leplace Cornecting Leplace Cornecting Leplace Cornecting Leplace Cornecting Leplace Cornecting Ceplace Ceptage	erreen (42" diag.) Screens To Screen (18" diag.) NIC Finishes It Direct Replacement, NIC Finishes It Direct Replacement with Drywall Repair ment Replacement with Access) Dish and Replace  Brand Sign in Existing Location , Wood Gate, Bollards, Concrete Pad) nce Doors (Inner and Outer at a Vestibule) te Hearth and Surrounding Wall (Public Area) surant und Hardware Doors and Hardware and Hardware with Pair of Swing Doors and Hardware	N/A   S7,169 to \$10,036 Per Cab   S50,426 to \$67,517 Per Cab (3 Stops)   N/A   S676 to \$1,961 Each   S1,1495 to \$1,961 Each   S1,495 to \$1,961 Each   S1,495 to \$1,962 Each   S2,000 to \$35,640 Per Pair   N/A   N/A   N/A   S676 to \$1,961 Each   S1,495 to \$1,961 Each   S1,561 Each   S	\$445 to \$483 Per Key \$10,156 to \$15,430 Per Cab  \$67,234 to \$90,023 Per Cab (4 Stops) N/A N/A  N/A  \$1,070 to \$1,372 Each N/A  N/A  \$23,895 to \$32,617 Each \$35,843 to \$45,162 Each \$11,948 to \$50,180 Allowance  \$11,948 to \$50,180 Allowance  \$16,000 to \$24,000 Per Key \$11,948 to \$50,180 Allowance  \$11,946 to \$15,053 Each \$29,869 to \$38,890 Each \$29,869 to \$38,890 Each \$29,869 to \$36,40 Per Pair \$12,075 to \$25,000 Allowance  \$14,955 to \$22,222 Each \$1,000 Allowance	\$3,416 to \$12,426 Per Cab  \$84,043 to \$112,529 Per Cab (5 S)  N/A  \$11,948 to \$16,309 Per Screen  N/A  \$1,070 to \$1,372 Each  N/A  \$1,070 to \$1,372 Each  N/A  \$23,895 to \$32,617 Each  \$35,843 to \$45,162 Each \$11,947 to \$135,487 Each \$11,948 to \$50,180 Allowance  \$17,371 to \$24,000 Per Key \$11,948 to \$50,180 Allowance  \$17,371 to \$135,487 Each \$11,948 to \$50,180 Allowance  \$17,371 to \$40,000 Per Key \$11,948 to \$50,180 Allowance  \$17,371 to \$17,563 Each \$29,669 to \$33,890 Each \$15,711 to \$17,922 Each \$22,000 to \$35,640 Per Pair \$12,075 to \$25,000 Allowance  N/A \$676 to \$1,208 Each \$1,610 to \$2,222 Each

# HOTEL COST ESTIMATING GUIDE 2021 SUMMARY

Cost Per Guestroom | Per Seat | Per Square Foot

Upscale			Upper Upscale					Luxury			
\$7,239 to	\$9,912	Per Guestroom	\$9,182	to	\$12,551	Per Guestroom	\$15,329	to	\$21,054	Per Guestroom	
\$9,223 to		Per Guestroom	\$14,296	to	\$19,811	Per Guestroom	\$24,283	to	\$32,954	Per Guestroom	
\$1,615 to \$8,116 to		Per Guestroom Per Guestroom	\$1,923 \$10,201	to to	\$3,144 \$15,489	Per Guestroom Per Guestroom	\$3,433 \$17,481	to to	\$5,268 \$26,920	Per Guestroom Per Guestroom	
\$1,306 to	\$1,798	Per Guestroom	\$1,690	to	\$2,341	Per Guestroom	\$1,914	to	\$2,722	Per Guestroom	
\$15 to \$110 to	\$21 \$157	Per SF (3500) Per SF (3500)	\$20 \$112	to to	\$28 \$159	Per SF (4800) Per SF (4800)	\$34 \$159	to	\$47 \$244	Per SF (4000) Per SF (4000)	
\$358 to		Per SF (205)	\$367	to	\$525	Per SF (205)			N/A		
\$17 to		Per SF (1440)	\$21 \$123	to	\$31	Per SF (1440) Per SF (1440)	\$19 \$144	to	\$27	Per SF (1920)	
\$106 to	\$180	Per SF (1440)	\$123	to	\$202	Per SF (1440)	\$144	to	\$213	Per SF (1920)	
\$40 to	\$54	Per SF (3000)	\$39	to	\$52	Per SF (4560)	\$48	to	\$65	Per SF (3200)	
\$849 to \$100 to	\$1,148	Per Seat (140) Per SF (3000)	\$906 \$102	to to	\$1,223 \$147	Per Seat (195) Per SF (4560)	\$1,272 \$102	to to	\$1,724 \$143	Per Seat (120) Per SF (3200)	
\$2,153 to		Per Seat (140)	\$2,396	to	\$3,446	Per Seat (195)	\$2,728	to	\$3,824	Per Seat (120)	
\$51 to \$910 to	\$70 \$1,246	Per SF (1600) Per Seat (90)	\$73 \$1,256	to	\$100 \$1,721	Per SF (1200) Per Seat (70)	\$83 \$1,904	to	\$112 \$2,584	Per SF (1200) Per Seat (52)	
\$153 to \$2,717 to		Per SF (1600) Per Seat (90)	\$214 \$3,664	to	\$322 \$5,515	Per SF (1200) Per Seat (70)	\$285 \$6,583	to	\$443 \$10,221	Per SF (1200) Per Seat (52)	
\$28 to \$19 to		Per SF (3500) Per SF (3500)	\$20 \$21	to	\$28 \$28	Per SF (4200) Per SF (4200)	\$21 \$23	to	\$29 \$31	Per SF (4200) Per SF (4200)	
\$19 to	\$25	Per SF (7250)	\$23 \$77	to	\$30	Per SF (6250)	\$38	to	\$49	Per SF (3100)	
\$66 to		Per SF (7250)  Per SF (8550)	\$17	to	\$111 \$18	Per SF (6250)  Per SF (4500)	\$136 \$15	to	\$199 \$19	Per SF (3100) Per SF (4800)	
\$110 to		Per SF (8550)	\$208	to	\$313	Per SF (4500)	\$255	to	\$379	Per SF (4800)	
\$14 to \$75 to		Per SF (11900) Per SF (11900)	\$20 \$107	to to	\$28 \$153	Per SF (8400) Per SF (8400)	\$38 \$172	to to	\$53 \$249	Per SF (3000) Per SF (3000)	
\$25 to		Per SF (728)	\$29	to	\$38	Per SF (1456)	\$38	to	\$49	Per SF (1456)	
\$103 to	\$148	Per SF (728)	\$110	to	\$163	Per SF (1456)	\$145	to	\$206	Per SF (1456)	
\$28 to	\$36	Per SF (1092)	\$28	to	\$35	Per SF (1456)	\$30	to	\$37	Per SF (1820)	
\$134 to		Per SF (1092)	\$131	to	\$171	Per SF (1456)	\$133	to	\$171	Per SF (1820)	
\$28 to \$73 to	\$46 \$102	Per SF (2700) Per SF (2016)	\$24 \$85	to to	\$40 \$116	Per SF (3300) Per SF (2496)	\$17 \$93	to to	\$28 \$130	Per SF (6600) Per SF (3576)	
\$122,948 to	\$217,042	Allowance	\$232,433	to	\$353,791	Allowance	\$301,723	to	\$454,734	Allowance	
\$375 to	\$1,050 N/A	Per Space (486)	\$1,287	to	N/A \$1,893	Per Space (347)	\$1,383	to	N/A \$2,035	Per Space (352)	
\$47,791 to	\$75,270	Allowance	\$71,686	to	\$100,360	Allowance	\$107,529	to	\$150,541	Allowance	
						,					
\$345 to \$14,935 to	N/A \$483 \$21,201	Per Key Per Cab	\$345 \$20,908	to	N/A \$483 \$30,484	Per Key Per Cab	\$345 \$29,869	to	N/A \$483 \$38,890	Per Key Per Cab	
\$14,935 to	\$21,201 N/A	i di Gab	920,900	to	\$30,484 N/A	i di Cab	⊕∠9,009	ıU	\$38,890 N/A	i ci Gab	
\$237,639 to		Per Cab (9 Stops)	\$195,703 \$358,430	to to	\$244,302 \$526,892	Per Cab (7 Stops) Per Flight	\$177,064 \$358,430	to to	\$219,187	Per Cab (6 Stops) Per Flight	
\$17,922 to		Per Screen	\$17,922 \$5,074	to	\$25,843	Per Screen	\$29,869	to	\$48,926	Per Screen	
\$5,974 to \$5,801 to	\$8,614 \$8,432 N/A	Per Screen Per Screen	\$5,974 \$8,961	to	\$8,614 \$11,165 N/A	Per Screen Per Screen	\$9,956 \$8,961	to	\$16,309 \$11,165 N/A	Per Screen Per Screen	
\$2,366 to \$3,058 to	\$4,600	Each Each	\$3,058	to	N/A \$5,496	Each	\$3,058	to	N/A \$5,496	Each	
\$23,895 to	\$32,617	Each	\$23,895	to	\$32,617	Each	\$23,895	to	\$32,617	Each	
\$35,843 to \$119,477 to \$29,869 to	\$135,487	Each Each Allowance	\$35,843 \$119,477 \$41.817	to to	\$45,162 \$135,487 \$81,543	Each Each Allowance	\$35,843 \$119,477	to to	\$45,162 \$135,487	Each Each Allowance	
\$29,869 to	\$68,998	Per Key	\$41,817	to	\$40,084	Per Key	\$59,738 \$36,918	to	\$132,978 \$49,344	Per Key	
\$24,150 to \$17,922 to	\$29,900	Per Key Each	\$24,150 \$17,922	to to	\$46,000 \$23,836	Per Key Each	\$43,125 \$17,922	to to	\$55,200 \$23,836	Per Key Each	
\$47,791 to	N/A \$57,707	Each	\$47,791	to	N/A \$57,707	Each	\$47,791	to	N/A \$57,707	Each	
\$22,000 to	N/A \$35,640	Per Pair	\$22,000	to	N/A \$35,640	Per Pair	\$22,000	to	N/A \$35,640	Per Pair	
\$12,075 to \$12,075 to \$676 to		Allowance Allowance Each	\$17,250 \$12,075 \$883	to to	\$28,750 \$57,500 \$1,265	Allowance Allowance Each	\$20,125 \$921	to	\$30,188 N/A \$1,751	Allowance	
\$1,663 to \$1,380 to	\$2,530	Each Each	\$1,663 \$1,495	to	\$2,760 \$1,932	Each Each	\$1,961 \$1,610	to	\$2,565 \$2,234	Each Each	
\$518 to \$1,093 to	\$891 \$1,280	Per Pair Each	\$650 \$1,105	to to	\$891 \$1,380	Per Pair Each	\$650 \$1,105	to	\$1,093 \$1,947	Per Pair Each	
\$1,146 to		Each	\$1,218	to	\$3,194	Each			N/A		

### **General Notes**

- This estimating information is a guideline only. Before utilizing this information for any renovation, a full budget estimate should be prepared by Nehmer and HVS Design.
- Sources: Nehmer historical data, misc. purchasing organization unit price information, input from U.S. General Contractors, geographically diverse.
- Costs indicated in this Estimating Guide do NOT include Professional Fees, Contingency, Operating Supplies, and Equipment, Attic Stock, Freight or Sales Tax, etc.
- Costs indicated in this Estimating Guide do NOT include the Contractor's General Conditions, Overhead and Profit. Cost for Performance Bonds and Building Permits are NOT included.

### **Footnotes**

- Includes vanity light, vinyl wallcovering, framed mirror, or back-lit mirror, paint ceiling.
- Adds vanity (base), vanity top, faucet, stone / tile tub surround, shower valve, tub diverter, tub drain, tub refinish, porcelain tile floor with tile base.
- Includes carpet and double stick pad, vinyl wallcovering, sconce lighting, artwork, window treatments, paint ceiling, painted millwork running trim, furniture, signage, and ice machines.
- The guestroom component of a guest corridor occupies an area equal to the width of the guestroom, full height, and one half of the corridor width.
- Includes finishes and lighting upgrades, no electrical, HVAC or life safety upgrades, nor any reconfiguration.
- 6. Allowance only; varies with site.
- Assumes treadmills, elliptical, stationary bike, small free weights, small universal, towel display, dirty towel hamper, art, vinyl wallcovering, lighting, and flooring.
- Resurface pool bottom, resurface pool deck, new pool furniture; pool equipment, includes ADA lift.
- 9. Includes interior finishes, lighting, pool pak HVAC.
- Allowance only; varies geographically.
   Room mix assumption: 50% King, 50 %
   Double bedded
- 11. Costs listed in common additives section are for items not typically included in the renovation scopes for the major categories. These costs assume that a full renovation is also occurring at the time of construction.





Prototype Hotel: 90 guestrooms, 3 stories, 30 rooms/floor Other assumptions and allowances are listed in each section below.

# **Guestroom Softgoods Renovation**

Assume guestroom area of approximately 12' x 19' and 7' x 5' entry area with closet rack (303 SF). Ceilings 8' AFF, textured finish.

	R	ANGE		AVERAGE
Demolition	\$126.50	to	\$295.84	\$223.77
FF&E Installation	\$170.78	to	\$292.42	\$222.84
Artwork, Mirrors and Accessories (Installed Package)	\$121.65	to	\$173.92	\$135.04
Carpet and Pad	\$494.29	to	\$575.52	\$542.57
Carpet Base	\$97.81	to	\$128.80	\$114.52
Desk Lamp	\$59.51	to	\$76.33	\$68.09
Nightstand or Bracket Lamp (2)	\$131.48	to	\$168.08	\$150.17
Welcome Light (in Existing Location)	\$123.01	to	\$200.29	\$157.15
Desk Chair (including Fabric)	\$104.90	to	\$143.33	\$124.47
Paint Existing Knockdown-finish Walls	\$312.52	to	\$480.32	\$405.20
Paint Textured or Drywall Ceiling	\$120.98	to	\$166.35	\$141.00
Paint Entry Doors, Closet Doors, Frames, and Grilles	\$76.25	to	\$107.39	\$85.73
Window Treatments (Sheer, Blackout, Hardware, Installed)	\$321.45	to	\$468.15	\$396.87
Guestroom Softgoods Renovation Cost Per Key	\$2,261.12	to	\$3,276.74	\$2,767.42

# **Guestroom - Add for a Full Renovation**

	R	ANGE		AVERAGE
Casegoods Installation	\$207.00	to	\$332.06	\$278.01
Bedsets (Box Spring, Mattress, and Frame)	\$597.65	to	\$758.15	\$679.24
Headboard	\$227.56	to	\$325.42	\$277.69
Nightstands	\$167.09	to	\$196.04	\$181.52
Desk	\$280.08	to	\$361.92	\$321.86
Closet Rack	\$101.00	to	\$150.94	\$127.44
TV and Mount (HD LCD, including Programming Allowance)	\$606.86	to	\$694.62	\$656.87
Guestroom Full Renovation Additional Cost Per Key	\$2,187.24	to	\$2,819.15	\$2,522.61

# **Guest Bathroom Softgoods Renovation**

Assume guest bathroom area of 5' x 8'. Ceilings 8' AFF, textured finish.

	F	RANGE		AVERAGE
Demolition	\$89.34	to	\$172.50	\$114.00
Artwork (Installed)	\$44.05	to	\$72.11	\$58.19
Framed Mirror	\$30.00	to	\$40.25	\$33.44
Vanity Lighting	\$164.82	to	\$227.89	\$188.41
Paint Ceiling	\$20.00	to	\$30.40	\$26.19
Paint Walls	\$72.00	to	\$109.44	\$99.07
Shower Curtain and Hooks	\$33.64	to	\$36.92	\$35.29
Curved Shower Rod	\$54.00	to	\$71.69	\$63.72
Paint Door and Trim	\$76.25	to	\$87.54	\$81.76
Regrout Floor Tile	\$125.40	to	\$286.00	\$199.84
Guest Bathroom Softgoods Re	enovation Cost Per Key \$709.50	to	\$1,134.74	\$899.93

Prototype Hotel: 90 guestrooms, 3 stories, 30 rooms/floor Other assumptions and allowances are listed in each section below.

# **Guest Bathroom - Add for a Full Renovation**

	R.	ANGE		AVERAGE
Additional Demolition	\$313.63	to	\$621.50	\$397.15
Architectural Lighting	\$164.88	to	\$248.56	\$210.23
Replace Bathroom Door and Hardware	\$418.17	to	\$587.11	\$521.25
Electrical Upgrades (Add One GFI Outlet)	\$55.00	to	\$89.00	\$71.60
Shower Valve and Head, Tub Diverter, Tub Drain	\$297.00	to	\$358.43	\$335.80
Tub Surround (Solid Panel)	\$839.80	to	\$1,121.25	\$1,004.26
Lavatory	\$136.85	to	\$149.35	\$145.10
Faucet (and Connections)	\$218.50	to	\$325.00	\$252.49
Vanity Top	\$285.06	to	\$427.71	\$360.02
Vanity Base	\$215.68	to	\$304.66	\$258.97
Toilet Accessories	\$179.22	to	\$238.95	\$211.18
Tile Flooring	\$336.88	to	\$442.75	\$401.38
Toilet and Seat	\$358.43	to	\$418.17	\$379.94
Guest Bathroom Full Renovation Additional Cost Per Key	\$3,819.08	to	\$5,332.44	\$4,549.36

# Corridors

Per room with each unit 12' long by half of a 5'-wide corridor; 30 rooms per floor.

	R.	ANGE		AVERAGE
Demolition	\$37.63	to	\$78.33	\$51.99
Artwork (Installed)	\$2.47	to	\$3.88	\$3.11
Carpet and Pad	\$151.96	to	\$234.03	\$199.78
Carpet Base	\$20.62	to	\$27.01	\$24.06
Ceiling-mounted Lighting	\$4.30	to	\$5.66	\$4.97
Paint Ceiling	\$16.56	to	\$27.36	\$21.97
Signage Package (Room Numbers, Wayfinding, Complete)	\$57.50	to	\$74.87	\$66.03
Vinyl Wallcovering (LY 54")	\$119.93	to	\$186.16	\$146.33
Window Treatments (with Hardware and Installation)	\$3.57	to	\$5.19	\$4.41
Corridors Renovation Cost Per Key	\$414.55	to	\$642.49	\$522.66

# **Lobby Softgoods Renovation**

Assume a 180 SF area. Ceiling 8' AFF.

	R	ANGE		AVERAGE
Demolition	\$258.07	to	\$316.14	\$288.91
Artwork and Artifacts (Installed)	\$473.45	to	\$714.40	\$589.79
Carpet and Pad	\$680.85	to	\$800.35	\$747.39
Millwork (Refinish)	\$358.43	to	\$627.25	\$495.83
Paint Drywall Ceiling	\$82.80	to	\$136.80	\$113.32
Paint Doors and Trim	\$160.00	to	\$270.00	\$194.96
Vinyl Wallcovering (LY 54", 40% Openings)	\$347.62	to	\$550.26	\$428.15
Window Treatments (with Hardware and Installation)	\$477.41	to	\$703.69	\$594.21
Seating Groups	\$3,019.71	to	\$3,908.11	\$3,473.23
Lobby Softgoods Renovation Cost Subtotal	\$5,858.34	to	\$8,027.00	\$6,925.79
Lobby Softgoods Renovation Cost Per SF	\$32.55	to	\$44.59	\$38.48

Prototype Hotel: 90 guestrooms, 3 stories, 30 rooms/floor Other assumptions and allowances are listed in each section below.

Lobby - Add for a Full Renovation				
	RANGE			AVERAGE
Additional Demolition	\$860.23	to	\$1,083.89	\$965.18
Decorative Lighting	\$2,056.12	to	\$2,876.09	\$2,471.49
Electrical	\$1,109.52	to	\$1,562.85	\$1,348.92
Hard Surface Flooring	\$441.00	to	\$602.16	\$512.80
HVAC	\$430.12	to	\$541.95	\$482.59
Life Safety	\$534.60	to	\$630.00	\$571.87
Architectural Lighting	\$1,612.94	to	\$2,371.02	\$1,794.02
Front Desk (New Pods, in Existing Location)	\$10,800.00	to	\$14,248.50	\$12,438.70
Front Desk Equipment	\$3,584.30	to	\$4,265.32	\$3,887.77
Acoustical Ceiling Tile and Grid (New)	\$746.86	to	\$1,440.00	\$1,029.08
Drywall Partitions	\$3,353.40	to	\$3,888.00	\$3,639.98
Lobby Full Renovation Additional Cost Subtotal	\$25,529.08	to	\$33,509.78	\$29,142.40
Lobby Full Renovation Additional Cost Per SF	\$141.83	to	\$186.17	\$161.90

# Marketplace / Sundries Shop

Typically, hotels in this market segment do not have marketplaces.

# Public Restrooms Softgoods Renovation

Assume one, 80 SF unisex restroom. Ceiling 8' AFF.

	R.	RANGE			
Demolition	\$50.18	to	\$75.27	\$57.71	
Artwork and Artifacts (Installed)	\$114.08	to	\$188.79	\$150.78	
Framed Mirrors	\$30.00	to	\$40.25	\$33.44	
Paint Drywall Ceiling	\$40.00	to	\$60.80	\$52.83	
Paint Doors and Trim	\$80.00	to	\$135.00	\$99.02	
Decorative Vanity Lighting	\$179.88	to	\$345.95	\$255.98	
Public Restrooms Softgoods Renovation Cost Subtotal	\$494.14	to	\$846.06	\$649.75	
Public Restrooms Softgoods Renovation Cost Per SF	\$6.18	to	\$10.58	\$8.12	

# Public Restrooms - Add for a Full Renovation

RANGE		ANGE		AVERAGE
Additional Demolition	\$955.81	to	\$1,254.51	\$1,099.19
Toilet Accessories	\$268.82	to	\$431.08	\$362.85
Replace Doors	\$697.94	to	\$891.00	\$830.82
Toilets / Urinals	\$482.50	to	\$1,123.08	\$740.86
Architectural Lighting	\$802.88	to	\$1,003.60	\$871.13
Tile Flooring	\$980.00	to	\$1,199.67	\$1,112.82
Motion-sensing Flush Valves	\$652.58	to	\$833.00	\$734.92
Motion-sensing Faucets	\$675.00	to	\$891.00	\$776.71
Vanity Top, Sinks	\$448.04	to	\$572.42	\$520.11
Public Restrooms Full Renovation Additional Cost Subtotal	\$5,963.58	to	\$8,199.37	\$7,049.41
Public Restrooms Full Renovation Additional Cost Per SF	\$74.54	to	\$102.49	\$88.12

Prototype Hotel: 90 guestrooms, 3 stories, 30 rooms/floor Other assumptions and allowances are listed in each section below.

# **Restaurant Softgoods Renovation**

Assume a 12-seat breakfast bar area of approximately 20' x 20' (400 SF). Ceiling 8' AFF.

	R	ANGE		AVERAGE
Demolition	\$477.91	to	\$702.52	\$589.74
Artwork (Installed)	\$1,451.91	to	\$2,125.45	\$1,796.33
Carpet and Pad (80% of Floor Area)	\$1,320.10	to	\$1,552.61	\$1,449.71
Millwork Buffet, Host Station (Refinish)	\$477.91	to	\$903.24	\$696.79
Acoustical Tile Ceiling (New)	\$1,672.67	to	\$2,152.00	\$1,892.16
Paint Doors and Trim	\$66.70	to	\$87.54	\$80.85
Vinyl Wallcovering (LY 54", 40% Openings)	\$405.90	to	\$645.40	\$501.01
Window Treatments (with Hardware and Installation)	\$524.08	to	\$768.85	\$650.23
Dining Chairs (No Arms)	\$1,769.58	to	\$2,217.18	\$1,999.41
Restaurant Softgoods Renovation Cost Subtotal	\$8,166.76	to	\$11,154.82	\$9,656.23
Restaurant Softgoods Renovation Cost Per SF	\$20.42	to	\$27.89	\$24.14
Restaurant Softgoods Renovation Cost Per Seat	\$680.56	to	\$929.57	\$804.69

### Restaurant - Add for a Full Renovation

	RANGE			AVERAGE
Additional Demolition	\$477.91	to	\$702.52	\$589.74
Buffet Equipment	\$1,194.77	to	\$1,756.31	\$1,474.34
Architectural Lighting	\$1,505.41	to	\$2,509.01	\$2,027.28
Electrical	\$2,509.01	to	\$3,512.62	\$2,835.18
Tile Flooring (20% of Floor Area)	\$980.00	to	\$1,338.14	\$1,150.08
HVAC	\$1,003.60	to	\$2,007.21	\$1,520.46
Life Safety	\$1,505.41	to	\$2,509.01	\$2,027.28
Millwork Buffet, Host Station (New, in Existing Location)	\$3,220.00	to	\$4,105.50	\$3,673.10
Tables	\$407.39	to	\$515.68	\$462.58
Drywall Partitions	\$2,769.95	to	\$4,608.00	\$4,073.16
TV and Mount (55", including Programming Allowance)	\$831.40	to	\$944.78	\$889.56
Restaurant Full Renovation Additional Cost Subtotal	\$16,404.84	to	\$24,508.77	\$20,722.76
Restaurant Full Renovation Additional Cost Per SF	\$41.01	to	\$61.27	\$51.81
Restaurant Full Renovation Additional Cost Per Seat	\$1,367.07	to	\$2,042.40	\$1,726.90

# Bar / Lounge

Typically, hotels in this market segment do not have bar / lounge areas.

### Kitchen

Typically, hotels in this market segment do not have kitchens; a small pantry area is included in the breakfast bar costs above.

Prototype Hotel: 90 guestrooms, 3 stories, 30 rooms/floor Other assumptions and allowances are listed in each section below.

# **Function Spaces**

Typically, hotels in this market segment do not have function spaces.

# **Exercise Facility**

Typically, hotels in this market segment do not have exercise facilities.

# **Outdoor Amenities**

Typically, hotels in this market segment do not have outdoor amenities or pools.

# **Outdoor Parking**

Assume 100 parking spaces, 9' x 19', and 25'-wide aisles.

		RANGE			AVERAGE		
Clean and Seal Asphalt		\$5,872.50	to	\$15,958.43	\$9,254.54		
Stripe Spaces		\$1,500.00	to	\$4,000.00	\$2,915.46		
Pavement Resurfacing		\$30,172.50	to	\$85,050.00	\$64,117.89		
	Outdoor Parking Renovation Cost Subtotal	\$37,545.00	to	\$105,008.43	\$76,287.89		
	Outdoor Parking Renovation Cost Per Space	\$375.45	to	\$1,050.08	\$762.88		

# **Structured Parking**

Typically, hotels in this market segment do not have structured parking.

La	-	۱.	 -	:	_

		R	ANGE		AVERAGE
Landscaping Allowance		\$11,947.67	to	\$20,072.09	\$16,081.56
	Landscaping Renovation Cost Subtotal	\$11,947.67	to	\$20,072.09	\$16,081.56

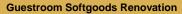
Prototype Hotel: 90 guestrooms, 3 stories, 30 rooms/floor Other assumptions and allowances are listed in each section below.

Common Additives				
	R		AVERAGE	
New Electronic Key System	\$230.00	to	\$332.06	\$284.91
Elevator Cab Finishes	\$7,168.60	to	\$10,036.04	\$8,578.43
Elevator Modernization				
Hydraulic, per Cab	\$50,425.74	to	\$67,517.48	\$59,653.88
PTAC Unit Direct Replacement, NIC Finishes	\$1,039.45	to	\$1,372.00	\$1,174.89
Laundry Equipment (Direct Equipment Replacement with Access)				
75# Washer	\$23,895.34	to	\$32,617.14	\$28,148.71
125# Dryer	\$35,843.01	to	\$45,162.19	\$40,215.86
Ironer / Folder	\$119,476.70	to	\$135,486.58	\$126,024.02
Guestroom ADA Modifications				
Bathtub Room	\$16,000.00	to	\$24,000.00	\$18,695.11
Roll-in Shower Room	\$17,857.07	to	\$28,000.00	\$22,369.31
Exterior Signage - Monument - New Graphics on Existing Sign	\$5,973.84	to	\$8,781.54	\$7,371.71
Exterior Signage - Highway - New Graphics on Existing Sign	\$23,895.34	to	\$32,617.14	\$28,148.71
Exterior Signage - New Exterior Brand Sign in Existing Location	\$23,895.34	to	\$28,853.62	\$26,141.50
Dumpster Enclosure (CMU Walls, Wood Gate, Bollards, Concrete Pad)	\$15,711.30	to	\$17,921.51	\$17,122.92
Power-operated, Bi-parting Entrance Doors (Inner and Outer at a Vestibule)	\$22,000.00	to	\$35,640.00	\$31,686.58
Replace Guestroom Entry Door and Hardware	\$676.00	to	\$1,035.00	\$852.46
Replace Guestroom Connecting Doors and Hardware	\$1,495.00	to	\$1,960.95	\$1,713.79
Replace Corridor Service Doors and Hardware	\$790.63	to	\$1,358.44	\$1,119.81









Assume guestroom area of approximately 25' x 16' and 8' x 6' kitchen area (548 SF). Ceilings 8' AFF, textured finish. (Studio)

	RANGE			AVERAGE
Demolition	\$474.38	to	\$707.60	\$581.40
FF&E Installation	\$257.08	to	\$380.15	\$307.33
Artwork, Mirrors and Accessories (Installed Package)	\$185.54	to	\$284.12	\$236.87
Full-height Framed Dressing Mirror	\$101.98	to	\$127.77	\$114.79
Bed Skirt or Box Spring Cover	\$69.66	to	\$76.47	\$73.09
Decorative Pillow	\$33.44	to	\$42.89	\$38.26
Carpet and Pad	\$773.95	to	\$902.82	\$850.44
Rigid Vinyl Base	\$422.63	to	\$580.94	\$512.82
Desk Lamp	\$68.38	to	\$87.58	\$78.20
Floor Lamp	\$102.80	to	\$137.43	\$120.39
End Table Lamp	\$90.90	to	\$117.21	\$104.36
Nightstand or Bracket Lamp (2)	\$159.07	to	\$208.19	\$183.95
Welcome Light (in Existing Location)	\$143.73	to	\$227.21	\$180.98
Desk Chair (including Fabric)	\$193.08	to	\$254.68	\$224.58
Lounge Chair (including Fabric)	\$150.79	to	\$191.59	\$171.59
Dining Chair (including Fabric)	\$547.42	to	\$694.01	\$622.45
Ottoman (including Fabric)	\$215.36	to	\$271.56	\$244.00
Sleeper Sofa (including Fabric)	\$689.27	to	\$862.31	\$775.34
Paint Existing Knockdown-finish Walls	\$387.69	to	\$595.84	\$502.65
Paint Textured or Drywall Ceiling	\$184.00	to	\$304.00	\$244.09
Paint Entry Doors, Closet Doors, Frames, and Grilles	\$240.00	to	\$405.00	\$292.44
Luxury Vinyl Kitchen Flooring	\$300.00	to	\$552.00	\$393.71
Window Treatments (Sheer, Blackout, Hardware, Installed)	\$670.49	to	\$993.11	\$837.44
Guestroom Softgoods Renovation Cost Per Key	\$6,461.64	to	\$9,004.49	\$7,691.16

Guestroom - Add for a Full Renovation				
	RANGE			AVERAG
Additional Demolition	\$90.00	to	\$150.00	\$125.8
Casegoods Installation	\$448.50	to	\$877.27	\$660.9
Bedsets (Box Spring, Mattress, and Frame)	\$647.59	to	\$833.97	\$742.4
Headboard	\$354.87	to	\$523.68	\$441.9
Nightstands	\$288.03	to	\$370.27	\$329.7
Dresser	\$993.00	to	\$1,278.91	\$1,139.2
Desk	\$421.18	to	\$542.17	\$483.0
Side Table	\$432.85	to	\$555.07	\$495.5
Coffee Table	\$240.82	to	\$303.07	\$272.5
Dining Table	\$280.08	to	\$361.92	\$321.8
Closet Rack	\$101.00	to	\$186.66	\$134.
Drapery Valance - Painted Wood	\$388.13	to	\$451.14	\$420.5
Kitchen Cabinetry	\$2,875.00	to	\$4,500.00	\$3,840.0
Kitchen Appliances	\$1,715.06	to	\$2,344.50	\$2,066.0
TV and Mount (HD LCD, including Programming Allowance)	\$1,454.85	to	\$1,675.20	\$1,555.2
Guestroom Full Renovation Additional Cost Per Key	\$10,730.95	to	\$14,953.83	\$13,029.

# **Guest Bathroom Softgoods Renovation**

Assume guest bathroom area of 12' x 8'. Ceilings 8' AFF, textured finish.

RANGE		ANGE		AVERAGE	
Demolition		\$96.00	to	\$200.00	\$141.00
Artwork (Installed)		\$50.17	to	\$71.56	\$61.42
Lighted Mirror		\$125.00	to	\$200.00	\$157.00
Night Light		\$48.30	to	\$95.00	\$74.29
Paint Ceiling		\$48.00	to	\$72.96	\$62.87
Vinyl Wallcovering (LY 54")		\$236.06	to	\$376.51	\$291.81
Shower Curtain and Hooks		\$33.56	to	\$37.00	\$35.29
Curved Shower Rod		\$54.00	to	\$78.20	\$67.42
Paint Door and Trim		\$80.00	to	\$135.00	\$97.48
Regrout Floor Tile		\$49.88	to	\$113.75	\$79.48
Regrout Wall Tile		\$142.50	to	\$325.00	\$227.09
Guest B	athroom Softgoods Renovation Cost Per Key	\$963.46	to	\$1,704.98	\$1,295.15

### Guest Bathroom - Add for a Full Renovation

	RANGE			AVERAGE
Additional Demolition	\$439.08	to	\$630.00	\$524.41
Architectural Lighting	\$164.88	to	\$248.56	\$211.92
Replace Bathroom Door and Hardware	\$516.12	to	\$594.00	\$563.09
Electrical Upgrades (Add One GFI Outlet)	\$55.00	to	\$89.00	\$71.60
Tub-to-Shower Conversion (New Pan, Solid Panel Surround, Valve, Shower Head)	\$2,875.00	to	\$3,450.00	\$3,205.63
Shower Valve and Head, Tub Diverter, Tub Drain	\$297.00	to	\$470.44	\$396.73
Tub Surround (Solid Panel)	\$839.80	to	\$1,121.25	\$1,004.26
Lavatory	\$179.22	to	\$209.08	\$190.90
Faucet (and Connections)	\$225.00	to	\$325.00	\$266.63
Vanity Top	\$330.68	to	\$494.70	\$416.65
Vanity Base	\$249.14	to	\$382.25	\$317.94
Toilet Accessories	\$276.50	to	\$350.00	\$319.30
Tile Flooring	\$931.00	to	\$1,452.84	\$1,155.23
Toilet and Seat	\$448.04	to	\$502.55	\$470.05
Guest Bathroom Full Renovation Additional Cost Per Key	\$7,826.44	to	\$10,319.66	\$9,114.34

# Corridors

Per room with each unit 25' long by half of a 5'-wide corridor; 38 rooms per floor.

		R	ANGE		AVERAGE	
Demolition		\$47.67	to	\$99.22	\$65.86	
Artwork (Installed)		\$3.19	to	\$4.97	\$4.04	
Carpet and Pad		\$163.20	to	\$241.60	\$208.30	
Rigid Vinyl Base		\$82.89	to	\$109.20	\$95.26	
Millwork Base		\$0.00	to	\$0.00	\$0.00	
Ceiling-mounted Lighting		\$37.26	to	\$48.92	\$43.03	
Sconces		\$91.32	to	\$121.16	\$106.00	
Vending Area Floor Tile		\$8.06	to	\$12.58	\$10.00	
Ice Machine		\$202.38	to	\$223.31	\$212.82	
Paint Ceiling		\$16.56	to	\$27.36	\$21.97	
Signage Package (Room Numbers, Wayfinding, Complete)		\$97.75	to	\$120.75	\$109.25	
Vinyl Wallcovering (LY 54")		\$133.52	to	\$207.24	\$162.90	
Window Treatments (with Hardware and Installation)		\$10.02	to	\$14.75	\$12.47	
Corridors	s Renovation Cost Per Key	\$893.83	to	\$1,231.06	\$1,051.89	



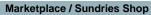


# **Lobby Softgoods Renovation**

Assume a 1,400 SF area. Ceiling 10' AFF.

	RANGE			AVERAGE		
Demolition	\$2,007.21	to	\$2,458.83	\$2,247.06		
Artwork and Artifacts (Installed)	\$674.68	to	\$1,006.19	\$844.41		
Carpet and Pad	\$5,626.17	to	\$6,652.45	\$6,184.25		
Millwork (Refinish)	\$537.65	to	\$815.43	\$676.84		
Paint Drywall Ceiling	\$644.00	to	\$1,064.00	\$881.35		
Paint Doors and Trim	\$160.00	to	\$270.00	\$194.96		
Vinyl Wallcovering (LY 54", 40% Openings)	\$1,210.82	to	\$1,797.71	\$1,446.48		
Window Treatments (with Hardware and Installation)	\$534.69	to	\$767.69	\$654.44		
Seating Groups	\$6,070.38	to	\$7,756.56	\$6,933.98		
Lobby Softgoods Renovation Cost Subtotal	\$17,465.60	to	\$22,588.85	\$20,063.76		
Lobby Softgoods Renovation Cost Per SF	\$12.48	to	\$16.13	\$14.33		

Lobby - Add for a Full Renovation				
	RANGE			AVERAGE
Additional Demolition	\$8,363.37	to	\$10,186.58	\$9,196.36
Decorative Lighting	\$3,044.98	to	\$4,337.48	\$3,699.07
Electrical	\$11,044.60	to	\$14,570.50	\$12,937.32
Hard Surface Flooring	\$5,145.00	to	\$8,400.00	\$6,622.01
HVAC	\$5,018.02	to	\$7,025.23	\$6,004.90
Life Safety	\$7,108.86	to	\$9,220.61	\$8,116.65
Architectural Lighting	\$10,908.74	to	\$13,172.31	\$12,572.41
Front Desk (New Pods, in Existing Location)	\$16,100.00	to	\$21,010.50	\$18,733.50
Front Desk Equipment	\$4,181.68	to	\$5,143.47	\$4,624.94
Acoustical Ceiling Tile and Grid (New)	\$3,766.00	to	\$5,600.00	\$4,986.95
Articulated Drywall Ceiling (New)	\$8,104.04	to	\$11,740.75	\$9,503.95
Sound System	\$1,792.15	to	\$2,258.11	\$2,010.79
Drywall Partitions	\$9,315.00	to	\$10,800.00	\$10,111.05
Business Center (Millwork / Finishes / Seating)	\$8,707.77	to	\$13,178.19	\$10,923.97
Lobby Full Renovation Additional Cost Subtotal	\$102,600.22	to	\$136,643.73	\$120,043.86
Lobby Full Renovation Additional Cost Per SF	\$73.29	to	\$97.60	\$85.75



Assume an 85 SF space with display millwork, refrigeration, and coffee offering.

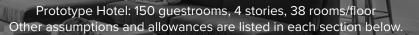
RANGE		ANGE		AVERAGE
Demolition	\$772.71	to	\$1,154.67	\$981.75
Drywall Partitions	\$2,070.00	to	\$2,400.00	\$2,246.90
Acoustical Tile Ceiling (New)	\$242.10	to	\$360.00	\$320.59
Articulated Drywall Ceiling (New)	\$463.09	to	\$670.90	\$543.08
Millwork - Base Cabinets and Hard Surface Top	\$784.88	to	\$1,352.40	\$1,079.51
Millwork - Display Millwork and Hard Surface Top - 8' Tall	\$6,650.00	to	\$10,500.00	\$9,060.80
Millwork - Island Cabinets and Hard Surface Top	\$828.00	to	\$1,394.66	\$1,120.73
Hard Surface Flooring and Base	\$1,041.25	to	\$1,700.00	\$1,368.12
Paint	\$115.00	to	\$190.00	\$157.38
Architectural Lighting	\$1,026.38	to	\$1,462.58	\$1,274.90
Electrical	\$1,490.69	to	\$1,950.11	\$1,735.06
Plumbing	\$879.75	to	\$1,216.25	\$1,066.31
Life Safety	\$431.61	to	\$559.82	\$492.80
Nesting Tables	\$396.62	to	\$515.15	\$455.89
Refrigerator / Freezer	\$2,000.00	to	\$3,000.00	\$2,466.67
Refrigerated Merchandiser	\$10,000.00	to	\$15,000.00	\$12,666.67
Espresso Machine / Coffee	\$12,000.00	to	\$17,000.00	\$14,500.00
Signage	\$228.86	to	\$297.25	\$263.06
Marketplace / Sundries Renovation Cost Subtotal	\$41,420.93	to	\$60,723.81	\$51,800.22
Marketplace / Sundries Renovation Cost Per SF	\$487.31	to	\$714.40	\$609.41


# Public Restrooms Softgoods Renovation

Assume two, 12' x 20' (480 SF total) restrooms. Each with 2 lavs, 3 fixtures. Ceiling 10' AFF.

	RANGE			AVERAGE	
Demolition	\$301.08	to	\$451.62	\$346.24	
Artwork and Artifacts (Installed)	\$301.07	to	\$483.17	\$391.47	
Framed Mirrors	\$396.42	to	\$515.50	\$450.02	
Paint Drywall Ceiling	\$240.00	to	\$364.80	\$316.98	
Paint Doors and Trim	\$160.00	to	\$270.00	\$198.04	
Vinyl Wallcovering (LY 54")	\$1,509.22	to	\$2,255.54	\$1,808.55	
Decorative Vanity Lighting	\$986.87	to	\$1,724.54	\$1,328.45	
Public Restrooms Softgoods Renovation Cost Subtotal	\$3,894.66	to	\$6,065.17	\$4,839.75	
Public Restrooms Softgoods Renovation Cost Per SF	\$8.11	to	\$12.64	\$10.08	







	R.	ANGE		AVERAGE
Additional Demolition	\$4,587.91	to	\$6,021.63	\$5,276.09
Toilet Partitions	\$3,220.00	to	\$4,200.00	\$3,746.84
Toilet Accessories	\$1,075.29	to	\$1,345.50	\$1,219.43
Replace Doors	\$1,395.87	to	\$1,782.00	\$1,661.65
Toilets / Urinals	\$2,895.00	to	\$8,445.60	\$4,786.61
Architectural Lighting	\$4,817.30	to	\$6,021.63	\$5,226.77
Tile Flooring	\$5,880.00	to	\$9,175.81	\$7,296.16
Tile Walls	\$4,410.00	to	\$7,601.04	\$5,937.66
Motion-sensing Flush Valves	\$3,915.51	to	\$4,998.00	\$4,409.50
Motion-sensing Faucets	\$2,700.00	to	\$3,564.00	\$3,106.85
Vanity Top, Sinks	\$2,628.49	to	\$3,261.71	\$2,992.15
Public Restrooms Full Renovation Additional Cost Subtotal	\$37,525.36	to	\$56,416.92	\$45,659.70
Public Restrooms Full Renovation Additional Cost Per SF	\$78.18	to	\$117.54	\$95.12

# **Restaurant Softgoods Renovation**

Assume a 76-seat restaurant area of approximately 35' x 40' (1,400 SF). Ceiling 10' AFF.

	R	RANGE		
Demolition	\$1,672.67	to	\$2,458.83	\$2,064.08
Artwork (Installed)	\$3,513.51	to	\$5,116.41	\$4,349.39
Carpet and Pad (80% of Floor Area)	\$5,096.31	to	\$5,958.38	\$5,573.79
Millwork Buffet, Host Station (Refinish)	\$1,493.46	to	\$2,822.64	\$2,177.46
Millwork Running Trim (Refinish - Hardwood Crown, Chair, and Base)	\$158.40	to	\$250.28	\$198.33
Reupholster Banquettes	\$3,978.38	to	\$5,897.49	\$4,968.18
Acoustical Tile Ceiling (New)	\$6,970.66	to	\$10,838.52	\$8,799.59
Paint Doors and Trim	\$133.40	to	\$175.09	\$161.70
Vinyl Wallcovering (LY 54", 40% Openings)	\$1,190.19	to	\$1,774.79	\$1,424.82
Window Treatments (with Hardware and Installation)	\$1,224.28	to	\$1,779.75	\$1,510.22
Dining Chairs (No Arms)	\$17,415.73	to	\$22,858.15	\$20,197.41
Restaurant Softgoods Renovation Cost Subtotal	\$42,846.99	to	\$59,930.32	\$51,424.98
Restaurant Softgoods Renovation Cost Per SF	\$30.60	to	\$42.81	\$36.73
Restaurant Softgoods Renovation Cost Per Seat	\$563.78	to	\$788.56	\$676.64

# **EXTENDED STAY**

Prototype Hotel: 150 guestrooms, 4 stories, 38 rooms/floor Other assumptions and allowances are listed in each section below.

# Restaurant - Add for a Full Renovation

	R.	ANGE		AVERAGE
Additional Demolition	\$5,018.02	to	\$7,025.23	\$6,004.90
Banquettes	\$2,390.21	to	\$3,957.32	\$3,205.64
Buffet Equipment	\$9,775.00	to	\$18,112.50	\$14,202.50
Decorative Lighting	\$5,832.67	to	\$8,485.81	\$7,195.94
Architectural Lighting	\$9,617.87	to	\$16,245.84	\$12,833.59
Electrical	\$14,050.46	to	\$17,563.08	\$15,244.75
Tile Flooring (20% of Floor Area)	\$3,430.00	to	\$5,354.86	\$4,365.64
HVAC	\$3,512.62	to	\$7,025.23	\$5,321.61
Life Safety	\$7,108.86	to	\$9,220.61	\$8,116.65
Millwork Buffet, Host Station (New, in Existing Location)	\$15,681.32	to	\$19,601.65	\$17,235.93
Sound System	\$1,792.15	to	\$2,258.11	\$2,010.79
Tables	\$7,962.05	to	\$10,332.68	\$9,175.56
Drywall Partitions	\$6,492.07	to	\$10,800.00	\$9,546.47
TV and Mount (55", including Programming Allowance)	\$1,796.48	to	\$2,062.16	\$1,932.84
Restaurant Full Renovation Additional Cost Subtotal	\$94,459.78	to	\$138,045.08	\$116,392.82
Restaurant Full Renovation Additional Cost Per SF	\$67.47	to	\$98.60	\$83.14
Restaurant Full Renovation Additional Cost Per Seat	\$1,242.89	to	\$1,816.38	\$1,531.48

# Bar / Lounge

Typically, hotels in this market segment do not have bar / lounge areas.

# Kitchen

Assume a kitchen area of approximately 80 SF.

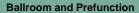
	R.	ANGE		AVERAGE
Selective Demolition	\$805.00	to	\$990.15	\$904.59
Vinyl-coated Tile Ceiling (2' x 4' Tiles and New Grid)	\$361.60	to	\$676.80	\$518.02
Fluorescent Lighting (2' x 4')	\$301.08	to	\$501.80	\$364.31
Paint Door Frames and Trim	\$160.00	to	\$270.00	\$198.04
Paint Walls	\$28.80	to	\$43.78	\$37.72
Quarry Tile Flooring	\$1,150.00	to	\$1,243.38	\$1,202.47
Replace Doors	\$1,553.20	to	\$3,507.50	\$2,695.74
Kydex-paneled Walls	\$158.40	to	\$354.24	\$266.11
Kitchen Renovation Cost Subtotal	\$4,518.08	to	\$7,587.65	\$6,187.00
Kitchen Renovation Cost Per SF	\$56.48	to	\$94.85	\$77.34

# Kitchen Equipment

		R	ANGE		AVERAGE
Select Kitchen Equipment		\$2,628.49	to	\$3,466.45	\$3,031.59
	Kitchen Equipment Cost Subtotal	\$2,628.49	to	\$3,466.45	\$3,031.59
	Kitchen Equipment Cost Per SF	\$32.86	to	\$43.33	\$37.89

# EXTENDED STAY

Prototype Hotel: 150 guestrooms, 4 stories, 38 rooms/floor Other assumptions and allowances are listed in each section below.



Typically, hotels in this market segment do not have ballrooms.

# **Meeting Rooms Softgoods Renovation**

Assume a meeting room area of approximately 24' x 23' (552 SF). Ceiling 12' AFF.

	RANGE			AVERAGE
Demolition	\$659.51	to	\$969.48	\$813.84
Carpet and Pad	\$2,137.81	to	\$2,526.97	\$2,355.26
Paint Articulated Drywall Ceiling	\$276.00	to	\$441.60	\$387.63
Paint Doors and Trim	\$300.00	to	\$361.30	\$322.66
Millwork Running Trim (Refinish - Stained Hardwood Crown, Chair, and Base)	\$310.20	to	\$490.13	\$388.40
Protect / Remove / Reinstall All Light Fixtures	\$460.00	to	\$724.50	\$599.15
Vinyl Wallcovering (LY 54")	\$1,477.78	to	\$2,208.55	\$1,770.87
Window Treatments (with Hardware and Installation)	\$2,592.84	to	\$3,784.88	\$3,206.96
Meeting Rooms Softgoods Renovation Cost Subtotal	\$8,214.14	to	\$11,507.41	\$9,844.77
Meeting Rooms Softgoods Renovation Cost Per SF	\$14.88	to	\$20.85	\$17.83

Meeting Rooms - Add for a Full Renovation				
	RANGE			AVERAGE
Additional Demolition	\$3,297.56	to	\$4,016.42	\$3,625.99
Banquet Chairs	\$7,253.28	to	\$9,922.99	\$8,625.62
Artwork, Accessories, and Mirrors (Installed)	\$1,177.14	to	\$1,720.63	\$1,454.52
Acoustical Tile Ceiling (New)	\$2,926.43	to	\$3,794.87	\$3,144.33
Decorative Lighting	\$1,113.94	to	\$1,695.98	\$1,421.26
Electrical	\$5,539.90	to	\$6,924.87	\$6,010.79
HVAC	\$1,384.97	to	\$2,769.95	\$2,098.24
Life Safety	\$2,802.92	to	\$3,635.56	\$3,200.28
Architectural Lighting	\$4,154.92	to	\$5,539.90	\$4,895.88
Millwork Running Trim (Stained Hardwood Crown, Chair, and Base)	\$1,684.62	to	\$3,032.32	\$2,352.54
Millwork Serving Stations	\$3,220.00	to	\$5,519.82	\$4,808.96
Meeting Rooms Full Renovation Additional Cost Subtotal	\$34,555.68	to	\$48,573.31	\$41,638.40
Meeting Rooms Full Renovation Additional Cost Per SF	\$62.60	to	\$88.00	\$75.43

# **Board Room**

Typically, hotels in this market segment do not have board rooms.

# **Exercise Facility Softgoods Renovation**

Assume a two-bay facility of approximately 26' x 28' (728 SF). Ceiling 10' AFF.

	R/	ANGE		AVERAGE
Demolition	\$869.79	to	\$1,278.59	\$1,073.32
Artwork (Installed)	\$239.30	to	\$357.35	\$297.42
Clock	\$43.01	to	\$65.92	\$55.04
Hamper	\$102.80	to	\$137.43	\$120.39
Towel Caddy	\$337.37	to	\$429.49	\$384.34
Sport Flooring	\$7,534.80	to	\$12,993.41	\$10,803.24
Mirrors	\$1,987.20	to	\$3,168.00	\$2,663.90
Paint Doors and Trim	\$320.00	to	\$540.00	\$381.06
Remove and Reinstall Exercise Equipment	\$597.38	to	\$1,881.76	\$1,272.43
Paint Walls	\$648.00	to	\$984.96	\$848.69
Window Treatments (with Hardware and Installation)	\$367.07	to	\$531.83	\$452.05
Exercise Facility Softgoods Renovation Cost Subtotal	\$13,046.72	to	\$22,368.74	\$18,351.87
Exercise Facility Softgoods Renovation Cost Per SF	\$17.92	to	\$30.73	\$25.21

	R	ANGE		AVERAGE
Additional Demolition	\$4,348.95	to	\$5,297.02	\$4,782.11
Acoustical Tile Ceiling (New)	\$3,916.64	to	\$6,916.00	\$5,647.06
Exercise Equipment (Installed)	\$48,395.08	to	\$62,071.13	\$55,372.61
Electrical	\$7,306.24	to	\$9,132.80	\$7,927.27
HVAC	\$1,826.56	to	\$3,653.12	\$2,767.24
Life Safety	\$3,696.61	to	\$4,794.72	\$4,220.66
Architectural Lighting	\$5,479.68	to	\$7,306.24	\$6,456.89
TVs and Mounts (42", including Programming Allowance)	\$941.74	to	\$1,075.74	\$1,010.66
Water Fountain	\$955.81	to	\$1,354.87	\$1,152.71
Sound System	\$896.08	to	\$1,129.05	\$1,005.40
Exercise Facility Full Renovation Additional Cost Subtotal	\$77,763.38	to	\$102,730.69	\$90,342.60
Exercise Facility Full Renovation Additional Cost Per SF	\$106.82	to	\$141.11	\$124.10





Assume a 15' x 30' (450 SF) pool and a 12'-wide deck, approximately 1,656 SF surface.

		RANGE			AVERAGE	
ADA Lift		\$4,025.00	to	\$8,452.50	\$6,175.50	
Pool Furniture		\$8,248.00	to	\$12,031.78	\$10,197.26	
Pool Equipment		\$5,973.84	to	\$13,799.56	\$10,047.99	
Resurface Pool Bottom		\$5,175.00	to	\$8,550.00	\$6,259.50	
Resurface Pool Deck (Kool Deck)		\$10,764.00	to	\$15,732.00	\$13,319.99	
Signage (Life Safety, Pool Rules)		\$1,150.00	to	\$3,018.75	\$2,156.25	
	Outdoor Pool Renovation Cost Subtotal	\$35,335.84	to	\$61,584.59	\$48,156.49	
	Outdoor Pool Renovation Cost Per SF	\$16.78	to	\$29.24	\$22.87	

### Indoor Pool

Assume a 15' x 30' (450 SF) pool and a 12'-wide deck, approximately 1,656 SF surface.

	R	ANGE		AVERAGE
ADA Lift	\$4,025.00	to	\$8,452.50	\$6,175.50
Architectural Lighting	\$18,783.71	to	\$24,150.48	\$21,681.77
Acoustical Tile Ceiling with Aluminum Grid (New)	\$7,671.88	to	\$13,547.00	\$11,061.41
Paint Doors and Trim	\$300.00	to	\$361.30	\$320.26
Pool Deck Tile	\$15,159.20	to	\$19,590.36	\$17,089.19
Pool Equipment	\$5,973.84	to	\$13,799.56	\$10,047.99
Pool Furniture	\$4,779.35	to	\$6,970.17	\$5,907.82
Pool Pak HVAC	\$54,116.70	to	\$65,432.01	\$59,495.57
Replace Doors (Storefront)	\$1,728.00	to	\$2,634.46	\$2,118.57
Resurface Pool Bottom	\$5,175.00	to	\$8,550.00	\$6,259.50
Paint Walls (Assume Two Walls are Storefront, Two are Drywall)	\$770.00	to	\$1,170.40	\$1,008.47
Signage (Life Safety, Pool Rules)	\$1,150.00	to	\$3,018.75	\$2,156.25
Indoor Pool Renovation Cost Subtotal	\$119,632.68	to	\$167,676.99	\$143,322.30
Indoor Pool Renovation Cost Per SF	\$56.81	to	\$79.62	\$68.05

Outdoor Amenities					
		RANGE			AVERAGE
Stamped Concrete at Arrivals		\$8,593.75	to	\$15,625.00	\$11,327.42
Outdoor Furniture		\$9,012.35	to	\$13,147.11	\$11,142.43
Fire Pit		\$9,775.00	to	\$12,500.00	\$10,950.57
Permanent Grill		\$5,973.84	to	\$10,036.04	\$8,040.78
Outdoor Lighting		\$7,765.99	to	\$11,917.80	\$9,850.85
Patio Landscaping		\$5,376.45	to	\$9,408.79	\$7,437.42
0	Outdoor Amenities Renovation Cost Subtotal	\$46,497.37	to	\$72,634.75	\$58,749.48

# **Outdoor Parking**

Assume 175 spaces, 9' x 18', and 25'-wide aisles.

		RANGE			AVERAGE	
Clean and Seal Asphalt		\$10,276.88	to	\$27,927.26	\$16,195.44	
Stripe Spaces		\$2,625.00	to	\$7,000.00	\$5,102.05	
Pavement Resurfacing		\$52,801.88	to	\$148,837.50	\$112,206.31	
	Outdoor Parking Renovation Cost Subtotal	\$65,703.75	to	\$183,764.76	\$133,503.80	
	Outdoor Parking Renovation Cost Per Space	\$375.45	to	\$1,050.08	\$762.88	

# **Structured Parking**

Typically, hotels in this market segment do not have structured parking.

Landscaping					
		R		AVERAGE	
Landscaping Allowance		\$23,895.34	to	\$32,617.14	\$28,148.71
	Landscaping Renovation Cost Subtotal	\$23,895.34	to	\$32,617.14	\$28,148.71

Common Additives				
	R	ANGE		AVERAGE
New RFID Key System	\$345.00	to	\$483.00	\$424.35
Elevator Cab Finishes	\$10,155.52	to	\$15,430.42	\$12,799.54
Elevator Modernization				
Hydraulic, per Cab	\$67,234.32	to	\$90,023.30	\$79,538.51
PTAC Unit Direct Replacement, NIC Finishes	\$1,070.00	to	\$1,372.00	\$1,217.90
Laundry Equipment (Direct Equipment Replacement with Access)				
75# Washer	\$23,895.34	to	\$32,617.14	\$28,148.71
125# Dryer	\$35,843.01	to	\$45,162.19	\$40,215.86
Ironer / Folder	\$119,476.70	to	\$135,486.58	\$126,024.02
Porte Cochere - Re-image: Demolish and Replace	\$11,947.67	to	\$50,180.21	\$32,139.23
Guestroom ADA Modifications				
Bathtub Room	\$16,000.00	to	\$24,000.00	\$18,695.11
Roll-in Shower Room	\$17,857.07	to	\$28,000.00	\$21,483.81
Exterior Signage - Monument - New Graphics on Existing Sign	\$11,947.67	to	\$17,563.08	\$14,743.42
Exterior Signage - Highway - New Graphics on Existing Sign	\$29,869.18	to	\$38,889.67	\$34,182.28
Exterior Signage - New Exterior Brand Sign in Existing Location	\$35,843.01	to	\$45,162.19	\$40,215.86
Dumpster Enclosure (CMU Walls, Wood Gate, Bollards, Concrete Pad)	\$15,711.30	to	\$17,921.51	\$17,122.92
Power-operated, Bi-parting Entrance Doors (Inner and Outer at a Vestibule)	\$22,000.00	to	\$35,640.00	\$31,686.58
Fireplace - Natural Gas with Stone Hearth and Surrounding Wall (Public Area)	\$12,075.00	to	\$25,000.00	\$17,451.95
Replace Guestroom Entry Door and Hardware	\$676.00	to	\$1,035.00	\$852.46
Replace Guestroom Connecting Doors and Hardware	\$1,495.00	to	\$2,222.00	\$1,767.19
Replace Corridor Service Doors and Hardware	\$790.63	to	\$1,358.44	\$1,119.81
Replace Guestroom Closet Door with Pair of Swing Doors and Hardware	\$460.00	to	\$891.00	\$723.46
Replace Guestroom Bath Door with Barn Door and Hardware	\$1,035.00	to	\$1,280.00	\$1,166.37
Incremental Add for LVT in Guestroom Instead of Carpet	\$1,597.18	to	\$3,776.85	\$2,430.47





# MIDSCALE

Prototype Hotel: 135 guestrooms, 5 stories, 27 rooms/floor Other assumptions and allowances are listed in each section below.

# **Guestroom Softgoods Renovation**

Assume guestroom area of approximately 13' x 21'-6" and 6' x 7' entry / closet area (370 SF). Ceilings 8' AFF, painted drywall.

RANGE		ANGE		<b>AVERAGE</b>
Demolition	\$316.25	to	\$471.73	\$387.60
FF&E Installation	\$190.61	to	\$292.42	\$231.41
Artwork, Mirrors and Accessories (Installed Package)	\$174.93	to	\$280.91	\$228.72
Full-height Framed Dressing Mirror	\$112.32	to	\$142.99	\$127.09
Bed Skirt or Box Spring Cover	\$131.13	to	\$144.24	\$137.68
Decorative Pillow	\$37.44	to	\$48.66	\$43.05
Carpet and Pad	\$659.21	to	\$767.47	\$723.42
Rigid Vinyl Base	\$353.63	to	\$486.10	\$429.10
Desk Lamp	\$79.09	to	\$102.80	\$90.93
Floor Lamp	\$157.01	to	\$196.27	\$176.46
End Table Lamp	\$102.80	to	\$140.04	\$121.26
Nightstand or Bracket Lamp (2)	\$195.74	to	\$232.34	\$214.30
Welcome Light (in Existing Location)	\$146.39	to	\$231.93	\$184.52
Desk Chair (including Fabric)	\$288.56	to	\$377.68	\$333.12
Lounge Chair (including Fabric)	\$185.89	to	\$241.65	\$213.77
Ottoman (including Fabric)	\$109.80	to	\$140.04	\$124.83
Sleeper Sofa (including Fabric - Assumes King Rooms Only)	\$408.84	to	\$509.90	\$459.37
Paint Textured or Drywall Ceiling	\$147.89	to	\$244.34	\$196.19
Paint Entry Doors, Closet Doors, Frames, and Grilles	\$160.00	to	\$270.00	\$194.96
Vinyl Wallcovering (LY 54")	\$761.90	to	\$1,063.07	\$885.78
Window Treatments (Sheer, Blackout, Hardware, Installed)	\$488.01	to	\$737.33	\$612.85
Guestroom Softgoods Renovation Cost Per Key	\$5,207.44	to	\$7,121.91	\$6,116.41

Guestroom - Add	for a Ful	I Renovation

		ANGE		AVERAGE
Casegoods Installation	\$299.00	to	\$395.50	\$354.93
Bedsets (Box Spring, Mattress, and Frame)	\$647.59	to	\$845.76	\$746.42
Headboard	\$529.92	to	\$795.68	\$662.53
Nightstands	\$405.79	to	\$520.37	\$463.61
Dresser	\$521.96	to	\$672.61	\$597.29
Desk	\$473.16	to	\$622.75	\$547.78
Coffee Table	\$204.22	to	\$268.94	\$236.58
Closet Rack	\$101.00	to	\$186.66	\$134.58
Refrigerator Cabinet / Welcome Center	\$530.45	to	\$684.28	\$607.19
Mini Refrigerator	\$254.62	to	\$275.83	\$265.23
Drapery Valance - Painted Wood	\$201.83	to	\$234.59	\$218.68
TV and Mount (HD LCD, including Programming Allowance)	\$727.42	to	\$839.38	\$778.22
Guestroom Full Renovation Additional Cost Per Key	\$4,896.96	to	\$6,342.35	\$5,613.03

# **MIDSCALE**

Prototype Hotel: 135 guestrooms, 5 stories, 27 rooms/floor Other assumptions and allowances are listed in each section below.

# **Guest Bathroom Softgoods Renovation**

Assume guest bathroom area of 6' x 8'. Ceilings 8' AFF, painted drywall.

	RANGE			AVERAGE
Demolition	\$96.00	to	\$200.00	\$141.00
Artwork (Installed)	\$69.78	to	\$102.48	\$86.44
Lighted Mirror	\$435.84	to	\$603.14	\$514.17
Night Light	\$48.30	to	\$95.00	\$74.29
Paint Ceiling	\$24.00	to	\$36.48	\$31.43
Vinyl Wallcovering (LY 54")	\$167.31	to	\$255.81	\$202.67
Shower Curtain and Hooks	\$37.74	to	\$41.73	\$39.74
Curved Shower Rod	\$54.00	to	\$77.84	\$68.70
Paint Door and Trim	\$80.00	to	\$135.00	\$97.48
Regrout Floor Tile	\$148.20	to	\$338.00	\$236.17
Regrout Wall Tile	\$142.50	to	\$325.00	\$227.09
Guest Bathroom Softgoods Renovation Cost Per Key	\$1,303.68	to	\$2,210.47	\$1,719.17

# **Guest Bathroom - Add for a Full Renovation**

	RANGE			AVERAGE
Additional Demolition	\$439.08	to	\$630.00	\$524.41
Architectural Lighting	\$164.88	to	\$248.56	\$211.92
Replace Bathroom Door and Hardware	\$516.12	to	\$594.00	\$563.09
Electrical Upgrades (Add One GFI Outlet)	\$55.00	to	\$89.00	\$71.60
Tub-to-Shower Conversion (New Pan, Solid Panel Surround, Valve, Shower Head)	\$2,875.00	to	\$3,450.00	\$3,205.63
Shower Valve and Head, Tub Diverter, Tub Drain	\$297.00	to	\$466.70	\$395.27
Tub Surround (Solid Panel)	\$839.80	to	\$1,375.00	\$1,150.61
Lavatory	\$179.22	to	\$209.08	\$190.90
Faucet (and Connections)	\$225.00	to	\$325.00	\$266.63
Vanity Top	\$330.68	to	\$506.47	\$420.57
Vanity Base	\$249.14	to	\$388.70	\$320.10
Toilet Accessories	\$276.50	to	\$350.00	\$319.30
Tile Flooring	\$404.25	to	\$630.84	\$501.61
Toilet and Seat	\$448.04	to	\$502.55	\$470.05
Guest Bathroom Full Renovation Additional Cost Per Key	\$7,299.69	to	\$9,765.90	\$8,611.70

# Corridors

Per room with each unit 13' long and half of a 6'-wide corridor; 27 rooms per floor.

	R.	ANGE		AVERAGE
Demolition	\$37.63	to	\$78.33	\$51.99
Artwork (Installed)	\$9.37	to	\$14.67	\$11.94
Carpet and Pad	\$189.39	to	\$268.54	\$233.14
Rigid Vinyl Base	\$76.97	to	\$101.40	\$88.46
Ceiling-mounted Lighting	\$36.71	to	\$48.54	\$42.51
Sconces	\$84.42	to	\$114.70	\$99.19
Vending Area Floor Tile	\$18.15	to	\$28.32	\$22.52
Ice Machine	\$285.84	to	\$316.78	\$301.36
Paint Ceiling	\$20.70	to	\$45.00	\$32.11
Signage Package (Room Numbers, Wayfinding, Complete)	\$97.75	to	\$120.75	\$109.25
Vinyl Wallcovering (LY 54")	\$134.93	to	\$207.33	\$163.84
Window Treatments (with Hardware and Installation)	\$14.93	to	\$22.20	\$18.57
Corridors Renovation Cost Per Key	\$1,006.79	to	\$1,366.57	\$1,174.88

# **MIDSCALE**

Prototype Hotel: 135 guestrooms, 5 stories, 27 rooms/floor Other assumptions and allowances are listed in each section below.

# **Lobby Softgoods Renovation**

Assume a 2,500 SF area. Ceiling 10' AFF.

	RANGE			AVERAGE
Demolition	\$3,584.30	to	\$4,390.77	\$4,012.60
Artwork and Artifacts (Installed)	\$889.71	to	\$1,359.45	\$1,122.24
Carpet and Pad	\$10,713.95	to	\$12,788.28	\$11,775.13
Millwork (Refinish)	\$597.38	to	\$878.15	\$737.17
Millwork Screen Walls (Refinish)	\$418.17	to	\$689.98	\$556.16
Paint Drywall Ceiling	\$1,150.00	to	\$2,500.00	\$1,784.05
Paint Doors and Trim	\$400.00	to	\$675.00	\$487.39
Vinyl Wallcovering (LY 54", 40% Openings)	\$1,374.30	to	\$1,978.77	\$1,618.72
Window Treatments (with Hardware and Installation)	\$653.51	to	\$981.33	\$817.25
Seating Groups	\$13,435.23	to	\$17,547.22	\$15,489.99
Lobby Softgoods Renovation Cost Subtotal	\$33,216.55	to	\$43,788.95	\$38,400.69
Lobby Softgoods Renovation Cost Per SF	\$13.29	to	\$17.52	\$15.36

	R	ANGE		AVERAGE
Additional Demolition	\$14,934.59	to	\$18,190.33	\$16,422.07
Decorative Lighting	\$5,341.83	to	\$7,859.40	\$6,595.24
Electrical	\$19,722.50	to	\$26,018.75	\$23,102.35
Hard Surface Flooring	\$9,187.50	to	\$17,700.00	\$12,743.02
HVAC	\$8,960.75	to	\$12,545.05	\$10,723.03
Life Safety	\$12,694.40	to	\$16,465.38	\$14,494.02
Architectural Lighting	\$19,479.90	to	\$23,521.98	\$22,450.73
Front Desk (New Pods, in Existing Location)	\$16,100.00	to	\$21,010.50	\$18,733.50
Front Desk Equipment	\$4,181.68	to	\$5,143.47	\$4,624.94
Millwork Screen Walls (New)	\$6,272.53	to	\$9,847.87	\$8,074.83
Acoustic Ceiling and Grid (New)	\$6,725.00	to	\$11,287.50	\$9,227.32
Articulated Drywall Ceiling (New)	\$14,471.50	to	\$20,965.63	\$16,971.33
Sound System	\$1,792.15	to	\$2,258.11	\$2,010.79
Drywall Partitions	\$9,315.00	to	\$10,800.00	\$10,111.05
Business Center (Millwork / Finishes / Seating)	\$10,519.79	to	\$16,006.25	\$13,224.96
Lobby Full Renovation Additional Cost Subtotal	\$159,699.12	to	\$219,620.22	\$189,509.18
Lobby Full Renovation Additional Cost Per SF	\$63.88	to	\$87.85	\$75.80

Prototype Hotel: 135 guestrooms, 5 stories, 27 rooms/floor Other assumptions and allowances are listed in each section below.

### Marketplace / Sundries Shop

Assume an 85 SF space with display millwork, refrigeration, and coffee offering.

	R.	ANGE		AVERAGE
Demolition	\$772.71	to	\$1,154.67	\$981.75
Drywall Partitions	\$2,070.00	to	\$2,400.00	\$2,246.90
Acoustical Tile Ceiling (New)	\$242.10	to	\$360.00	\$320.59
Articulated Drywall Ceiling (New)	\$463.09	to	\$670.90	\$543.08
Millwork - Base Cabinets and Hard Surface Top	\$784.88	to	\$1,352.40	\$1,079.51
Millwork - Display Millwork and Hard Surface Top - 8' Tall	\$6,650.00	to	\$10,500.00	\$9,060.80
Millwork - Island Cabinets and Hard Surface Top	\$828.00	to	\$1,394.66	\$1,120.73
Hard Surface Flooring and Base	\$1,041.25	to	\$2,006.00	\$1,444.21
Paint	\$115.00	to	\$190.00	\$157.38
Architectural Lighting	\$1,026.38	to	\$1,462.58	\$1,274.90
Electrical	\$1,490.69	to	\$1,950.11	\$1,735.06
Plumbing	\$879.75	to	\$1,216.25	\$1,066.31
Life Safety	\$431.61	to	\$559.82	\$492.80
Nesting Tables	\$538.72	to	\$699.72	\$619.22
Refrigerator / Freezer	\$2,000.00	to	\$3,000.00	\$2,466.67
Refrigerated Merchandiser	\$10,000.00	to	\$15,000.00	\$12,666.67
Espresso Machine / Coffee	\$12,000.00	to	\$17,000.00	\$14,500.00
Signage	\$286.07	to	\$371.57	\$328.82
Marketplace / Sundries Renovation Cost Subtotal	\$41,620.24	to	\$61,288.69	\$52,105.40
Marketplace / Sundries Renovation Cost Per SF	\$489.65		\$721.04	\$613.00

### Public Restrooms Softgoods Renovation

Assume two, 12' x 20' (480 SF total) restrooms. Each with 2 lavs, 3 fixtures. Ceiling 10' AFF.

	RANGE			AVERAGE
Demolition	\$301.08	to	\$451.62	\$346.24
Artwork and Artifacts (Installed)	\$564.17	to	\$898.41	\$728.62
Framed Mirrors	\$1,253.04	to	\$1,675.97	\$1,457.76
Paint Drywall Ceiling	\$240.00	to	\$364.80	\$316.98
Paint Doors and Trim	\$160.00	to	\$270.00	\$198.04
Vinyl Wallcovering (LY 54")	\$1,801.76	to	\$2,579.55	\$2,116.32
Decorative Vanity Lighting	\$1,046.28	to	\$1,876.40	\$1,429.99
Public Restrooms Softgoods Renovation Cost Subtotal	\$5,366.34	to	\$8,116.74	\$6,593.95
Public Restrooms Softgoods Renovation Cost Per SF	\$11.18	to	\$16.91	\$13.74

Prototype Hotel: 135 guestrooms, 5 stories, 27 rooms/floor Other assumptions and allowances are listed in each section below.

Public Restrooms - Add for a Full Renovation				
	R	ANGE		AVERAGE
Additional Demolition	\$3,154.18	to	\$4,516.22	\$3,828.03
Toilet Partitions	\$4,830.00	to	\$6,300.00	\$5,620.26
Toilet Accessories	\$1,264.54	to	\$2,100.00	\$1,823.85
Replace Doors	\$1,395.87	to	\$1,782.00	\$1,661.65
Toilets / Urinals	\$2,895.00	to	\$8,445.60	\$4,786.61
Architectural Lighting	\$4,817.30	to	\$6,021.63	\$5,226.77
Tile Flooring	\$5,880.00	to	\$9,175.81	\$7,296.16
Tile Walls	\$4,410.00	to	\$7,601.04	\$5,937.66
Motion-sensing Flush Valves	\$3,915.51	to	\$4,998.00	\$4,409.50
Motion-sensing Faucets	\$2,700.00	to	\$3,564.00	\$3,106.85
Vanity Top, Sinks	\$2,628.49	to	\$3,261.71	\$2,992.15
Public Restrooms Full Renovation Additional Cost Subtotal	\$37,890.89	to	\$57,766.01	\$46,689.49
Public Restrooms Full Renovation Additional Cost Per SF	\$78.94	to	\$120.35	\$97.27

0.0

### **Restaurant Softgoods Renovation**

Assume a 68-seat restaurant area of approximately 36' x 36' (1,296 SF). Ceiling 10' AFF.

	R	ANGE		AVERAGE
Demolition	\$1,548.42	to	\$2,276.17	\$1,910.75
Artwork (Installed)	\$3,869.98	to	\$5,792.47	\$4,842.45
Carpet and Pad (80% of Floor Area)	\$5,513.46	to	\$6,399.58	\$5,997.91
Millwork Buffet, Host Station (Refinish)	\$2,389.53	to	\$4,516.22	\$3,483.94
Millwork Screen Walls (Refinish)	\$896.08	to	\$1,317.23	\$1,105.76
Millwork Running Trim (Refinish - Hardwood Crown, Chair, and Base)	\$158.40	to	\$250.28	\$198.33
Reupholster Banquettes	\$4,447.28	to	\$6,683.93	\$5,565.61
Paint Drywall Ceiling	\$596.16	to	\$984.96	\$815.88
Paint Doors and Trim	\$320.00	to	\$540.00	\$396.08
Vinyl Wallcovering (LY 54", 40% Openings)	\$1,294.95	to	\$1,872.95	\$1,528.33
Window Treatments (with Hardware and Installation)	\$2,404.00	to	\$3,614.49	\$3,009.42
Dining Chairs (No Arms)	\$17,119.18	to	\$22,353.97	\$19,712.99
Restaurant Softgoods Renovation Cost Subtotal	\$40,557.43	to	\$56,602.24	\$48,567.44
Restaurant Softgoods Renovation Cost Per SF	\$31.29	to	\$43.67	\$37.47
Restaurant Softgoods Renovation Cost Per Seat	\$596.43	to	\$832.39	\$714.23

Prototype Hotel: 135 guestrooms, 5 stories, 27 rooms/floor Other assumptions and allowances are listed in each section below.

### Restaurant - Add for a Full Renovation

	RANGE			AVERAGE
Additional Demolition	\$4,645.25	to	\$6,503.36	\$5,558.82
Banquettes	\$2,575.60	to	\$4,410.02	\$3,500.38
Buffet Equipment	\$5,973.84	to	\$13,799.56	\$9,484.06
Decorative Lighting	\$7,563.15	to	\$11,489.54	\$9,460.51
Architectural Lighting	\$8,903.40	to	\$15,039.01	\$12,530.57
Electrical	\$13,006.71	to	\$16,258.39	\$14,112.28
Tile Flooring (20% of Floor Area)	\$3,175.20	to	\$4,957.07	\$4,041.34
HVAC	\$3,251.68	to	\$6,503.36	\$4,926.29
Life Safety	\$6,580.78	to	\$8,535.65	\$7,513.70
Millwork Buffet, Host Station (New, in Existing Location)	\$25,090.11	to	\$31,362.63	\$27,577.49
Millwork Screen Walls (New)	\$4,181.68	to	\$6,648.88	\$5,427.83
Millwork Running Trim (Hardwood Crown, Chair, and Base)	\$860.23	to	\$1,548.42	\$1,201.30
Articulated Drywall Ceiling (New)	\$14,009.76	to	\$21,148.78	\$16,703.19
Sound System	\$1,792.15	to	\$2,258.11	\$2,010.79
Tables	\$7,504.81	to	\$9,586.29	\$8,548.73
Communal Dining Tables, Chef's Table (6 Seats)	\$2,767.99	to	\$4,333.10	\$3,560.90
Communal Table Stools	\$2,075.12	to	\$3,119.05	\$2,597.08
Drywall Partitions	\$6,232.38	to	\$10,368.00	\$9,164.61
TV and Mount (55", including Programming Allowance)	\$3,592.96	to	\$4,132.50	\$3,868.40
Restaurant Full Renovation Additional Cost Subtotal	\$123,782.79	to	\$182,001.72	\$151,788.28
Restaurant Full Renovation Additional Cost Per SF	\$95.51	to	\$140.43	\$117.12
Restaurant Full Renovation Additional Cost Per Seat	\$1,820.34	to	\$2,676.50	\$2,232.18

### Bar / Lounge Softgoods Renovation

Assume a 54-seat bar / lounge area of approximately 24' x 30' (720 SF).

	R	ANGE		<b>AVERAGE</b>
Demolition	\$860.23	to	\$1,264.54	\$1,061.53
Artwork, Accessories, and Mirrors (Installed)	\$5,553.35	to	\$8,338.06	\$6,943.46
Bar / Back Bar (Refinish)	\$746.73	to	\$1,411.32	\$1,088.73
Carpet and Pad (60% of Floor Area)	\$2,143.95	to	\$2,496.60	\$2,337.53
Millwork Running Trim (Refinish)	\$109.68	to	\$169.36	\$130.51
Paint Drywall Ceiling	\$331.20	to	\$547.20	\$449.29
Paint Doors and Trim	\$160.00	to	\$270.00	\$198.04
Vinyl Wallcovering (LY 54")	\$1,689.15	to	\$2,418.32	\$1,984.05
Reupholster Banquettes	\$3,202.04	to	\$4,812.43	\$4,007.24
Dining Chairs (No Arms)	\$10,573.61	to	\$13,806.86	\$12,175.67
Bar Stools	\$4,157.04	to	\$6,279.25	\$5,218.14
Seating Group	\$7,848.01	to	\$10,249.28	\$9,050.47
Bar / Lounge Softgoods Renovation Cost Subtotal	\$37,374.99	to	\$52,063.22	\$44,644.66
Bar / Lounge Softgoods Renovation Cost Per SF	\$51.91	to	\$72.31	\$62.01
Bar / Lounge Softgoods Renovation Cost Per Seat	\$692.13	to	\$964.13	\$826.75

Prototype Hotel: 135 guestrooms, 5 stories, 27 rooms/floor Other assumptions and allowances are listed in each section below.

Bar / Lounge -	Add for a	a Full Renovation
----------------	-----------	-------------------

	R.	ANGE		AVERAGE
Additional Demolition	\$4,968.00	to	\$6,955.20	\$5,986.44
Bar Die and Top (New in Existing Location)	\$9,800.82	to	\$14,103.79	\$12,012.31
Back Bar (New in Existing Location)	\$13,394.57	to	\$15,844.78	\$14,616.55
Bar Equipment	\$29,869.18	to	\$40,771.42	\$35,185.89
Articulated Drywall Ceiling (New)	\$7,783.20	to	\$11,749.32	\$9,279.55
Banquettes	\$4,095.06	to	\$8,050.00	\$6,224.01
Communal Table	\$2,184.63	to	\$3,276.95	\$2,730.79
Communal Table Chairs	\$2,075.12	to	\$3,119.05	\$2,597.08
Decorative Lighting	\$3,573.11	to	\$5,501.82	\$4,471.45
Electrical	\$7,225.95	to	\$9,032.44	\$7,840.16
Tile Flooring (40% of Floor Area)	\$2,563.49	to	\$5,505.49	\$3,995.75
HVAC	\$1,806.49	to	\$3,612.98	\$2,736.83
Life Safety	\$3,655.99	to	\$4,742.03	\$4,174.28
Architectural Lighting	\$6,322.71	to	\$8,129.19	\$7,298.21
Millwork Running Trim (Stained Hardwood Crown, Chair, and Base)	\$1,161.31	to	\$1,283.04	\$1,225.56
Sound System	\$2,688.23	to	\$3,387.16	\$3,016.19
TVs - 50" LCD HD	\$2,148.70	to	\$2,422.71	\$2,288.54
Tables	\$3,981.56	to	\$4,363.48	\$4,172.52
Drywall Partitions	\$11,178.00	to	\$12,960.00	\$12,133.26
Bar / Lounge Full Renovation Additional Cost Subtotal	\$120,476.11	to	\$164,810.85	\$141,985.37
Bar / Lounge Full Renovation Additional Cost Per SF	\$167.33	to	\$228.90	\$197.20
Bar / Lounge Full Renovation Additional Cost Per Seat	\$2,231.04	to	\$3,052.05	\$2,629.36

### Kitchen

Assume a kitchen area of approximately 20' x 20' (400 SF).

		R	ANGE		AVERAGE
Selective Demolition		\$8,050.00	to	\$9,901.50	\$9,045.90
Vinyl-coated Tile Ceiling (2' x 4' Tiles and New Grid)		\$3,616.00	to	\$6,768.00	\$5,180.20
Fluorescent Lighting (2' x 4')		\$3,010.81	to	\$5,018.02	\$3,643.08
Paint Door Frames and Trim		\$160.00	to	\$270.00	\$198.04
Paint Walls		\$120.00	to	\$182.40	\$157.16
Quarry Tile Flooring		\$11,500.00	to	\$12,433.80	\$12,024.72
Replace Doors		\$1,553.20	to	\$3,507.50	\$2,695.74
Kydex-paneled Walls		\$704.00	to	\$1,574.40	\$1,182.72
Kito	hen Renovation Cost Subtotal	\$28,714.01	to	\$39,655.62	\$34,127.56
Ki	tchen Renovation Cost Per SF	\$17.95	to	\$24.78	\$21.33

### Kitchen Equipment

		RANGE			AVERAGE	
Select Kitchen Equipment		\$23,895.34	to	\$31,513.17	\$27,559.93	
	Kitchen Equipment Cost Subtotal	\$23,895.34	to	\$31,513.17	\$27,559.93	
	Kitchen Equipment Cost Per SF	\$14.93	to	\$19.70	\$17.22	

Prototype Hotel: 135 guestrooms, 5 stories, 27 rooms/floor Other assumptions and allowances are listed in each section below.

### **Prefunction Softgoods Renovation**

Assume a prefunction area of approximately 10' x 75' (750 SF). Ceiling 12' AFF.

	RANGE			AVERAGE
Demolition	\$896.08	to	\$1,317.23	\$1,105.76
Paint Articulated Drywall Ceiling	\$375.00	to	\$570.00	\$491.14
Carpet and Pad	\$3,732.37	to	\$4,390.63	\$4,097.45
Paint Doors and Trim (Service Doors and Exits)	\$160.00	to	\$270.00	\$198.04
Millwork Running Trim (Refinish - Stained Hardwood Crown, Chair, and Base)	\$500.48	to	\$770.10	\$639.14
Protect / Remove / Reinstall All Light Fixtures	\$298.69	to	\$815.43	\$569.31
Vinyl Wallcovering (LY 54")	\$2,658.85	to	\$3,806.62	\$3,123.04
Window Treatments (with Hardware and Installation)	\$2,367.93	to	\$3,561.44	\$2,964.51
Seating Groups	\$7,112.01	to	\$10,248.28	\$8,804.80
Prefunction Softgoods Renovation Cost Subtotal	\$18,101.40	to	\$25,749.74	\$21,993.18
Prefunction Softgoods Renovation Cost Per SF	\$24.14	to	\$34.33	\$29.32

Prefunction - Add for a Full Renovation				
	R	ANGE		AVERAGE
Additional Demolition	\$3,450.00	to	\$4,528.13	\$4,053.75
Artwork, Accessories, and Mirrors (Allowance, Installed)	\$4,723.13	to	\$7,092.12	\$5,907.44
Articulated Drywall Ceiling (New)	\$4,743.75	to	\$8,682.90	\$6,700.27
Decorative Lighting	\$21,320.87	to	\$33,285.67	\$26,710.56
Electrical	\$3,763.52	to	\$5,645.27	\$4,751.44
HVAC	\$2,688.23	to	\$3,763.52	\$3,216.91
Life Safety	\$3,808.32	to	\$4,939.61	\$4,348.21
Architectural Lighting	\$4,032.34	to	\$7,056.59	\$5,578.07
Millwork Running Trim (Stained Hardwood Crown, Chair, and Base)	\$2,329.80	to	\$4,193.63	\$3,691.15
Portable Bars	\$7,618.00	to	\$11,436.00	\$9,526.67
Prefunction Full Renovation Additional Cost Subtotal	\$58,477.95	to	\$90,623.44	\$74,484.46
Prefunction Full Renovation Additional Cost Per SF	\$77.97	to	\$120.83	\$99.31

### Ballroom

Typically, hotels in this market segment do not have ballrooms.

Prototype Hotel: 135 guestrooms, 5 stories, 27 rooms/floor Other assumptions and allowances are listed in each section below.

### **Meeting Rooms Softgoods Renovation**

Assume 3 meeting rooms with areas approximately 26' x 38' each (988 SF each; 2,964 SF total). Ceiling 12' AFF coffered.

	RANGE			AVERAGE
Demolition	\$3,541.29	to	\$5,205.70	\$4,369.95
Carpet and Pad	\$12,431.71	to	\$14,628.84	\$13,651.17
Paint Articulated Drywall Ceiling	\$1,482.00	to	\$2,371.20	\$2,081.41
Paint Doors and Trim	\$900.00	to	\$1,083.89	\$967.98
Millwork Running Trim (Refinish - Stained Hardwood Crown, Chair, and Base)	\$1,267.20	to	\$2,002.24	\$1,586.66
Protect / Remove / Reinstall All Light Fixtures	\$1,380.00	to	\$2,173.50	\$1,797.45
Vinyl Wallcovering (LY 54")	\$7,207.04	to	\$10,318.19	\$8,465.28
Window Treatments (with Hardware and Installation)	\$9,952.30	to	\$14,926.86	\$12,439.05
Meeting Rooms Softgoods Renovation Cost Subtotal	\$38,161.54	to	\$52,710.42	\$45,358.96
Meeting Rooms Softgoods Renovation Cost Per SF	\$12.88	to	\$17.78	\$15.30

### Meeting Rooms - Add for a Full Renovation

	R	ANGE		AVERAGE
Additional Demolition	\$17,706.45	to	\$21,566.45	\$19,470.01
Banquet Chairs	\$38,946.97	to	\$54,355.06	\$46,673.48
Artwork, Accessories, and Mirrors (Installed)	\$4,355.73	to	\$6,554.51	\$5,448.38
Articulated Drywall Ceiling (New)	\$34,314.82	to	\$53,589.86	\$42,779.76
Decorative Lighting	\$7,896.27	to	\$12,028.29	\$9,993.33
Electrical	\$29,746.83	to	\$37,183.54	\$32,275.31
HVAC	\$7,436.71	to	\$14,873.42	\$11,266.61
Life Safety	\$15,050.48	to	\$19,521.36	\$17,184.11
Architectural Lighting	\$26,028.48	to	\$33,465.19	\$30,044.30
Millwork Running Trim (Stained Hardwood Crown, Chair, and Base)	\$12,387.34	to	\$18,048.00	\$14,032.60
Millwork Serving Stations	\$12,075.00	to	\$20,665.50	\$18,026.82
AV Infrastructure: Ceiling speakers and cabling; input/output plates and cabling; control plates and cabling and processors; rack in AV room with audio processing and amplification; CAT 6 AVnet cabling; retractable projection screens built into ceiling; ceiling attachments for portable projectors. Portable equipment by others.	\$21,210.00	to	\$37,275.00	\$31,815.00
Meeting Rooms Full Renovation Additional Cost Subtotal	\$227,155.08	to	\$329,126.17	\$279,009.70
Meeting Rooms Full Renovation Additional Cost Per SF	\$76.64	to	\$111.04	\$94.13

### **Board Room**

Typically, hotels in this market segment do not have board rooms.

Prototype Hotel: 135 guestrooms, 5 stories, 27 rooms/floor Other assumptions and allowances are listed in each section below.

### **Exercise Facility Softgoods Renovation**

Assume a two-bay facility of approximately 26' x 28' (728 SF). Ceiling 10' AFF.

	R/	ANGE		AVERAGE
Demolition	\$869.79	to	\$1,278.59	\$1,073.32
Artwork (Installed)	\$357.06	to	\$538.32	\$445.09
Clock	\$50.63	to	\$76.33	\$63.97
Hamper	\$213.24	to	\$271.59	\$242.24
Towel Caddy	\$352.22	to	\$465.74	\$408.80
Sport Flooring	\$12,993.41	to	\$14,196.00	\$13,591.48
Mirrors	\$1,987.20	to	\$3,168.00	\$2,663.90
Paint Doors and Trim	\$320.00	to	\$540.00	\$381.06
Remove and Reinstall Exercise Equipment	\$896.08	to	\$2,195.38	\$1,574.11
Paint Walls	\$648.00	to	\$984.96	\$848.69
Window Treatments (with Hardware and Installation)	\$442.40	to	\$671.55	\$556.97
Exercise Facility Softgoods Renovation Cost Subtotal	\$19,130.02	to	\$24,386.46	\$21,849.63
Exercise Facility Softgoods Renovation Cost Per SF	\$26.28	to	\$33.50	\$30.01

	R	ANGE		AVERAGE	
Additional Demolition	\$4,348.95	to	\$5,297.02	\$4,782.11	
Acoustical Tile Ceiling (New)	\$3,916.64	to	\$6,916.00	\$5,647.06	
Exercise Equipment (Installed)	\$50,914.71	to	\$66,193.79	\$58,554.25	
Electrical	\$7,306.24	to	\$9,132.80	\$7,927.27	
HVAC	\$1,826.56	to	\$3,653.12	\$2,767.24	
Life Safety	\$3,696.61	to	\$4,794.72	\$4,220.66	
Architectural Lighting	\$6,392.96	to	\$8,219.52	\$7,379.30	
TVs and Mounts (42", including Programming Allowance)	\$1,007.51	to	\$1,144.52	\$1,077.43	
Water Fountain	\$955.81	to	\$1,354.87	\$1,152.71	
Sound System	\$896.08	to	\$1,129.05	\$1,005.40	
Exercise Facility Full Renovation Additional Cost Subtotal	\$81,262.07	to	\$107,835.42	\$94,513.43	
Exercise Facility Full Renovation Additional Cost Per SF	\$111.62	to	\$148.13	\$129.83	

Prototype Hotel: 135 guestrooms, 5 stories, 27 rooms/floor Other assumptions and allowances are listed in each section below.

### **Outdoor Pool**

Assume a 15' x 30' (450 SF) pool and a 12'-wide deck, approximately 1,656 SF surface.

		R.	ANGE		AVERAGE
ADA Lift		\$8,050.00	to	\$16,905.00	\$12,351.00
Pool Furniture		\$8,826.00	to	\$13,247.00	\$11,036.33
Pool Equipment		\$5,973.84	to	\$13,799.56	\$10,047.99
Resurface Pool Bottom		\$5,175.00	to	\$8,550.00	\$6,259.50
Resurface Pool Deck (Kool Deck)		\$10,764.00	to	\$15,732.00	\$13,319.99
Signage (Life Safety, Pool Rules)		\$1,150.00	to	\$3,018.75	\$2,156.25
	Outdoor Pool Renovation Cost Subtotal	\$39,938.84	to	\$71,252.31	\$55,171.06
	Outdoor Pool Renovation Cost Per SF	\$18.96	to	\$33.83	\$26.20

### **Indoor Pool**

Assume a 15' x 30' (450 SF) pool and a 12'-wide deck, approximately 1,656 SF surface.

	R	ANGE	AVERA	
ADA Lift	\$8,050.00	to	\$16,905.00	\$12,351.00
Architectural Lighting	\$18,783.71	to	\$24,150.48	\$21,681.77
Acoustical Tile Ceiling with Aluminum Grid (New)	\$7,671.88	to	\$13,547.00	\$11,061.41
Paint Doors and Trim	\$300.00	to	\$361.30	\$320.26
Pool Deck Tile	\$15,159.20	to	\$19,590.36	\$17,089.19
Pool Equipment	\$5,973.84	to	\$13,799.56	\$10,047.99
Pool Furniture	\$5,302.41	to	\$7,956.21	\$6,629.14
Pool Pak HVAC	\$54,116.70	to	\$65,432.01	\$59,495.57
Replace Doors (Storefront)	\$1,728.00	to	\$2,634.46	\$2,118.57
Resurface Pool Bottom	\$5,175.00	to	\$8,550.00	\$6,259.50
Paint Walls (Assume Two Walls are Storefront, Two are Drywall)	\$770.00	to	\$1,170.40	\$1,008.47
Signage (Life Safety, Pool Rules)	\$1,150.00	to	\$3,018.75	\$2,156.25
Indoor Pool Renovation Cost Subtotal	\$124,180.74	to	\$177,115.53	\$150,219.12
Indoor Pool Renovation Cost Per SF	\$58.97	to	\$84.10	\$71.33

Outdoor Amenities					
		R	ANGE		AVERAGE
Stamped Concrete at Arrivals		\$12,031.25	to	\$21,875.00	\$15,858.39
Outdoor Furniture		\$9,640.46	to	\$14,469.53	\$12,055.00
Fire Pit		\$9,775.00	to	\$12,500.00	\$10,950.57
Permanent Grill		\$5,973.84	to	\$10,036.04	\$8,040.78
Outdoor Lighting		\$7,765.99	to	\$11,917.80	\$9,850.85
Patio Landscaping		\$5,376.45	to	\$9,408.79	\$7,437.42
	Outdoor Amenities Renovation Cost Subtotal	\$50,562.98	to	\$80,207.17	\$64,193.02

Prototype Hotel: 135 guestrooms, 5 stories, 27 rooms/floor Other assumptions and allowances are listed in each section below.

### **Outdoor Parking**

Assume 150 spaces, 9' x 18', and 25'-wide aisles.

		R	ANGE		AVERAGE
Clean and Seal Asphalt		\$8,808.75	to	\$23,937.65	\$13,881.80
Stripe Spaces		\$2,250.00	to	\$6,000.00	\$4,373.19
Pavement Resurfacing		\$45,258.75	to	\$127,575.00	\$96,176.84
	Outdoor Parking Renovation Cost Subtotal	\$56,317.50	to	\$157,512.65	\$114,431.83
	Outdoor Parking Renovation Cost Per Space	\$375.45	to	\$1,050.08	\$762.88

### **Structured Parking**

Typically, hotels in this market segment do not have structured parking.

Landscaping					
		RANGE			AVERAGE
Landscaping Allowance		\$23,895.34	to	\$32,617.14	\$28,148.71
	Landscaping Renovation Cost Subtotal	\$23,895.34	to	\$32,617.14	\$28,148.71

Common Additives				
	RA	ANGE		AVERAGE
New RFID Key System	\$345.00	to	\$483.00	\$424.35
Elevator Cab Finishes	\$3,415.50	to	\$12,425.58	\$8,174.68
Elevator Modernization				
Hydraulic, per Cab	\$84,042.90	to	\$112,529.13	\$99,423.13
Electronic Signage Boards				
Basic System - One Lobby Screen (42" diag.)	\$11,947.67	to	\$16,308.57	\$14,074.36
PTAC Unit Direct Replacement, NIC Finishes	\$1,070.00	to	\$1,372.00	\$1,217.90
Laundry Equipment (Direct Equipment Replacement with Access)				
75# Washer	\$23,895.34	to	\$32,617.14	\$28,148.71
125# Dryer	\$35,843.01	to	\$45,162.19	\$40,215.86
Ironer / Folder	\$119,476.70	to	\$135,486.58	\$126,024.02
Porte Cochere - Re-image: Demolish and Replace	\$11,947.67	to	\$50,180.21	\$32,139.23
Guestroom ADA Modifications				
Bathtub Room	\$17,370.57	to	\$24,000.00	\$20,743.75
Roll-in Shower Room	\$19,602.00	to	\$28,000.00	\$24,588.36
Exterior Signage - Monument - New Graphics on Existing Sign	\$11,947.67	to	\$17,563.08	\$14,743.42
Exterior Signage - Highway - New Graphics on Existing Sign	\$29,869.18	to	\$38,889.67	\$34,182.28
Exterior Signage - New Exterior Brand Sign in Existing Location	\$35,843.01	to	\$45,162.19	\$40,215.86
Dumpster Enclosure (CMU Walls, Wood Gate, Bollards, Concrete Pad)	\$15,711.30	to	\$17,921.51	\$17,122.92
Power-operated, Bi-parting Entrance Doors (Inner and Outer at a Vestibule)	\$22,000.00	to	\$35,640.00	\$31,686.58
Fireplace - Natural Gas with Stone Hearth and Surrounding Wall (Public Area)	\$12,075.00	to	\$25,000.00	\$17,451.95
Replace Guestroom Entry Door and Hardware	\$676.00	to	\$1,207.50	\$944.46
Replace Guestroom Connecting Doors and Hardware	\$1,610.00	to	\$2,222.00	\$1,905.19
Replace Corridor Service Doors and Hardware	\$1,006.25	to	\$1,584.84	\$1,351.97
Replace Guestroom Closet Door with Pair of Swing Doors and Hardware	\$460.00	to	\$891.00	\$723.46
Replace Guestroom Bath Door with Barn Door and Hardware	\$1,035.00	to	\$1,280.00	\$1,166.37
Incremental Add for LVT in Guestroom Instead of Carpet	\$1,518.47	to	\$3,697.25	\$2,593.09





Prototype Hotel: 304 guestrooms, 9 stories (8 with guestrooms), 34 rooms/floor.

Other assumptions and allowances are listed in each section below.

### **Guestroom Softgoods Renovation**

Assume guestroom area of approximately 13' x 24' and 5' x 7' entry / closet area (389 SF). Ceilings 8'-6" AFF. Painted drywall.

	R.	ANGE	AVE		
Demolition	\$316.25	to	\$471.73	\$387.60	
FF&E Installation	\$170.78	to	\$292.42	\$222.84	
Artwork, Mirrors, and Accessories (Installed Package)	\$682.30	to	\$1,078.53	\$869.80	
Full-height Framed Dressing Mirror	\$189.14	to	\$275.10	\$224.41	
Bed Skirt or Box Spring Cover	\$171.87	to	\$203.69	\$187.78	
Decorative Pillow	\$77.06	to	\$100.19	\$88.63	
Carpet and Pad	\$700.79	to	\$803.95	\$758.49	
Rigid Vinyl Base	\$362.25	to	\$497.95	\$439.56	
Desk Lamp	\$136.86	to	\$176.11	\$156.31	
Floor Lamp	\$284.32	to	\$362.83	\$323.57	
End Table Lamp	\$215.36	to	\$274.77	\$245.07	
Nightstand or Bracket Lamp (2)	\$380.33	to	\$485.36	\$432.85	
Welcome Light (in Existing Location)	\$215.95	to	\$316.80	\$261.87	
Desk Chair (including Fabric)	\$288.56	to	\$377.68	\$333.12	
Lounge Chair (including Fabric)	\$498.62	to	\$653.51	\$576.42	
Ottoman (including Fabric)	\$139.51	to	\$178.76	\$159.14	
Sleeper Sofa (including Fabric; Assumes King Rooms Only)	\$464.67	to	\$598.88	\$531.86	
Paint Textured or Drywall Ceiling	\$202.80	to	\$312.00	\$249.86	
Paint Entry Doors, Closet Doors, Frames, and Grilles	\$160.00	to	\$270.00	\$194.96	
Vinyl Wallcovering (LY 54")	\$1,061.30	to	\$1,406.08	\$1,205.36	
Window Treatments (Sheer, Blackout, Hardware, Installed)	\$519.84	to	\$775.52	\$647.50	
Guestroom Softgoods Renovation Cost Per Key	\$7,238.56	to	\$9,911.88	\$8,496.99	

### **Guestroom - Add for a Full Renovation**

	R	ANGE		AVERAGE
Casegoods Installation	\$677.50	to	\$869.10	\$802.82
Bedsets (Box Spring, Mattress, and Frame)	\$847.32	to	\$1,101.68	\$974.24
Headboard	\$1,016.87	to	\$1,524.51	\$1,270.43
Nightstands	\$461.49	to	\$607.90	\$534.69
Dresser	\$655.64	to	\$851.90	\$753.95
Desk	\$797.80	to	\$1,036.50	\$917.32
Side Table	\$283.26	to	\$370.25	\$326.76
Coffee Table	\$269.47	to	\$346.38	\$308.01
Closet Shelf Unit	\$1,259.66	to	\$1,750.85	\$1,460.56
Refrigerator Cabinet / Welcome Center	\$919.95	to	\$1,216.32	\$1,065.71
Mini Refrigerator	\$254.62	to	\$275.83	\$265.23
Drapery Valance - Painted Wood	\$225.00	to	\$268.82	\$235.68
Entry Area Hard Surface Flooring	\$218.75	to	\$402.50	\$287.08
TV and Mount (HD LCD, including Programming Allowance)	\$1,336.16	to	\$1,502.66	\$1,414.06
Guestroom Full Renovation Additional Cost Per Key	\$9,223.49	to	\$12,125.20	\$10,616.53

Prototype Hotel: 304 guestrooms, 9 stories (8 with guestrooms), 34 rooms/floor.

Other assumptions and allowances are listed in each section below.

### **Guest Bathroom Softgoods Renovation**

Assume guest bathroom area of 6' x 8'. Ceilings 8'-6" AFF. Painted drywall.

	R.	ANGE		AVERAGE
Demolition	\$96.00	to	\$200.00	\$141.00
Artwork (Installed)	\$90.89	to	\$129.88	\$110.77
Lighted Mirror	\$483.58	to	\$664.67	\$568.63
Makeup Mirror	\$172.39	to	\$226.63	\$195.44
Night Light	\$75.00	to	\$101.56	\$84.94
Paint Ceiling	\$24.00	to	\$36.48	\$31.43
Vinyl Wallcovering (LY 54")	\$179.32	to	\$273.59	\$217.01
Shower Curtain and Hooks	\$54.66	to	\$60.13	\$57.40
Curved Shower Rod	\$54.00	to	\$112.00	\$83.77
Paint Door and Trim	\$80.00	to	\$135.00	\$97.48
Regrout Floor Tile	\$148.20	to	\$338.00	\$236.17
Regrout Wall Tile	\$156.75	to	\$357.50	\$249.80
Guest Bathroom Softgoods Renovation Cost Per Key	\$1,614.80	to	\$2,635.45	\$2,073.83

Guest Bathroom	- Add for a	Full Penavation
Guesi Daimioom	- Auu ioi a	ruli Kellovation

	R	ANGE		AVERAGE
Additional Demolition	\$621.50	to	\$1,200.00	\$851.99
Architectural Lighting	\$164.88	to	\$248.56	\$220.39
Replace Bathroom Door and Hardware	\$560.00	to	\$597.38	\$586.99
Electrical Upgrades (Add One GFI Outlet)	\$55.00	to	\$89.00	\$71.60
Tub-to-Shower Conversion (New Pan, Solid Panel Surround, Valve, Shower Head)	\$2,875.00	to	\$3,602.00	\$3,236.03
Shower Valve and Head, Tub Diverter, Tub Drain	\$452.00	to	\$597.38	\$508.55
Tub Surround (Solid Panel)	\$839.80	to	\$1,375.00	\$1,150.61
Lavatory	\$216.85	to	\$312.00	\$257.52
Faucet (and Connections)	\$375.00	to	\$565.00	\$439.84
Vanity Top	\$383.72	to	\$584.98	\$486.70
Vanity Base	\$331.89	to	\$511.77	\$422.65
Toilet Accessories	\$340.00	to	\$448.09	\$378.25
Tile Flooring	\$465.55	to	\$660.00	\$577.29
Toilet and Seat	\$435.00	to	\$646.46	\$508.35
Guest Bathroom Full Renovation Additional Cost Per Key	\$8.116.18	to	\$11,437,62	\$9,696,76

Prototype Hotel: 304 guestrooms, 9 stories (8 with guestrooms), 34 rooms/floor.

Other assumptions and allowances are listed in each section below.

### Corridors

Per room with each unit 13' long and half of a 6'-wide corridor; 34 rooms per floor.

	R.	ANGE		AVERAGE
Demolition	\$45.16	to	\$94.00	\$62.39
Artwork (Installed)	\$13.78	to	\$20.36	\$17.01
Carpet and Pad	\$193.56	to	\$279.66	\$238.39
Rigid Vinyl Base	\$78.94	to	\$104.00	\$90.73
Ceiling-mounted Lighting	\$58.01	to	\$79.15	\$69.50
Sconces	\$127.25	to	\$170.09	\$150.80
Elevator Lobby Furniture (Allowance)	\$56.04	to	\$84.34	\$70.19
Vending Area Floor Tile	\$17.29	to	\$28.24	\$22.96
Ice Machine	\$226.62	to	\$250.69	\$238.66
Millwork (Allowance for Elevator Lobby)	\$69.58	to	\$134.12	\$88.45
Paint Ceiling	\$20.70	to	\$45.00	\$32.11
Signage Package (Room Numbers, Wayfinding, Complete)	\$189.75	to	\$223.39	\$205.22
Vinyl Wallcovering (LY 54")	\$185.84	to	\$248.35	\$211.87
Window Treatments (with Hardware and Installation)	\$23.96	to	\$36.20	\$30.08
Corridors Renovation Cost Per Key	\$1,306.48	to	\$1,797.58	\$1,528.36

### **Lobby Softgoods Renovation**

Assume a 3,500 SF area. Ceiling 12' AFF.

	R.	ANGE		AVERAGE
Demolition	\$5,018.02	to	\$6,147.08	\$5,617.64
Artwork and Artifacts (Installed)	\$10,112.83	to	\$15,301.03	\$12,731.58
Millwork (Refinish)	\$1,792.15	to	\$2,132.66	\$1,943.89
Millwork Screen Walls (Refinish)	\$1,194.77	to	\$1,505.41	\$1,340.53
Paint Drywall Ceiling	\$3,220.00	to	\$7,000.00	\$4,995.33
Paint Doors and Trim	\$800.00	to	\$1,350.00	\$974.78
Vinyl Wallcovering (LY 54", 40% Openings)	\$2,721.98	to	\$3,742.46	\$3,139.31
Window Treatments (with Hardware and Installation)	\$2,744.55	to	\$4,117.35	\$3,430.95
Seating Groups	\$24,442.69	to	\$31,838.08	\$28,138.40
Lobby Softgoods Renovation Cost Subtotal	\$52,046.99	to	\$73,134.07	\$62,312.41
Lobby Softgoods Renovation Cost Per SF	\$14.87	to	\$20.90	\$17.80

Prototype Hotel: 304 guestrooms, 9 stories (8 with guestrooms), 34 rooms/floor.

Other assumptions and allowances are listed in each section below.

Lobby - Add for a Full Renovation				
	R	ANGE		AVERAGE
Additional Demolition	\$25,090.11	to	\$29,857.23	\$27,214.40
Decorative Lighting	\$23,451.87	to	\$33,797.85	\$28,578.86
Electrical	\$41,417.25	to	\$52,278.71	\$46,656.59
Hard Surface Flooring	\$60,375.00	to	\$82,600.00	\$69,844.25
HVAC	\$18,817.58	to	\$32,930.77	\$26,030.99
Life Safety	\$17,772.16	to	\$23,051.54	\$20,291.62
Architectural Lighting	\$31,362.63	to	\$50,493.84	\$35,761.79
Front Desk (New Pods, in Existing Location)	\$40,849.80	to	\$62,100.00	\$51,947.76
Front Desk Equipment	\$9,558.14	to	\$11,541.45	\$10,456.60
Concierge Desk	\$9,200.00	to	\$11,960.00	\$10,401.99
Bell Stand	\$5,376.45	to	\$6,397.98	\$5,831.66
Millwork Running Trim (Stained Hardwood Crown and Base)	\$8,625.00	to	\$16,000.00	\$12,546.01
Millwork Screen Walls (New)	\$19,713.66	to	\$28,226.37	\$23,925.21
Articulated Drywall Ceiling (New)	\$40,520.20	to	\$58,703.75	\$47,519.73
Sound System	\$3,763.52	to	\$8,562.00	\$6,354.07
Drywall Partitions	\$14,904.00	to	\$17,280.00	\$16,177.68
Business Center (Millwork / Finishes / Seating)	\$14,847.69	to	\$22,605.28	\$18,669.39
Lobby Full Renovation Additional Cost Subtotal	\$385,645.05	to	\$548,386.76	\$458,208.62
Lobby Full Renovation Additional Cost Per SF	\$110.18	to	\$156.68	\$130.92

### Marketplace / Sundries Shop

Assume a 205 SF space with display millwork, refrigeration, and coffee offering.

		RANGE		
Demolition	\$1,863.60	to	\$2,784.80	\$2,367.76
Drywall Partitions	\$3,519.00	to	\$4,080.00	\$3,819.73
Articulated Drywall Ceiling (New)	\$2,373.33	to	\$3,438.36	\$2,783.30
Millwork - Display Millwork and Hard Surface Top - 8' Tall	\$13,775.00	to	\$21,750.00	\$18,768.80
Millwork - Island Cabinets and Hard Surface Top	\$2,438.00	to	\$3,767.40	\$3,108.68
Hard Surface Flooring and Base	\$2,511.25	to	\$4,838.00	\$3,483.09
Paint	\$184.00	to	\$304.00	\$251.82
Architectural Lighting	\$2,475.38	to	\$3,527.41	\$3,074.77
Electrical	\$3,595.19	to	\$4,703.21	\$4,184.56
Plumbing	\$2,121.75	to	\$2,933.32	\$2,571.68
Life Safety	\$1,040.94	to	\$1,350.16	\$1,188.51
HVAC	\$517.50	to	\$1,086.75	\$845.25
Nesting Tables	\$640.81	to	\$832.32	\$736.56
Refrigerator / Freezer	\$9,000.00	to	\$12,000.00	\$10,466.67
Refrigerated Merchandiser	\$10,000.00	to	\$15,000.00	\$12,666.67
Undercounter Ice Maker	\$3,800.00	to	\$5,000.00	\$4,433.33
Microwave Oven	\$203.92	to	\$258.91	\$230.65
Espresso Machine / Coffee	\$13,000.00	to	\$19,000.00	\$16,000.00
Signage	\$357.59	to	\$464.46	\$411.02
Marketplace / Sundries Renovation Cost Su	btotal \$73,417.25	to	\$107,119.10	\$91,392.85
Marketplace / Sundries Renovation Cost P	er SF \$358.13	to	\$522.53	\$445.82

Prototype Hotel: 304 guestrooms, 9 stories (8 with guestrooms), 34 rooms/floor.

Other assumptions and allowances are listed in each section below.

### Public Restrooms Softgoods Renovation

Assume four restrooms totaling 1,440 SF. Each with 5 lavs; 7 fixtures. Ceiling 12' AFF.

	R.	ANGE		AVERAGE
Demolition	\$903.24	to	\$1,354.87	\$1,038.73
Artwork and Artifacts (Installed)	\$8,868.21	to	\$13,447.26	\$11,147.07
Framed Mirrors	\$4,034.37	to	\$5,282.64	\$4,641.63
Paint Drywall Ceiling	\$1,440.00	to	\$2,188.80	\$1,901.87
Paint Doors and Trim	\$640.00	to	\$1,080.00	\$792.17
Vinyl Wallcovering (LY 54")	\$4,269.85	to	\$5,892.46	\$4,932.83
Decorative Vanity Lighting	\$4,376.80	to	\$7,385.69	\$5,799.33
Public Restrooms Softgoods Renovation Cost Subtotal	\$24,532.48	to	\$36,631.72	\$30,253.63
Public Restrooms Softgoods Renovation Cost Per SF	\$17.04	to	\$25.44	\$21.01

### Public Restrooms - Add for a Full Renovation

	R	ANGE		AVERAGE
Additional Demolition	\$13,763.72	to	\$18,064.88	\$15,828.27
Toilet Partitions	\$25,090.11	to	\$57,380.40	\$36,298.94
Toilet Accessories	\$4,080.00	to	\$6,451.74	\$4,753.91
Replace Doors	\$6,720.00	to	\$9,000.00	\$7,596.47
Toilets / Urinals	\$13,510.00	to	\$39,412.80	\$22,337.50
Architectural Lighting	\$14,451.90	to	\$18,064.88	\$15,680.31
Tile Flooring	\$17,640.00	to	\$30,404.16	\$23,750.62
Tile Walls	\$8,820.00	to	\$16,992.00	\$12,233.29
Motion-sensing Flush Valves	\$18,272.36	to	\$23,324.00	\$20,577.67
Motion-sensing Faucets	\$13,500.00	to	\$17,820.00	\$15,534.24
Vanity Top, Sinks	\$16,380.00	to	\$22,424.28	\$19,753.33
Public Restrooms Full Renovation Additional Cost Subtotal	\$152,228.09	to	\$259,339.14	\$194,344.56
Public Restrooms Full Renovation Additional Cost Per SF	\$105.71	to	\$180.10	\$134.96

### **Restaurant Softgoods Renovation**

Assume a 140-seat restaurant area of approximately 50' x 60' (3,000 SF). Ceiling 12' AFF.

	R	ANGE		AVERAGE
Demolition	\$3,584.30	to	\$5,268.92	\$4,423.03
Artwork (Installed)	\$4,997.25	to	\$7,475.04	\$6,249.58
Carpet and Pad (80% of Floor Area)	\$14,311.05	to	\$16,901.42	\$15,587.99
Millwork Buffet, Host Station (Refinish)	\$5,376.45	to	\$8,656.09	\$7,035.98
Millwork Screen Walls (Refinish)	\$1,194.77	to	\$2,007.21	\$1,608.16
Millwork Running Trim (Refinish - Hardwood Crown, Chair, and Base)	\$726.00	to	\$1,147.12	\$909.03
Reupholster Banquettes	\$11,547.33	to	\$17,851.55	\$14,689.04
Paint Drywall Ceiling	\$2,760.00	to	\$4,560.00	\$3,777.23
Paint Doors and Trim	\$480.00	to	\$810.00	\$594.13
Vinyl Wallcovering (LY 54", 40% Openings)	\$2,932.73	to	\$4,048.28	\$3,388.53
Window Treatments (with Hardware and Installation)	\$2,908.99	to	\$4,363.48	\$3,636.06
Dining Chairs (With Arms)	\$10,660.99	to	\$13,931.70	\$12,292.18
Dining Chairs (No Arms)	\$57,382.95	to	\$73,694.85	\$65,490.35
Restaurant Softgoods Renovation Cost Subtotal	\$118,862.81	to	\$160,715.65	\$139,681.28
Restaurant Softgoods Renovation Cost Per SF	\$39.62	to	\$53.57	\$46.56
Restaurant Softgoods Renovation Cost Per Seat	\$849.02	to	\$1,147.97	\$997.72

Prototype Hotel: 304 guestrooms, 9 stories (8 with guestrooms), 34 rooms/floor Other assumptions and allowances are listed in each section below.

### Restaurant - Add for a Full Renovation

	RANGE			AVERAGE
Additional Demolition	\$14,214.00	to	\$18,692.10	\$16,296.42
Banquettes	\$2,687.95	to	\$4,762.31	\$3,735.43
Buffet Equipment	\$29,869.18	to	\$56,452.74	\$43,549.26
Decorative Lighting	\$11,993.45	to	\$18,429.38	\$15,260.12
Architectural Lighting	\$33,871.64	to	\$41,398.68	\$38,011.51
Electrical	\$30,108.13	to	\$37,635.16	\$32,667.32
Tile Flooring (20% of Floor Area)	\$7,350.00	to	\$12,668.40	\$9,896.09
HVAC	\$11,290.55	to	\$18,817.58	\$15,204.60
Life Safety	\$15,233.28	to	\$19,758.46	\$17,392.82
Millwork Buffet, Host Station (New, in Existing Location)	\$45,000.00	to	\$62,831.23	\$56,635.55
Millwork Screen Walls (New)	\$14,934.59	to	\$18,943.03	\$16,823.51
Millwork Running Trim (Hardwood Crown, Chair, and Base)	\$4,645.08	to	\$7,210.50	\$6,159.49
Articulated Drywall Ceiling (New)	\$32,430.00	to	\$48,955.50	\$38,664.80
Sound System	\$3,763.52	to	\$8,562.00	\$6,354.07
Tables	\$19,895.06	to	\$26,177.71	\$23,036.38
Communal Dining Tables, Chef's Table (6 Seats)	\$7,326.77	to	\$11,352.41	\$9,360.29
Communal Table Stools	\$5,346.94	to	\$8,020.40	\$6,683.67
Drywall Partitions	\$11,426.03	to	\$19,008.00	\$16,801.78
Restaurant Full Renovation Additional Cost Subtotal	\$301,386.16	to	\$439,675.59	\$372,533.11
Restaurant Full Renovation Additional Cost Per SF	\$100.46	to	\$146.56	\$124.18
Restaurant Full Renovation Additional Cost Per Seat	\$2,152.76	to	\$3,140.54	\$2,660.95

### Bar / Lounge Softgoods Renovation

Assume a 90-seat bar / lounge area of approximately 40' x 40' (1,600 SF). Ceiling 12' AFF.

	pp. e. n. n. (1,000 e. ). Coming 12 / 11 / 1	R	ANGE		AVERAGE	
Demolition		\$1,911.63	to	\$2,810.09	\$2,358.95	
Artwork, Accessories, and Mirrors (In	nstalled)	\$8,074.05	to	\$12,128.65	\$10,099.28	
Bar / Back Bar (Refinish)		\$1,792.15	to	\$2,885.36	\$2,345.33	
Carpet and Pad (60% of Floor Area)		\$5,328.09	to	\$6,421.53	\$5,838.03	
Millwork Running Trim (Refinish)		\$487.46	to	\$752.70	\$580.05	
Paint Drywall Ceiling		\$736.00	to	\$1,216.00	\$998.43	
Paint Doors and Trim		\$160.00	to	\$270.00	\$198.04	
Vinyl Wallcovering (LY 54")		\$3,558.21	to	\$4,910.39	\$4,110.69	
Reupholster Banquettes		\$7,698.22	to	\$11,901.03	\$9,792.69	
Dining Chairs (With Arms)		\$2,665.25	to	\$3,482.92	\$3,073.05	
Dining Chairs (No Arms)		\$31,150.74	to	\$40,005.78	\$35,551.91	
Bar Stools		\$7,500.56	to	\$11,229.00	\$9,364.78	
Seating Group		\$10,866.75	to	\$14,158.55	\$12,513.14	
Bar	/ Lounge Softgoods Renovation Cost Subtotal	\$81,929.12	to	\$112,172.00	\$96,824.37	
Ва	ar / Lounge Softgoods Renovation Cost Per SF	\$51.21	to	\$70.11	\$60.52	
Bar	/ Lounge Softgoods Renovation Cost Per Seat	\$910.32	to	\$1,246.36	\$1,075.83	

Prototype Hotel: 304 guestrooms, 9 stories (8 with guestrooms), 34 rooms/floor.

Other assumptions and allowances are listed in each section below.

### Bar / Lounge - Add for a Full Renovation

	R.	ANGE		AVERAGE
Additional Demolition	\$11,040.00	to	\$15,456.00	\$13,303.20
Bar Die and Top (New in Existing Location)	\$21,000.00	to	\$28,000.00	\$24,089.21
Back Bar (New in Existing Location)	\$25,000.00	to	\$45,000.00	\$32,390.44
Bar Equipment	\$41,816.85	to	\$57,079.99	\$49,260.24
Articulated Drywall Ceiling (New)	\$17,296.00	to	\$26,109.60	\$20,621.23
Banquettes	\$6,142.60	to	\$18,720.00	\$11,872.52
Communal Table	\$7,324.46	to	\$11,348.95	\$9,357.41
Communal Table Chairs	\$5,346.94	to	\$8,020.40	\$6,683.67
Decorative Lighting	\$6,539.36	to	\$10,248.78	\$8,442.77
Electrical	\$16,057.67	to	\$20,072.09	\$17,422.57
Tile Flooring (40% of Floor Area)	\$7,840.00	to	\$13,512.96	\$10,555.83
HVAC	\$6,021.63	to	\$10,036.04	\$8,109.12
Life Safety	\$8,124.42	to	\$10,537.85	\$9,276.17
Architectural Lighting	\$18,064.88	to	\$22,079.29	\$20,272.81
Millwork Running Trim (Stained Hardwood Crown, Chair, and Base)	\$5,161.39	to	\$5,702.40	\$5,446.91
Other Seating and Tables (Allowance)	\$2,831.70	to	\$4,255.87	\$3,543.61
Sound System	\$5,645.27	to	\$12,843.00	\$9,531.10
TVs - 50" LCD HD	\$4,297.39	to	\$4,845.43	\$4,577.08
Tables	\$9,132.23	to	\$10,133.72	\$9,635.80
Drywall Partitions	\$19,872.00	to	\$23,040.00	\$21,570.25
Bar / Lounge Full Renovation Additional Cost Subtotal	\$244,554.78	to	\$357,042.37	\$295,961.95
Bar / Lounge Full Renovation Additional Cost Per SF	\$152.85	to	\$223.15	\$184.98
Bar / Lounge Full Renovation Additional Cost Per Seat	\$2,717.28	to	\$3,967.14	\$3,288.47

### Kitchen

Assume a kitchen area of approximately 50' x 70' (3,500 SF), including banquet prep.

		RANGE			AVERAGE		
Selective Demolition		\$29,181.25	to	\$33,387.38	\$31,057.80		
Vinyl-coated Tile Ceiling (2' x 4' Tiles and New Grid)		\$15,820.00	to	\$29,610.00	\$22,663.37		
Fluorescent Lighting (2' x 4')		\$13,172.31	to	\$21,953.84	\$15,938.49		
Paint Door Frames and Trim		\$800.00	to	\$1,350.00	\$990.21		
Paint Walls		\$1,040.00	to	\$1,580.80	\$1,362.09		
Quarry Tile Flooring		\$50,312.50	to	\$54,397.88	\$52,608.13		
Replace Doors		\$7,765.99	to	\$17,537.50	\$13,478.70		
Kydex-paneled Walls		\$1,144.00	to	\$2,558.40	\$1,921.92		
Kitch	en Renovation Cost Subtotal	\$119,236.04	to	\$162,375.79	\$140,020.71		
Kito	chen Renovation Cost Per SF	\$28.39	to	\$38.66	\$33.34		

### Kitchen Equipment

		RANGE			AVERAGE
Select Kitchen Equipment		\$80,500.00	to	\$120,750.00	\$98,210.00
	Kitchen Equipment Cost Subtotal	\$80,500.00	to	\$120,750.00	\$98,210.00
	Kitchen Equipment Cost Per SF	\$19.17	to	\$28.75	\$23.38

Prototype Hotel: 304 guestrooms, 9 stories (8 with guestrooms), 34 rooms/floor Other assumptions and allowances are listed in each section below.

### Prefunction Softgoods Renovation

Assume prefunction areas are approximately 20' to 25'-wide (7,250 SF). Ceiling 12' AFF, coffered.

	RANGE			AVERAGE
Demolition	\$8,662.06	to	\$12,733.23	\$10,688.98
Paint Articulated Drywall Ceiling	\$7,250.00	to	\$11,020.00	\$9,495.36
Carpet and Pad	\$43,706.43	to	\$52,199.91	\$47,891.53
Paint Doors and Trim (Service Doors and Exits)	\$480.00	to	\$810.00	\$594.13
Millwork Running Trim (Refinish - Stained Hardwood Crown, Chair, and Base)	\$2,349.31	to	\$3,614.94	\$3,000.20
Protect / Remove / Reinstall All Light Fixtures	\$1,792.15	to	\$3,136.26	\$2,479.14
Vinyl Wallcovering (LY 54")	\$17,746.57	to	\$24,490.55	\$20,502.07
Window Treatments (with Hardware and Installation)	\$2,887.77	to	\$4,340.14	\$3,613.78
Seating Groups	\$54,333.77	to	\$70,797.74	\$62,565.72
Prefunction Softgoods Renovation Cost Subtotal	\$139,208.06	to	\$183,142.78	\$160,830.91
Prefunction Softgoods Renovation Cost Per SF	\$19.20	to	\$25.26	\$22.18

### Prefunction - Add for a Full Renovation

	RANGE			AVERAGE
Additional Demolition	\$33,350.00	to	\$43,771.88	\$39,186.25
Artwork, Accessories, and Mirrors (Allowance, Installed)	\$28,937.11	to	\$43,392.93	\$36,165.02
Articulated Drywall Ceiling (New)	\$78,372.50	to	\$93,753.38	\$86,453.11
Decorative Lighting	\$82,455.07	to	\$124,188.43	\$103,684.71
Electrical	\$64,965.46	to	\$86,404.06	\$75,316.62
HVAC	\$38,979.27	to	\$68,213.73	\$53,921.33
Life Safety	\$36,813.76	to	\$47,749.61	\$42,032.65
Architectural Lighting	\$64,965.46	to	\$104,594.38	\$85,018.13
Millwork Running Trim (Stained Hardwood Crown, Chair, and Base)	\$25,742.45	to	\$37,506.00	\$29,161.49
Portable Bars	\$22,854.00	to	\$34,308.00	\$28,580.00
Prefunction Full Renovation Additional Cost Subtotal	\$477,435.07	to	\$683,882.39	\$579,519.30
Prefunction Full Renovation Additional Cost Per SF	\$65.85	to	\$94.33	\$79.93

### **Ballroom Softgoods Renovation**

Assume a ballroom area of approximately 75' x 114' (8,550 SF) with 3 divisions. Ceiling 18' AFF, coffered.

	RANGE			AVERAGE
Demolition	\$10,215.26	to	\$15,016.43	\$12,605.63
Paint Articulated Drywall Ceiling	\$8,550.00	to	\$13,680.00	\$12,008.16
Carpet and Pad	\$43,613.69	to	\$52,089.14	\$47,789.90
Paint Doors and Trim	\$3,000.00	to	\$3,612.98	\$3,226.60
Millwork Running Trim (Refinish - Stained Hardwood Crown, Chair, and Base)	\$1,112.83	to	\$2,438.10	\$1,624.25
Protect / Remove / Reinstall All Light Fixtures	\$9,775.00	to	\$13,282.50	\$11,649.50
Vinyl Wallcovering (LY 54")	\$12,609.40	to	\$17,401.18	\$14,567.26
Operable Partition Wallcovering	\$3,441.07	to	\$4,458.48	\$3,862.86
Dalling and Coffine and Damassation Coat Contestal	<b>*</b> 00.047.05	4	£4.04.070.04	\$407.004.4F
Ballroom Softgoods Renovation Cost Subtotal Ballroom Softgoods Renovation Cost Per SF	\$92,317.25 \$10.80	to to	\$121,978.81 \$14.27	\$107,334.15 \$12.55

Prototype Hotel: 304 guestrooms, 9 stories (8 with guestrooms), 34 rooms/floor.

Other assumptions and allowances are listed in each section below.

Ballroom - Add for a Full Renovation				
	R	ANGE		AVERAGE
Additional Demolition	\$61,291.55	to	\$72,936.94	\$66,480.90
Artwork, Accessories, and Mirrors (Allowance, Installed)	\$3,854.25	to	\$5,781.91	\$4,817.90
Banquet Chairs	\$78,642.93	to	\$109,755.41	\$94,244.52
Articulated Drywall Ceiling (New)	\$98,985.06	to	\$154,586.14	\$123,403.15
Decorative Lighting	\$207,814.19	to	\$311,040.31	\$259,576.57
Electrical	\$76,614.43	to	\$101,897.20	\$88,821.67
HVAC	\$45,968.66	to	\$80,445.16	\$63,589.98
Life Safety	\$43,414.85	to	\$56,311.61	\$49,569.54
Architectural Lighting	\$76,614.43	to	\$123,349.24	\$100,262.76
Millwork Running Trim (Stained Hardwood Crown, Chair, and Base)	\$12,193.79	to	\$17,766.00	\$13,813.34
Operable Partitions (New, Manual)	\$74,250.00	to	\$111,375.00	\$94,000.23
Portable Bars	\$22,854.00	to	\$34,308.00	\$28,580.00
Tables (14" x 72", including Meeting Rooms)	\$35,168.84	to	\$38,351.54	\$36,760.19
Tables (72" rounds, including Meeting Rooms)	\$20,114.66	to	\$22,660.82	\$21,387.74
AV Infrastructure: Ceiling speakers and cabling; wall and floor input/output plates and cabling; control plates and cabling and processors; rack in AV room with audio processing and amplification; array of ceiling rigging points with CAT 6 AVnet cabling and power (power by others); retractable projection screens. Portable equipment by others.	\$84,892.50	to	\$148,562.40	\$127,338.75
Ballroom Full Renovation Additional Cost Subtotal	\$942,674.14	to	\$1,389,127.66	\$1,172,647.23
Ballroom Full Renovation Additional Cost Per SF	\$110.25	to	\$162.47	\$137.15

### Meeting Rooms Softgoods Renovation

Assume 7 meeting rooms with areas approximately 34' x 50' each (1,700 each; 11,900 SF total). Ceiling 12' AFF, coffered.

	RANGE			AVERAGE
Demolition	\$14,217.73	to	\$20,900.06	\$17,544.68
Carpet and Pad	\$60,702.09	to	\$72,498.34	\$66,514.60
Paint Articulated Drywall Ceiling	\$11,900.00	to	\$19,040.00	\$16,713.11
Paint Doors and Trim	\$3,150.00	to	\$3,793.62	\$3,387.92
Millwork Running Trim (Refinish - Stained Hardwood Crown, Chair, and Base)	\$3,880.80	to	\$8,290.80	\$5,632.14
Protect / Remove / Reinstall All Light Fixtures	\$3,220.00	to	\$5,071.50	\$4,194.05
Vinyl Wallcovering (LY 54")	\$26,152.84	to	\$36,091.34	\$30,213.57
Window Treatments (with Hardware and Installation)	\$40,547.60	to	\$60,784.27	\$50,664.69
Meeting Rooms Softgoods Renovation Cost Subtotal	\$163,771.05	to	\$226,469.93	\$194,864.77
Meeting Rooms Softgoods Renovation Cost Per SF	\$13.76	to	\$19.03	\$16.38

Prototype Hotel: 304 guestrooms, 9 stories (8 with guestrooms), 34 rooms/floor Other assumptions and allowances are listed in each section below.

Meeting Rooms - Add for a Full Renovation				
	R	RANGE		AVERAGE
Additional Demolition	\$85,306.36	to	\$101,514.57	\$92,528.97
Banquet Chairs	\$135,084.40	to	\$180,533.35	\$157,388.05
Artwork, Accessories, and Mirrors (Installed)	\$23,850.04	to	\$35,820.14	\$29,818.13
Articulated Drywall Ceiling (New)	\$137,768.68	to	\$215,154.98	\$171,754.09
Decorative Lighting	\$25,687.54	to	\$38,886.14	\$32,358.05
Electrical	\$119,428.91	to	\$149,286.14	\$129,580.37
HVAC	\$44,785.84	to	\$74,643.07	\$60,311.60
Life Safety	\$60,425.34	to	\$78,375.22	\$68,991.52
Architectural Lighting	\$134,357.52	to	\$164,214.75	\$150,779.00
Millwork Running Trim (Stained Hardwood Crown, Chair, and Base)	\$37,936.24	to	\$55,272.00	\$42,974.82
Millwork Serving Stations	\$36,225.00	to	\$59,167.50	\$49,668.50
AV Infrastructure: Ceiling speakers and cabling; input/output plates and cabling; control plates and cabling and processors; rack in AV room with audio processing and amplification; CAT 6 AVnet cabling; retractable projection screens built into ceiling; ceiling attachments for portable projectors. Portable equipment by others.	\$52,657.50	to	\$92,151.15	\$78,986.25
Martin Paras Fall Paras time A Little and Control	\$000 F40 00	4	<b>*</b> 4 045 040 04	<b>*</b> 4 005 400 05
Meeting Rooms Full Renovation Additional Cost Subtotal	\$893,513.39	to	\$1,245,019.01	\$1,065,139.35
Meeting Rooms Full Renovation Additional Cost Per SF	\$75.09	to	\$104.62	\$89.51

### **Board Room Softgoods Renovation**

Assume a single, 2-bay board room, approximately 26' x 28' (728 SF). Ceiling 12' AFF, coffered.

	RANGE			AVERAGE
Demolition	\$869.79	to	\$1,278.59	\$1,073.32
Carpet and Pad	\$3,713.54	to	\$4,435.19	\$4,069.13
Paint Articulated Drywall Ceiling	\$728.00	to	\$1,092.00	\$923.15
Paint Doors and Trim	\$300.00	to	\$361.30	\$320.26
Millwork Running Trim (Refinish - Stained Hardwood Crown, Chair, and Base)	\$317.95	to	\$696.60	\$464.07
Protect / Remove / Reinstall All Light Fixtures	\$115.00	to	\$241.50	\$186.30
Vinyl Wallcovering (LY 54")	\$2,401.79	to	\$3,314.51	\$2,774.72
Window Treatments (with Hardware and Installation)	\$1,454.49	to	\$2,181.21	\$1,818.03
Executive Chairs	\$7,968.70	to	\$10,319.78	\$9,140.77
Board Room Softgoods Renovation Cost Subtotal	\$17,869.26	to	\$23,920.68	\$20,769.74
Board Room Softgoods Renovation Cost Per SF	\$24.55	to	\$32.86	\$28.53

Prototype Hotel: 304 guestrooms, 9 stories (8 with guestrooms), 34 rooms/floor Other assumptions and allowances are listed in each section below.

Board Room - Add for a Full Renovation				
	RANGE			AVERAGE
Additional Demolition	\$5,218.74	to	\$6,210.30	\$5,660.60
Artwork, Accessories, and Mirrors (Installed)	\$1,006.33	to	\$1,517.53	\$1,259.86
Articulated Drywall Ceiling (New)	\$8,428.20	to	\$13,162.42	\$10,507.31
Decorative Lighting	\$2,831.72	to	\$4,696.73	\$3,779.04
Electrical	\$15,069.60	to	\$18,899.79	\$17,007.72
HVAC	\$2,739.84	to	\$4,566.40	\$3,689.65
Life Safety	\$3,696.61	to	\$4,794.72	\$4,220.66
Architectural Lighting	\$11,096.35	to	\$13,562.21	\$12,452.57
Millwork Running Trim (Stained Hardwood Crown, Chair, and Base)	\$3,483.94	to	\$5,076.00	\$3,946.67
Millwork Serving Stations	\$5,175.00	to	\$8,452.50	\$7,095.50
Board Room Conference Table	\$3,781.05	to	\$5,671.57	\$4,726.31
AV Infrastructure: Ceiling speakers and cabling; wall and floor input/output plates and cabling; control plates and cabling and processors; rack in AV room with audio processing and amplification; array of ceiling rigging points with CAT 6 AVnet cabling and power (power by others); retractable projection screens. Portable equipment by others.	\$12,279.75	to	\$21,489.83	\$18,419.63
Board Room Full Renovation Additional Cost Subtotal	\$74,807.13	to	\$108,100.00	\$92,765.50
Board Room Full Renovation Additional Cost Per SF	\$102.76	to	\$148.49	\$127.43

### **Exercise Facility Softgoods Renovation**

Assume a three-bay facility of approximately 28' x 39' (1,092 SF). Ceiling 12' AFF.

	RANGE			AVERAGE
Demolition	\$1,304.69	to	\$1,917.89	\$1,609.98
Artwork (Installed)	\$606.37	to	\$917.06	\$759.82
Clock	\$64.43	to	\$94.26	\$79.84
Hamper	\$369.19	to	\$475.28	\$422.24
Towel Caddy	\$406.32	to	\$521.96	\$463.97
Sport Flooring	\$19,490.11	to	\$21,294.00	\$20,387.22
Mirrors	\$2,484.00	to	\$3,960.00	\$3,329.88
Paint Drywall Ceiling	\$546.00	to	\$829.92	\$715.10
Paint Doors and Trim	\$320.00	to	\$540.00	\$381.06
Remove and Reinstall Exercise Equipment	\$2,090.84	to	\$4,453.49	\$3,316.08
Vinyl Wallcovering (LY 54")	\$2,322.13	to	\$3,389.36	\$2,752.23
Window Treatments (with Hardware and Installation)	\$486.95	to	\$739.45	\$613.55
Exercise Facility Softgoods Renovation Cost Subtotal	\$30,491.05	to	\$39,132.67	\$34,830.96
Exercise Facility Softgoods Renovation Cost Per SF	\$27.92	to	\$35.84	\$31.90

Prototype Hotel: 304 guestrooms, 9 stories (8 with guestrooms), 34 rooms/floor Other assumptions and allowances are listed in each section below.

Exercise Facility - Add for a Full Renovation					
	R	ANGE		AVERAGE	
Additional Demolition	\$7,828.11	to	\$9,315.46	\$8,490.89	
Articulated Drywall Ceiling (New)	\$12,642.30	to	\$14,755.65	\$13,993.62	
Exercise Equipment (Installed)	\$76,366.76	to	\$99,285.39	\$87,825.90	
Electrical	\$10,959.36	to	\$13,699.20	\$11,890.90	
HVAC	\$4,109.76	to	\$6,849.60	\$5,534.48	
Life Safety	\$5,544.91	to	\$7,192.08	\$6,330.99	
Architectural Lighting	\$12,329.28	to	\$15,069.12	\$13,836.19	
Millwork Lockers	\$8,960.75	to	\$11,416.00	\$10,120.87	
TVs and Mounts (42", including Programming Allowance)	\$4,739.41	to	\$5,304.12	\$5,024.25	
Water Fountain	\$1,433.72	to	\$2,258.11	\$1,849.50	
Sound System	\$1,881.76	to	\$4,281.00	\$3,177.03	
Exercise Facility Full Renovation Additional Cost Subtotal	\$146,796.14	to	\$189,425.71	\$168,074.62	
Exercise Facility Full Renovation Additional Cost Per SF	\$134,43	to	\$173.47	\$153.91	

### **Outdoor Pool**

Assume a 20' x 40' (800 SF) pool and a 15'-wide deck, approximately 2,700 SF surface.

		RANGE			AVERAGE	
ADA Lift		\$8,050.00	to	\$16,905.00	\$12,351.00	
Pool Furniture		\$49,169.00	to	\$73,762.00	\$61,465.33	
Pool Equipment		\$11,947.67	to	\$20,072.09	\$16,081.56	
Resurface Pool Bottom		\$9,200.00	to	\$15,200.00	\$11,128.00	
Resurface Pool Deck (Kool Deck)		\$17,550.00	to	\$31,725.00	\$24,025.87	
Signage (Life Safety, Pool Rules)		\$1,150.00	to	\$3,018.75	\$2,156.25	
	Outdoor Pool Renovation Cost Subtotal	\$97,066.67	to	\$160,682.84	\$127,208.02	
	Outdoor Pool Renovation Cost Per SF	\$27.73	to	\$45.91	\$36.35	

### **Indoor Pool**

Assume a 20' x 40' (800 SF) pool and a 12'-wide deck, approximately 2,016 SF surface.

		RANGE		AVERAGE
ADA Lift	\$8,050.00	to	\$16,905.00	\$12,351.00
Architectural Lighting	\$34,142.62	to	\$41,729.87	\$38,315.60
Drywall Ceiling (New, from Scaffolding)	\$16,793.28	to	\$24,192.00	\$19,492.95
Paint Doors and Trim	\$450.00	to	\$541.95	\$480.39
Pool Deck Tile	\$21,792.55	to	\$28,984.09	\$25,264.83
Pool Equipment	\$11,947.67	to	\$20,072.09	\$16,081.56
Pool Furniture	\$9,640.46	to	\$14,469.53	\$12,055.00
Pool Pak HVAC	\$76,507.20	to	\$92,504.16	\$84,111.55
Replace Doors (Storefront)	\$1,728.00	to	\$2,634.46	\$2,118.57
Resurface Pool Bottom	\$9,200.00	to	\$15,200.00	\$11,128.00
Paint Walls (Assume Two Walls are Storefront, Two are Drywall)	\$0.00	to	\$0.00	\$0.00
Wall Tile	\$13,524.00	to	\$26,054.40	\$18,757.72
Signage (Life Safety, Pool Rules)	\$1,150.00	to	\$3,018.75	\$2,156.25
Indoor Pool Renovation Cost Subtota	ıl \$204,925.78	to	\$286,306.29	\$242,313.42
Indoor Pool Renovation Cost Per St	F \$72.77	to	\$101.67	\$86.05

Prototype Hotel: 304 guestrooms, 9 stories (8 with guestrooms), 34 rooms/floor.

Other assumptions and allowances are listed in each section below.

Outdoor Amenities					
		RANGE			AVERAGE
Stamped Concrete at Arrivals		\$34,375.00	to	\$62,500.00	\$45,309.69
Outdoor Furniture		\$53,707.57	to	\$80,571.24	\$67,139.23
Fire Pit		\$9,775.00	to	\$12,500.00	\$10,950.57
Outdoor Lighting		\$11,350.29	to	\$37,007.91	\$24,845.18
Patio Landscaping		\$13,739.82	to	\$24,462.85	\$19,229.78
	Outdoor Amenities Renovation Cost Subtotal	\$122.947.68	to	\$217.042.00	\$167.474.44

### **Outdoor Parking**

Assume 486 spaces, 9' x 19', and 25'-wide aisles (1.6 spaces per room to accommodate meeting attendance).

		RANGE			AVERAGE
Clean and Seal Asphalt		\$28,540.35	to	\$77,557.99	\$44,977.05
Stripe Spaces		\$7,290.00	to	\$19,440.00	\$14,169.13
Pavement Resurfacing		\$146,638.35	to	\$413,343.00	\$311,612.95
	Outdoor Parking Renovation Cost Subtotal	\$182,468.70	to	\$510,340.99	\$370,759.12
	Outdoor Parking Renovation Cost Per Space	\$375.45	to	\$1,050.08	\$762.88

#### **Structured Parking**

Typically, hotels in this market segment do not have structured parking.

Landscaping					
		RANGE			AVERAGE
Landscaping Allowance		\$47,790.68	to	\$75,270.32	\$61,649.98
	Landscaping Renovation Cost Subtotal	\$47,790,68	to	\$75,270,32	\$61,649,98

Prototype Hotel: 304 guestrooms, 9 stories (8 with guestrooms), 34 rooms/floor Other assumptions and allowances are listed in each section below.

Common Additives				
	R	ANGE		AVERAGE
New RFID Key System	\$345.00	to	\$483.00	\$424.35
Elevator Cab Finishes	\$14,934.59	to	\$21,201.14	\$18,027.84
Elevator Modernization				
Traction, per Cab	\$237,639.16	to	\$299,425.34	\$266,631.14
Electronic Signage Boards				
Basic System - One Lobby Screen (42" diag.)	\$17,921.51	to	\$25,842.81	\$21,847.51
Additional Lobby / Prefunction Screens	\$5,973.84	to	\$8,614.27	\$7,282.50
Additional Meeting Room Door Screen (18" diag.)	\$5,800.59	to	\$8,432.37	\$7,107.53
Two-Pipe Horizontal Fan Coil Unit Direct Replacement , NIC Finishes	\$2,365.57	to	\$4,600.00	\$3,496.52
Four-Pipe Vertical Fan Coil Unit Direct Replacement with Drywall Repair	\$3,058.46	to	\$5,495.93	\$4,487.38
Laundry Equipment (Direct Equipment Replacement with Access)				
75# Washer	\$23,895.34	to	\$32,617.14	\$28,148.71
125# Dryer	\$35,843.01	to	\$45,162.19	\$40,215.86
Ironer / Folder	\$119,476.70	to	\$135,486.58	\$126,024.02
Porte Cochere - Re-image: Demolish and Replace	\$29,869.18	to	\$68,997.79	\$50,239.95
Guestroom ADA Modifications				
Bathtub Room	\$22,425.00	to	\$27,600.00	\$24,479.63
Roll-in Shower Room	\$24,150.00	to	\$29,900.00	\$27,260.28
Exterior Signage - Monument - New Graphics on Existing Sign	\$17,921.51	to	\$23,835.60	\$20,777.00
Exterior Signage - New Exterior Brand Sign in Existing Location	\$47,790.68	to	\$57,707.25	\$52,283.00
Power-operated, Bi-parting Entrance Doors (Inner and Outer at a Vestibule)	\$22,000.00	to	\$35,640.00	\$31,686.58
Fireplace - Natural Gas with Stone Hearth and Surrounding Wall (Public Area)	\$12,075.00	to	\$25,000.00	\$17,451.95
Add Screening for Buffet in Restaurant	\$12,075.00	to	\$57,500.00	\$28,765.00
Replace Guestroom Entry Door and Hardware	\$676.00	to	\$1,265.00	\$944.46
Replace Guestroom Connecting Doors and Hardware	\$1,663.00	to	\$2,530.00	\$2,066.19
Replace Corridor Service Doors and Hardware	\$1,380.00	to	\$1,811.25	\$1,587.00
Replace Guestroom Closet Door with Pair of Swing Doors and Hardware	\$517.50	to	\$891.00	\$734.96
Replace Guestroom Bath Door with Barn Door and Hardware	\$1,092.50	to	\$1,280.00	\$1,200.87
Incremental Add for LVT in Guestroom Instead of Carpet	\$1,146.05	to	\$2,848.83	\$1,800.62





Prototype Hotel: 192 guestrooms, 25 suites, 7 stories (6 with guestrooms), 31 bays/floor Other assumptions and allowances are listed in each section below.

### **Guestroom Softgoods Renovation**

Assume guestroom area of approximately 15' x 24' and 7' x 8' entry / closet area (472 SF). Ceilings 9' AFF. Painted drywall.

	RANGE			AVERAGE	
Demolition	\$395.31	to	\$589.67	\$484.50	
FF&E Installation	\$178.25	to	\$292.42	\$226.81	
Artwork, Mirrors and Accessories (Installed Package)	\$911.45	to	\$1,401.04	\$1,145.16	
Full-height Framed Dressing Mirror	\$221.89	to	\$314.89	\$259.08	
Bed Skirt or Box Spring Cover	\$176.64	to	\$210.06	\$193.08	
Decorative Pillow	\$109.75	to	\$142.65	\$126.21	
Carpet and Pad	\$901.31	to	\$1,078.65	\$988.78	
Desk Lamp	\$158.07	to	\$197.33	\$177.88	
Floor Lamp	\$286.44	to	\$382.98	\$334.54	
End Table Lamp	\$284.32	to	\$362.83	\$323.57	
Nightstand or Bracket Lamp (2)	\$404.20	to	\$539.47	\$472.10	
Welcome Light (in Existing Location)	\$228.68	to	\$329.53	\$274.25	
Desk Chair (including Fabric)	\$341.61	to	\$451.94	\$397.13	
Lounge Chair (including Fabric)	\$709.74	to	\$930.41	\$820.08	
Ottoman (including Fabric)	\$291.75	to	\$390.41	\$340.90	
Sleeper Sofa (including Fabric; Assumes King Rooms Only)	\$536.28	to	\$693.30	\$614.79	
Paint Textured or Drywall Ceiling	\$322.59	to	\$451.62	\$398.89	
Paint Trim (Base and Crown)	\$404.81	to	\$631.07	\$508.26	
Paint Entry Doors, Closet Doors, Frames, and Grilles	\$160.00	to	\$270.00	\$194.96	
Vinyl Wallcovering (LY 54")	\$1,582.65	to	\$2,017.85	\$1,767.46	
Window Treatments (Sheer, Blackout, Hardware, Installed)	\$576.07	to	\$873.12	\$724.59	
Guestroom Softgoods Renovation Cost Per Key	\$9,181.83	to	\$12,551.25	\$10,773.01	

### **Guestroom - Add for a Full Renovation**

	RANGE			AVERAGE	
Additional Demolition	\$57.50	to	\$150.00	\$107.80	
Casegoods Installation	\$677.50	to	\$869.10	\$802.82	
Bedsets (Box Spring, Mattress, and Frame)	\$878.53	to	\$1,134.45	\$1,006.49	
Headboard	\$1,168.05	to	\$1,764.81	\$1,466.16	
Nightstands	\$730.43	to	\$938.90	\$834.93	
Dresser	\$1,559.52	to	\$2,027.38	\$1,793.63	
Desk	\$1,221.10	to	\$1,597.72	\$1,409.23	
Side Table	\$326.76	to	\$416.93	\$372.02	
Coffee Table	\$327.82	to	\$427.54	\$377.86	
Closet Shelf Unit	\$1,767.83	to	\$2,421.34	\$2,050.07	
Refrigerator Cabinet / Welcome Center	\$1,475.97	to	\$1,933.17	\$1,697.92	
Mini Refrigerator	\$254.62	to	\$275.83	\$265.23	
Crown Molding	\$724.03	to	\$1,079.69	\$894.18	
Drapery Valance - Painted Wood	\$242.31	to	\$334.53	\$265.62	
Wood Base	\$757.50	to	\$1,810.07	\$1,011.05	
Entry Area Hard Surface Flooring	\$790.02	to	\$1,127.00	\$994.32	
TV and Mount (HD LCD, including Programming Allowance)	\$1,336.16	to	\$1,502.66	\$1,414.06	
Guestroom Full Renovation Additional Cost Per Key	\$14,295.65	to	\$19,811.11	\$16,763.37	

Prototype Hotel: 192 guestrooms, 25 suites, 7 stories (6 with guestrooms), 31 bays/floor Other assumptions and allowances are listed in each section below.

### **Guest Bathroom Softgoods Renovation**

Assume guest bathroom area of 8' x 8'. Ceilings 9' AFF. Painted drywall.

		RANGE			AVERAGE	
Demolition		\$96.00	to	\$200.00	\$141.00	
Artwork (Installed)		\$143.93	to	\$224.30	\$184.25	
Lighted Mirror		\$575.88	to	\$786.68	\$675.78	
Makeup Mirror		\$212.92	to	\$277.55	\$241.17	
Night Light		\$75.00	to	\$101.56	\$84.94	
Paint Ceiling		\$32.00	to	\$48.64	\$41.91	
Vinyl Wallcovering (LY 54")		\$270.90	to	\$387.10	\$317.94	
Curved Shower Rod		\$54.00	to	\$112.00	\$83.77	
Paint Door and Trim		\$80.00	to	\$135.00	\$97.48	
Regrout Floor Tile		\$182.40	to	\$416.00	\$290.67	
Regrout Wall Tile		\$199.50	to	\$455.00	\$317.92	
Guest Bathroom Soft	goods Renovation Cost Per Key	\$1,922.53	to	\$3,143.83	\$2,476.83	

### **Guest Bathroom - Add for a Full Renovation**

	RANGE			AVERAGE
Additional Demolition	\$621.50	to	\$1,200.00	\$851.99
Architectural Lighting	\$450.00	to	\$595.70	\$493.96
Replace Bathroom Door and Hardware	\$675.00	to	\$795.74	\$737.02
Electrical Upgrades (Add One GFI Outlet)	\$110.00	to	\$178.00	\$143.20
Tub-to-Shower Conversion (New Pan, Tile Surround, Valve, and Shower Head)	\$3,277.50	to	\$4,815.92	\$4,147.88
Shower Valve and Head, Tub Diverter, Tub Drain	\$550.00	to	\$834.25	\$641.25
Tub Surround (Tile)	\$1,237.94	to	\$1,550.00	\$1,379.74
Lavatory	\$433.70	to	\$624.00	\$507.12
Faucet (and Connections)	\$287.50	to	\$1,250.00	\$665.01
Vanity Top	\$607.57	to	\$914.92	\$763.25
Vanity Base	\$417.82	to	\$642.26	\$530.86
Toilet Accessories	\$410.53	to	\$460.50	\$441.24
Tile Flooring	\$662.40	to	\$798.11	\$740.14
Toilet and Seat	\$460.00	to	\$830.00	\$646.85
Guest Bathroom Full Renovation Additional Cost Per Key	\$10,201.46	to	\$15,489.40	\$12,689.52

|福福

Prototype Hotel: 192 guestrooms, 25 suites, 7 stories (6 with guestrooms), 31 bays/floor Other assumptions and allowances are listed in each section below.

### Corridors

**福福** 

Per room with each unit 15' long and half of a 6'-wide corridor; 31 bays per floor.

	R.	ANGE		AVERAGE
Demolition	\$45.16	to	\$94.00	\$62.39
Artwork (Installed)	\$17.64	to	\$26.88	\$22.18
Carpet and Pad	\$216.44	to	\$287.47	\$254.23
Millwork Base	\$108.00	to	\$154.98	\$137.27
Ceiling-mounted Lighting	\$155.26	to	\$213.05	\$185.44
Sconces	\$253.08	to	\$348.08	\$303.06
Elevator Lobby Furniture (Allowance)	\$79.05	to	\$118.86	\$98.96
Vending Area Floor Tile	\$29.13	to	\$43.59	\$37.71
Ice Machine	\$248.96	to	\$275.90	\$262.47
Millwork (Allowance for Elevator Lobby)	\$85.85	to	\$165.48	\$109.13
Paint Ceiling	\$20.70	to	\$45.00	\$32.11
Signage Package (Room Numbers, Wayfinding, Complete)	\$189.75	to	\$223.39	\$205.22
Vinyl Wallcovering (LY 54")	\$211.79	to	\$300.98	\$247.96
Window Treatments (with Hardware and Installation)	\$28.95	to	\$43.43	\$36.18
Corridors Renovation Cost Per Key	\$1,689.77	to	\$2,341.09	\$1,994.32

### **Lobby Softgoods Renovation**

Assume a 4,800 SF area. Ceiling 12' AFF.

Millwork Screen Walls (Refinish)	\$3,584.30	to	\$4,767.12	\$4,155.40
Paint Drywall Ceiling	\$4,416.00	to	\$9,600.00	\$6,850.74
Paint Doors and Trim	\$800.00	to	\$1,350.00	\$974.78
Vinyl Wallcovering (LY 54", 40% Openings)	\$3,637.43	to	\$4,749.33	\$4,100.46
Window Treatments (with Hardware and Installation)	\$5,646.11	to	\$8,469.16	\$7,057.81
Seating Groups	\$49,223.07	to	\$63,961.29	\$56,590.70
Lobby Softgoods Renovation Cost Subtota	ıl \$97,594.13	to	\$136,077.57	\$116,528.85
Lobby Softgoods Renovation Cost Per S	F \$20.33	to	\$28.35	\$24.28

Prototype Hotel: 192 guestrooms, 25 suites, 7 stories (6 with guestrooms), 31 bays/floor.

Other assumptions and allowances are listed in each section below.

Lobby - Add for a Full Renovation				
	RANGE			AVERAGE
Additional Demolition	\$45,879.05	to	\$52,990.31	\$48,907.07
Decorative Lighting	\$27,919.36	to	\$40,059.01	\$33,928.43
Electrical	\$56,800.80	to	\$71,696.52	\$63,986.18
Hard Surface Flooring	\$88,320.00	to	\$113,280.00	\$102,141.79
HVAC	\$25,806.97	to	\$45,162.19	\$35,699.64
Life Safety	\$24,373.25	to	\$31,613.54	\$27,828.51
Architectural Lighting	\$57,348.82	to	\$90,324.39	\$73,979.97
Front Desk (New Pods, in Existing Location)	\$32,076.00	to	\$62,790.00	\$47,723.20
Front Desk Equipment	\$9,558.14	to	\$11,541.45	\$10,456.60
Concierge Desk	\$9,200.00	to	\$11,960.00	\$10,401.99
Bell Stand	\$8,050.00	to	\$10,505.25	\$9,366.75
Millwork Running Trim (Stained Hardwood Crown and Base)	\$12,075.00	to	\$22,400.00	\$17,564.42
Millwork Screen Walls (New)	\$40,024.69	to	\$59,589.00	\$49,791.92
Articulated Drywall Ceiling (New)	\$55,570.56	to	\$80,508.00	\$65,169.92
Sound System	\$7,527.03	to	\$13,172.31	\$10,412.39
Drywall Partitions	\$14,904.00	to	\$17,280.00	\$16,177.68
Business Center (Millwork / Finishes / Seating)	\$19,894.87	to	\$30,287.49	\$25,015.23
Lobby Full Renovation Additional Cost Subtotal	\$535,328.54	to	\$765,159.44	\$648,551.70
Lobby Full Renovation Additional Cost Per SF	\$111.53	to	\$159.41	\$135.11

### Marketplace / Sundries Shop

Assume a 205 SF space with display millwork, refrigeration, and coffee offering.

			AVERAGE	
Demolition	\$1,863.60	to	\$2,784.80	\$2,367.76
Drywall Partitions	\$3,519.00	to	\$4,080.00	\$3,819.73
Articulated Drywall Ceiling (New)	\$2,373.33	to	\$3,438.36	\$2,783.30
Millwork - Display Millwork and Hard Surface Top - 8' Tall	\$13,775.00	to	\$21,750.00	\$18,768.80
Millwork - Island Cabinets and Hard Surface Top	\$2,438.00	to	\$3,767.40	\$3,108.68
Hard Surface Flooring and Base	\$4,100.00	to	\$4,838.00	\$4,427.91
Paint	\$184.00	to	\$304.00	\$251.82
Architectural Lighting	\$2,475.38	to	\$3,527.41	\$3,074.77
Electrical	\$3,595.19	to	\$4,703.21	\$4,184.56
Plumbing	\$2,121.75	to	\$2,933.32	\$2,571.68
Life Safety	\$1,040.94	to	\$1,350.16	\$1,188.51
HVAC	\$517.50	to	\$1,086.75	\$845.25
Nesting Tables	\$778.08	to	\$1,010.62	\$894.35
Refrigerator / Freezer	\$9,000.00	to	\$12,000.00	\$10,466.67
Refrigerated Merchandiser	\$10,000.00	to	\$15,000.00	\$12,666.67
Undercounter Ice Maker	\$3,800.00	to	\$5,000.00	\$4,433.33
Microwave Oven	\$284.76	to	\$369.86	\$327.31
Espresso Machine / Coffee	\$13,000.00	to	\$19,000.00	\$16,000.00
Signage	\$446.99	to	\$580.57	\$513.78
Marketplace / Sundries Renovation Cost Su	btotal \$75,313.52	to	\$107,524.46	\$92,694.87
Marketplace / Sundries Renovation Cost F	Per SF \$367.38	to	\$524.51	\$452.17

一次

daye.

Prototype Hotel: 192 guestrooms, 25 suites, 7 stories (6 with guestrooms), 31 bays/floor Other assumptions and allowances are listed in each section below.

### **Public Restrooms Softgoods Renovation**

**福福** 

Assume four restrooms, totaling 1,440 SF. Each with 5 lavs and 7 fixtures. Ceiling 12' AFF.

	RANGE			AVERAGE
Demolition	\$903.24	to	\$1,354.87	\$1,038.73
Artwork and Artifacts (Installed)	\$10,412.88	to	\$15,798.22	\$13,096.30
Backlit Mirror	\$5,758.83	to	\$7,866.78	\$6,757.80
Paint Drywall Ceiling	\$1,440.00	to	\$2,188.80	\$1,901.87
Paint Doors and Trim	\$640.00	to	\$1,080.00	\$792.17
Vinyl Wallcovering (LY 54")	\$5,754.87	to	\$7,527.82	\$6,493.02
Decorative Vanity Lighting	\$5,055.78	to	\$8,361.72	\$6,626.83
Public Restrooms Softgoods Renovation Cost Subtotal	\$29,965.61	to	\$44,178.19	\$36,706.72
Public Restrooms Softgoods Renovation Cost Per SF	\$20.81	to	\$30.68	\$25.49

### Public Restrooms - Add for a Full Renovation

	R	ANGE		AVERAGE
Additional Demolition	\$13,763.72	to	\$18,064.88	\$15,828.27
Toilet Partitions	\$36,798.82	to	\$54,445.53	\$45,676.82
Toilet Accessories	\$4,926.37	to	\$9,462.55	\$7,400.89
Replace Doors	\$6,720.00	to	\$9,000.00	\$7,596.47
Toilets / Urinals	\$13,510.00	to	\$39,412.80	\$22,337.50
Architectural Lighting	\$14,451.90	to	\$18,064.88	\$15,680.31
Tile Flooring	\$20,314.80	to	\$33,984.00	\$27,019.42
Tile Walls	\$10,157.40	to	\$17,204.64	\$13,910.22
Motion-sensing Flush Valves	\$18,272.36	to	\$23,324.00	\$20,577.67
Motion-sensing Faucets	\$13,500.00	to	\$17,820.00	\$15,534.24
Vanity Top, Sinks	\$16,380.00	to	\$27,500.00	\$23,761.22
Millwork Vanity Base	\$8,502.00	to	\$22,700.57	\$15,348.91
Public Restrooms Full Renovation Additional Cost Subtotal	\$177,297.37	to	\$290,983.86	\$230,671.94
Public Restrooms Full Renovation Additional Cost Per SF	\$123.12	to	\$202.07	\$160.19

### **Restaurant Softgoods Renovation**

Assume a 195-seat restaurant area of approximately 60' x 76' (4,560 SF). Ceiling 12' AFF.

	R	ANGE		AVERAGE
Demolition	\$8,172.21	to	\$10,869.03	\$9,474.31
Artwork (Installed)	\$7,933.42	to	\$11,980.69	\$9,982.13
Carpet and Pad (80% of Floor Area)	\$24,446.71	to	\$28,645.10	\$26,518.91
Millwork Buffet, Host Station (Refinish)	\$6,093.31	to	\$9,408.79	\$7,760.01
Millwork Screen Walls (Refinish)	\$2,389.53	to	\$5,018.02	\$3,751.57
Millwork Running Trim (Refinish - Hardwood Crown, Chair, and Base)	\$1,379.04	to	\$2,047.35	\$1,674.18
Reupholster Banquettes	\$12,535.62	to	\$18,985.48	\$15,760.55
Paint Drywall Ceiling	\$4,195.20	to	\$6,931.20	\$5,741.39
Paint Doors and Trim	\$800.00	to	\$1,350.00	\$990.21
Vinyl Wallcovering (LY 54", 40% Openings)	\$4,834.66	to	\$6,334.75	\$5,458.63
Window Treatments (with Hardware and Installation)	\$3,926.39	to	\$5,890.12	\$4,908.43
Dining Chairs (With Arms)	\$90,115.99	to	\$118,334.13	\$104,194.71
Dining Chairs (No Arms)	\$9,778.82	to	\$12,629.24	\$11,207.50
Restaurant Softgoods Renovation Cost Subtotal	\$176,600.89	to	\$238,423.90	\$207,422.53
Restaurant Softgoods Renovation Cost Per SF	\$38.73	to	\$52.29	\$45.49
Restaurant Softgoods Renovation Cost Per Seat	\$905.65	to	\$1,222.69	\$1,063.71

Prototype Hotel: 192 guestrooms, 25 suites, 7 stories (6 with guestrooms), 31 bays/floor Other assumptions and allowances are listed in each section below.

### Restaurant - Add for a Full Renovation

	RANGE			AVERAGE	
Additional Demolition	\$21,605.28	to	\$28,411.99	\$24,770.56	
Banquettes	\$2,984.43	to	\$5,256.46	\$4,141.90	
Buffet Equipment	\$35,843.01	to	\$67,743.29	\$52,259.11	
Decorative Lighting	\$18,008.75	to	\$27,798.39	\$23,107.69	
Architectural Lighting	\$62,925.99	to	\$72,078.86	\$67,044.78	
Electrical	\$45,764.36	to	\$57,205.44	\$49,654.33	
Tile Flooring (20% of Floor Area)	\$18,240.00	to	\$25,171.20	\$20,739.92	
HVAC	\$34,086.00	to	\$49,033.24	\$44,104.25	
Life Safety	\$23,154.58	to	\$30,032.86	\$26,437.09	
Millwork Buffet, Host Station (New, in Existing Location)	\$54,600.00	to	\$91,453.44	\$70,159.33	
Millwork Screen Walls (New)	\$29,869.18	to	\$35,627.95	\$32,442.70	
Millwork Running Trim (Hardwood Crown, Chair, and Base)	\$8,774.37	to	\$12,784.00	\$9,939.76	
Articulated Drywall Ceiling (New)	\$49,293.60	to	\$74,412.36	\$58,770.50	
Sound System	\$5,645.27	to	\$12,843.00	\$9,531.10	
Tables	\$27,997.15	to	\$36,961.76	\$32,479.45	
Communal Dining Tables, Chef's Table (6 Seats)	\$8,336.75	to	\$12,867.37	\$10,622.76	
Communal Table Stools	\$5,881.63	to	\$8,822.44	\$7,354.16	
Drywall Partitions	\$14,126.73	to	\$23,500.80	\$20,773.11	
Restaurant Full Renovation Additional Cost Subtotal	\$467,137.08	to	\$672,004.85	\$564,332.50	
Restaurant Full Renovation Additional Cost Per SF	\$102.44	to	\$147.37	\$123.76	
Restaurant Full Renovation Additional Cost Per Seat	\$2,395.57	to	\$3,446.18	\$2,894.01	

### Bar / Lounge Softgoods Renovation

Assume a 70-seat bar / lounge area of approximately 30' x 40' (1,200 SF). Ceiling 12' AFF.

The same and search and the same and the sam	(1,200 01.7). Coming 12.7 ii 1	RANGE			AVERAGE
Demolition		\$2,150.58	to	\$2,860.27	\$2,493.24
Artwork, Accessories, and Mirrors (Installed	)	\$10,119.46	to	\$15,185.10	\$12,650.04
Bar / Back Bar (Refinish)		\$2,538.88	to	\$3,920.33	\$3,233.34
Carpet and Pad (60% of Floor Area)		\$4,825.01	to	\$5,726.33	\$5,248.53
Millwork Running Trim (Refinish)		\$709.80	to	\$1,053.78	\$861.71
Paint Drywall Ceiling		\$552.00	to	\$912.00	\$748.82
Paint Doors and Trim		\$160.00	to	\$270.00	\$198.04
Vinyl Wallcovering (LY 54")		\$4,196.26	to	\$5,489.03	\$4,734.49
Reupholster Banquettes		\$9,527.07	to	\$14,428.96	\$11,978.01
Dining Chairs (With Arms)		\$3,089.69	to	\$4,057.17	\$3,572.39
Dining Chairs (No Arms)		\$27,380.70	to	\$35,361.88	\$31,381.00
Bar Stools		\$8,199.64	to	\$12,379.57	\$10,292.03
Seating Group		\$14,487.65	to	\$18,826.08	\$16,657.87
Bar / Lour	nge Softgoods Renovation Cost Subtotal	\$87,936.74	to	\$120,470.51	\$104,049.52
Bar / Lor	unge Softgoods Renovation Cost Per SF	\$73.28	to	\$100.39	\$86.71
Bar / Lour	nge Softgoods Renovation Cost Per Seat	\$1,256.24	to	\$1,721.01	\$1,486.42

Prototype Hotel: 192 guestrooms, 25 suites, 7 stories (6 with guestrooms), 31 bays/floor Other assumptions and allowances are listed in each section below.

### Bar / Lounge - Add for a Full Renovation

**福福** 

	RANGE			AVERAGE
Additional Demolition	\$8,280.00	to	\$11,592.00	\$9,977.40
Bar Die and Top (New in Existing Location)	\$28,207.58	to	\$41,016.44	\$34,344.61
Back Bar (New in Existing Location)	\$31,250.00	to	\$56,250.00	\$41,767.85
Bar Equipment	\$47,790.68	to	\$65,234.28	\$56,297.42
Articulated Drywall Ceiling (New)	\$12,972.00	to	\$19,582.20	\$15,465.92
Banquettes	\$8,190.13	to	\$24,960.00	\$17,348.03
Communal Table	\$8,531.21	to	\$13,159.07	\$10,865.84
Communal Table Chairs	\$5,881.63	to	\$8,822.44	\$7,354.16
Decorative Lighting	\$8,368.35	to	\$13,323.47	\$11,049.86
Electrical	\$12,043.25	to	\$15,054.06	\$13,066.93
Tile Flooring (40% of Floor Area)	\$9,600.00	to	\$13,248.00	\$11,260.03
HVAC	\$5,734.88	to	\$12,645.41	\$10,839.36
Life Safety	\$6,093.31	to	\$7,903.38	\$6,957.13
Architectural Lighting	\$16,559.47	to	\$18,968.12	\$17,643.36
Millwork Running Trim (Stained Hardwood Crown, Chair, and Base)	\$4,516.22	to	\$4,989.60	\$4,766.05
Other Seating and Tables (Allowance)	\$3,959.38	to	\$5,939.07	\$4,949.40
Sound System	\$8,467.91	to	\$19,264.50	\$14,296.66
TVs - 50" LCD HD	\$4,297.39	to	\$4,845.43	\$4,577.08
Tables	\$8,338.67	to	\$9,115.25	\$8,729.09
Drywall Partitions	\$17,388.00	to	\$20,160.00	\$18,873.96
Bar / Lounge Full Renovation Additional Cost Subtotal	\$256,470.08	to	\$386,072.74	\$320,430.13
Bar / Lounge Full Renovation Additional Cost Per SF	\$213.73	to	\$321.73	\$267.03
Bar / Lounge Full Renovation Additional Cost Per Seat	\$3,663.86	to	\$5,515.32	\$4,577.57

### Kitchen

Assume a kitchen area of approximately 60' x 70' (4,200 SF).

		RANGE		AVERAGE
Selective Demolition	\$35,017.50	to	\$40,064.85	\$37,269.36
Vinyl-coated Tile Ceiling (2' x 4' Tiles and New Grid)	\$18,984.00	to	\$35,532.00	\$27,196.04
Fluorescent Lighting (2' x 4')	\$15,806.77	to	\$26,344.61	\$19,126.19
Paint Door Frames and Trim	\$1,120.00	to	\$1,890.00	\$1,386.30
Paint Walls	\$1,120.00	to	\$1,702.40	\$1,466.87
Quarry Tile Flooring	\$60,375.00	to	\$65,277.45	\$63,129.76
Replace Doors	\$10,872.38	to	\$24,552.50	\$18,870.18
Kydex-paneled Walls	\$1,540.00	to	\$3,444.00	\$2,587.20
Kitchen Renovation Cost Sul	***************************************	to	\$198,807.81	\$171,031.89
Kitchen Renovation Cost P	er SF \$20.12	to	\$27.61	\$23.75

Prototype Hotel: 192 guestrooms, 25 suites, 7 stories (6 with guestrooms), 31 bays/floor Other assumptions and allowances are listed in each section below.

### Kitchen Equipment

		RANGE			AVERAGE
Select Kitchen Equipment		\$151,795.15	to	\$200,187.44	\$175,074.45
	Kitchen Equipment Cost Subtotal	\$151,795.15	to	\$200,187.44	\$175,074.45
	Kitchen Equipment Cost Per SF	\$21.08	to	\$27.80	\$24.32

### **Prefunction Softgoods Renovation**

Assume prefunction areas are approximately 20' to 25'- wide (6,250 SF). Ceiling 12' AFF, coffered.

	R.	ANGE		AVERAGE
Demolition	\$11,200.94	to	\$14,897.25	\$12,985.62
Paint Articulated Drywall Ceiling	\$6,250.00	to	\$9,500.00	\$8,185.65
Carpet and Pad	\$39,881.23	to	\$47,423.52	\$43,597.64
Paint Doors and Trim (Service Doors and Exits)	\$480.00	to	\$810.00	\$594.13
Millwork Running Trim (Refinish - Stained Hardwood Crown, Chair, and Base)	\$3,817.28	to	\$5,611.40	\$4,710.28
Protect / Remove / Reinstall All Light Fixtures	\$896.08	to	\$1,693.58	\$1,306.48
Vinyl Wallcovering (LY 54")	\$21,281.05	to	\$27,837.24	\$24,010.64
Window Treatments (with Hardware and Installation)	\$4,952.28	to	\$7,435.85	\$6,193.89
Seating Groups	\$57,910.59	to	\$75,340.33	\$66,630.15
Prefunction Softgoods Renovation Cost Subtotal	\$146,669.44	to	\$190,549.18	\$168,214.47
Prefunction Softgoods Renovation Cost Per SF	\$23.47	to	\$30.49	\$26.91

### **Prefunction - Add for a Full Renovation**

	R	ANGE		AVERAGE
Additional Demolition	\$28,750.00	to	\$37,734.38	\$33,781.25
Artwork, Accessories, and Mirrors (Allowance, Installed)	\$45,445.77	to	\$68,182.98	\$56,814.38
Articulated Drywall Ceiling (New)	\$67,562.50	to	\$80,821.88	\$75,966.04
Decorative Lighting	\$101,264.89	to	\$157,091.43	\$127,350.01
Electrical	\$56,004.70	to	\$74,486.26	\$64,928.12
HVAC	\$33,602.82	to	\$58,804.94	\$46,483.90
Life Safety	\$31,736.00	to	\$41,163.46	\$36,235.04
Architectural Lighting	\$74,672.94	to	\$117,609.88	\$96,328.09
Millwork Running Trim (Stained Hardwood Crown, Chair, and Base)	\$23,962.50	to	\$36,650.20	\$28,694.99
Portable Bars	\$15,236.00	to	\$22,872.00	\$19,053.33
Prefunction Full Renovation Additional Cost Subtotal	\$478,238.12	to	\$695,417.39	\$585,635.16
Prefunction Full Renovation Additional Cost Per SF	\$76.52	to	\$111.27	\$93.70

|福福

国科技

Prototype Hotel: 192 guestrooms, 25 suites, 7 stories (6 with guestrooms), 31 bays/floor Other assumptions and allowances are listed in each section below.

### **Ballroom Softgoods Renovation**

基端

Assume a ballroom area of approximately 50' x 90' (4,500 SF) with 3 divisions. Ceiling 18' AFF, coffered.

RANGE				AVERAGE
Demolition	\$8,064.68	to	\$10,726.02	\$9,349.65
Paint Articulated Drywall Ceiling	\$4,500.00	to	\$7,200.00	\$6,320.09
Carpet and Pad	\$24,296.87	to	\$28,891.87	\$26,561.02
Paint Doors and Trim	\$3,000.00	to	\$3,612.98	\$3,226.60
Millwork Running Trim (Refinish - Stained Hardwood Crown, Chair, and Base)	\$1,505.41	to	\$2,212.95	\$1,857.57
Protect / Remove / Reinstall All Light Fixtures	\$3,584.30	to	\$6,272.53	\$4,958.28
Vinyl Wallcovering (LY 54")	\$12,588.79	to	\$16,467.10	\$14,203.48
Operable Partition Wallcovering	\$2,702.73	to	\$3,422.26	\$3,004.55
Ballroom Softgoods Renovation Cost Subtotal	\$60,242.77	to	\$78,805.70	\$69,481.24
Ballroom Softgoods Renovation Cost Per SF	\$13.39	to	\$17.51	\$15.44

Ballroom - Add for a Full Renovation						
	F	RANGE		AVERAGE		
Additional Demolition	\$32,258.71	to	\$38,387.86	\$34,989.95		
Artwork, Accessories, and Mirrors (Allowance, Installed)	\$4,548.08	to	\$6,831.14	\$5,689.96		
Banquet Chairs	\$65,881.89	to	\$83,068.47	\$74,475.18		
Articulated Drywall Ceiling (New)	\$52,097.40	to	\$81,361.13	\$64,949.03		
Decorative Lighting	\$312,036.54	to	\$470,799.99	\$391,142.34		
Electrical	\$51,076.29	to	\$70,565.93	\$60,619.49		
HVAC	\$24,194.03	to	\$42,339.56	\$33,468.41		
Life Safety	\$22,849.92	to	\$29,637.69	\$26,089.23		
Architectural Lighting	\$53,764.52	to	\$84,679.11	\$69,356.22		
Millwork Running Trim (Stained Hardwood Crown, Chair, and Base)	\$9,450.00	to	\$14,453.60	\$11,316.33		
Operable Partitions (New, Manual)	\$49,500.00	to	\$74,250.00	\$62,666.82		
Portable Bars	\$15,236.00	to	\$22,872.00	\$19,053.33		
Tables (14" x 72", including Meeting Rooms)	\$31,445.08	to	\$34,118.54	\$32,760.59		
Tables (72" rounds, including Meeting Rooms)	\$18,247.48	to	\$20,369.28	\$19,308.38		
AV Infrastructure: Ceiling speakers and cabling; wall and floor input/output plates and cabling; control plates and cabling and processors; rack in AV room with audio processing and amplification; array of ceiling rigging points with CAT 6 AVnet cabling and power (power by others); retractable projection screens. Portable equipment by others.	\$192,045.00	to	\$336,078.75	\$288,067.50		
Ballroom Full Renovation Additional Cost Subtotal	\$934,630.93	to	\$1,409,813.04	\$1,193,952.77		
Ballroom Full Renovation Additional Cost Per SF	\$207.70	to	\$313.29	\$265.32		

### **UPPER UPSCALE**

Prototype Hotel: 192 guestrooms, 25 suites, 7 stories (6 with guestrooms), 31 bays/floor Other assumptions and allowances are listed in each section below.

#### Meeting Rooms Softgoods Renovation

Assume 7 meeting rooms with areas approximately 30' x 40' each (1,200 SF each; 8,400 SF total). Ceiling 12' AFF, coffered.

	R.	ANGE		AVERAGE
Demolition	\$15,054.06	to	\$20,021.91	\$17,452.68
Carpet and Pad	\$45,158.07	to	\$53,713.61	\$49,373.59
Paint Articulated Drywall Ceiling	\$8,400.00	to	\$13,440.00	\$11,797.49
Paint Doors and Trim	\$3,150.00	to	\$3,793.62	\$3,387.92
Millwork Running Trim (Refinish - Stained Hardwood Crown, Chair, and Base)	\$4,968.60	to	\$7,376.49	\$6,031.96
Protect / Remove / Reinstall All Light Fixtures	\$4,830.00	to	\$6,762.00	\$5,860.40
Vinyl Wallcovering (LY 54")	\$29,373.84	to	\$38,423.24	\$33,141.44
Window Treatments (with Hardware and Installation)	\$48,612.56	to	\$72,955.97	\$60,784.27
Operable Partition Wallcovering	\$11,268.16	to	\$14,928.72	\$12,774.72
Meeting Rooms Softgoods Renovation Cost Subtotal	\$170,815.29	to	\$231,415.56	\$200,604.47
Meeting Rooms Softgoods Renovation Cost Per SF	\$20.34	to	\$27.55	\$23.88

Meeting Rooms - Add for a Full Renovation				
	R	ANGE		AVERAGE
Additional Demolition	\$80,288.34	to	\$92,733.04	\$85,587.37
Banquet Chairs	\$122,979.53	to	\$155,061.14	\$139,020.34
Artwork, Accessories, and Mirrors (Installed)	\$28,439.50	to	\$42,711.75	\$35,561.13
Articulated Drywall Ceiling (New)	\$97,248.48	to	\$151,874.10	\$121,238.18
Decorative Lighting	\$34,345.56	to	\$53,086.87	\$43,768.87
Electrical	\$84,302.76	to	\$105,378.45	\$91,468.49
HVAC	\$40,144.17	to	\$94,840.61	\$78,421.64
Life Safety	\$42,653.18	to	\$55,323.69	\$48,699.90
Architectural Lighting	\$115,916.30	to	\$132,776.85	\$123,503.54
Millwork Running Trim (Stained Hardwood Crown, Chair, and Base)	\$33,075.00	to	\$50,587.60	\$39,607.17
Millwork Serving Stations	\$36,225.00	to	\$59,167.50	\$49,668.50
Operable Partitions (New, Manual)	\$138,600.00	to	\$207,900.00	\$175,467.09
AV Infrastructure: Ceiling speakers and cabling; input/output plates and cabling; control plates and cabling and processors; rack in AV room with audio processing and amplification; CAT 6 AVnet cabling; retractable projection screens built into ceiling; ceiling attachments for portable projectors. Portable equipment by others.	\$47,775.00	to	\$85,286.25	\$73,710.00
Meeting Rooms Full Renovation Additional Cost Subtotal	\$901,992.82	to	\$1,286,727.83	\$1,105,722.22
Meeting Rooms Full Renovation Additional Cost Per SF	\$107.38	to	\$153.18	\$131.63

一次

Prototype Hotel: 192 guestrooms, 25 suites, 7 stories (6 with guestrooms), 31 bays/floor Other assumptions and allowances are listed in each section below.

#### **Board Room Softgoods Renovation**

**福福** 

Assume two, 2-bay board rooms, each approximately 26' x 28' (1,456 SF). Ceiling 12' AFF, coffered.

	R.	ANGE		AVERAGE
Demolition	\$2,609.37	to	\$3,470.46	\$3,025.13
Carpet and Pad	\$7,827.40	to	\$9,310.36	\$8,558.09
Paint Articulated Drywall Ceiling	\$728.00	to	\$1,092.00	\$923.15
Paint Doors and Trim	\$600.00	to	\$722.60	\$640.52
Millwork Running Trim (Refinish - Stained Hardwood Crown, Chair, and Base)	\$963.52	to	\$1,625.84	\$1,247.70
Protect / Remove / Reinstall All Light Fixtures	\$230.00	to	\$483.00	\$372.60
Vinyl Wallcovering (LY 54")	\$6,474.23	to	\$8,468.79	\$7,304.64
Window Treatments (with Hardware and Installation)	\$3,963.52	to	\$5,947.41	\$4,955.11
Executive Chairs	\$18,642.18	to	\$24,301.41	\$21,471.79
Board Room Softgoods Renovation Cost Subtotal	\$42,038.22	to	\$55,421.86	\$48,498.73
Board Room Softgoods Renovation Cost Per SF	\$28.87	to	\$38.06	\$33.31

Board Room - Add for a Full Renovation				
	R	ANGE		AVERAGE
Additional Demolition	\$13,916.65	to	\$16,073.73	\$14,835.14
Artwork, Accessories, and Mirrors (Installed)	\$2,443.39	to	\$3,697.06	\$3,065.73
Articulated Drywall Ceiling (New)	\$16,856.40	to	\$26,324.84	\$21,014.62
Decorative Lighting	\$4,816.78	to	\$8,185.08	\$6,532.4
Electrical	\$30,139.20	to	\$37,799.58	\$34,015.44
HVAC	\$6,958.32	to	\$16,439.04	\$13,593.08
Life Safety	\$7,393.22	to	\$9,589.44	\$8,441.32
Architectural Lighting	\$27,124.41	to	\$31,069.78	\$28,899.83
Millwork Running Trim (Stained Hardwood Crown, Chair, and Base)	\$7,290.00	to	\$11,149.92	\$8,729.74
Millwork Serving Stations	\$10,350.00	to	\$16,905.00	\$14,191.00
Board Room Conference Table	\$11,585.03	to	\$17,366.93	\$14,475.63
AV Infrastructure: Ceiling speakers and cabling; wall and floor input/output plates and cabling; control plates and cabling and processors; rack in AV room with audio processing and amplification; array of ceiling rigging points with CAT 6 AVnet cabling and power (power by others); retractable projection screens. Portable equipment by others.	\$21,409.50	to	\$42,979.65	\$36,839.2
Board Room Full Renovation Additional Cost Subtotal	\$160,282.90	to	\$237,580.06	\$204,633.19

**Board Room Full Renovation Additional Cost Per SF** 

to

\$163.17

\$140.54

\$110.08

Prototype Hotel: 192 guestrooms, 25 suites, 7 stories (6 with guestrooms), 31 bays/floor Other assumptions and allowances are listed in each section below.

#### **Exercise Facility Softgoods Renovation**

Assume a four-bay facility of approximately 28' x 52' (1,456 SF). Ceiling 12' AFF.

	R.	ANGE		AVERAGE
Demolition	\$2,609.37	to	\$3,470.46	\$3,025.13
Artwork (Installed)	\$775.06	to	\$1,175.92	\$973.42
Clock	\$64.43	to	\$94.26	\$79.84
Hamper	\$414.81	to	\$537.88	\$476.34
Towel Caddy	\$450.88	to	\$586.68	\$518.78
Sport Flooring	\$25,986.81	to	\$28,392.00	\$27,182.96
Mirrors	\$2,484.00	to	\$3,960.00	\$3,329.88
Paint Drywall Ceiling	\$728.00	to	\$1,106.56	\$953.47
Paint Doors and Trim	\$480.00	to	\$810.00	\$571.59
Remove and Reinstall Exercise Equipment	\$3,584.30	to	\$6,021.63	\$4,824.47
Vinyl Wallcovering (LY 54")	\$3,124.82	to	\$4,432.98	\$3,655.30
Window Treatments (with Hardware and Installation)	\$613.20	to	\$929.35	\$771.27
Exercise Facility Softgoods Renovation Cost Subtotal	\$41,315.69	to	\$51,517.71	\$46,362.44
Exercise Facility Softgoods Renovation Cost Per SF	\$28.38	to	\$35.38	\$31.84

Exercise	Facility -	Add for a	a Full Ren	ovation

	RANGE			<b>AVERAGE</b>
Additional Demolition	\$13,916.65	to	\$16,073.73	\$14,835.14
Articulated Drywall Ceiling (New)	\$16,856.40	to	\$19,674.20	\$18,658.15
Exercise Equipment (Installed)	\$86,551.40	to	\$112,523.30	\$99,537.53
Electrical	\$14,612.48	to	\$18,265.60	\$15,854.54
HVAC	\$6,958.32	to	\$16,439.04	\$13,593.08
Life Safety	\$7,393.22	to	\$9,589.44	\$8,441.32
Architectural Lighting	\$20,092.16	to	\$23,014.65	\$21,407.28
Millwork Lockers	\$13,620.34	to	\$16,710.01	\$15,041.16
TVs and Mounts (42", including Programming Allowance)	\$5,889.43	to	\$6,541.13	\$6,217.41
Water Fountain	\$2,150.58	to	\$3,387.16	\$2,774.25
Sound System	\$2,822.64	to	\$6,421.50	\$4,765.55
Exercise Facility Full Renovation Additional Cost Subtotal	\$190,863.62	to	\$248,639.76	\$221,125.42
Exercise Facility Full Renovation Additional Cost Per SF	\$131.09	to	\$170.77	\$151.87

#### **Outdoor Pool**

Assume a 30' x 50' (1,500 SF) pool and a 15'-wide deck, approximately 3,300 SF surface.

		RANGE			AVERAGE	
ADA Lift		\$8,050.00	to	\$16,905.00	\$12,351.00	
Pool Furniture		\$50,429.00	to	\$75,643.00	\$63,036.00	
Pool Equipment		\$17,921.51	to	\$28,853.62	\$23,453.28	
Resurface Pool Bottom		\$17,250.00	to	\$28,500.00	\$20,865.00	
Resurface Pool Deck (Kool Deck)		\$21,450.00	to	\$38,775.00	\$29,364.95	
Signage (Life Safety, Pool Rules)		\$1,150.00	to	\$3,018.75	\$2,156.25	
	Outdoor Pool Renovation Cost Subtotal	\$116,250.51	to	\$191,695.37	\$151,226.48	
	Outdoor Pool Renovation Cost Per SF	\$24.22	to	\$39.94	\$31.51	

|福福

daye.

### **UPPER UPSCALE**

Prototype Hotel: 192 guestrooms, 25 suites, 7 stories (6 with guestrooms), 31 bays/floor Other assumptions and allowances are listed in each section below.

#### Indoor Pool

**福福** 

Assume a 30' x 50' (1500 SF) pool and a 12'-wide deck, approximately 2,496 SF surface.

		R	ANGE		AVERAGE
ADA Lift		\$8,050.00	to	\$16,905.00	\$12,351.00
Architectural Lighting		\$62,843.19	to	\$71,984.02	\$66,956.56
Drywall Ceiling (New, from Scaffolding)		\$25,289.88	to	\$36,432.00	\$29,355.45
Paint Doors and Trim		\$600.00	to	\$722.60	\$640.52
Pool Deck Tile		\$27,527.43	to	\$36,611.48	\$31,913.47
Pool Equipment		\$17,921.51	to	\$28,853.62	\$23,453.28
Pool Furniture		\$11,888.55	to	\$17,828.66	\$14,858.95
Pool Pak HVAC		\$115,216.20	to	\$139,306.86	\$126,667.99
Replace Doors (Storefront)		\$1,728.00	to	\$2,634.46	\$2,118.57
Resurface Pool Bottom		\$17,250.00	to	\$28,500.00	\$20,865.00
Wall Tile		\$18,960.48	to	\$32,115.34	\$25,965.75
Decorative Water Feature (Allowance)		\$29,869.18	to	\$48,925.71	\$39,534.84
Signage (Life Safety, Pool Rules)		\$1,150.00	to	\$3,018.75	\$2,156.25
	Indoor Pool Renovation Cost Subtotal	\$338,294.41	to	\$463,838.50	\$396,837.64
	Indoor Pool Renovation Cost Per SF	\$84.66	to	\$116.08	\$99.31

Outdoor Amenities					
		R	ANGE		AVERAGE
Stamped Concrete at Arrivals		\$53,752.96	to	\$81,250.00	\$68,196.49
Outdoor Furniture		\$57,707.52	to	\$86,560.24	\$72,134.06
Fire Pit		\$10,097.84	to	\$17,250.00	\$12,445.57
Outdoor Lighting		\$11,947.67	to	\$37,635.16	\$25,448.54
Patio Landscaping		\$13,739.82	to	\$24,462.85	\$19,229.78
Water Feature		\$77,659.86	to	\$93,460.65	\$85,240.65
Outdoor Audio System		\$7,527.03	to	\$13,172.31	\$10,412.39
Ou	tdoor Amenities Renovation Cost Subtotal	\$232.432.70	to	\$353.791.21	\$293.107.47

#### **Outdoor Parking**

Typically, hotels in this market segment do not have outdoor parking.

#### Structured Parking

Assume 347 parking spaces, 9' x 18', and 25'-wide aisles.

	R	ANGE		AVERAGE
Concrete Sealer and Traffic-bearing Membrane	\$335,813.16	to	\$440,754.78	\$386,185.14
Lighting Upgrades	\$20,700.00	to	\$24,150.00	\$22,287.00
Paint Ceilings, Columns, etc.	\$84,848.01	to	\$178,180.81	\$137,453.77
Stripe Spaces	\$5,220.00	to	\$13,920.00	\$10,145.80
Structured Parking Renovation Cost Subtotal	\$446,581.17	to	\$657,005.59	\$556,071.71
Structured Parking Renovation Cost Per Space	\$1,286.98	to	\$1,893.39	\$1,602.51

Landscaping					
		R	ANGE		AVERAGE
Landscaping Allowance		\$71,686.02	to	\$100,360.43	\$85,784.27
	Landscaping Renovation Cost Subtotal	\$71,686.02	to	\$100,360.43	\$85,784.27

### **UPPER UPSCALE**

Prototype Hotel: 192 guestrooms, 25 suites, 7 stories (6 with guestrooms), 31 bays/floor Other assumptions and allowances are listed in each section below.

Common Additives				
	R	ANGE		AVERAGE
New RFID Key System	\$345.00	to	\$483.00	\$424.35
Elevator Cab Finishes	\$20,908.42	to	\$30,484.48	\$25,667.18
Elevator Modernization				
Traction, per Cab	\$195,702.84	to	\$244,302.37	\$218,360.88
Escalator Modernization	\$358,430.10	to	\$526,892.25	\$442,302.75
Electronic Signage Boards				
Basic System - One Lobby Screen (42" diag.)	\$17,921.51	to	\$25,842.81	\$21,847.51
Additional Lobby / Prefunction Screens	\$5,973.84	to	\$8,614.27	\$7,282.50
Additional Meeting Room Door Screen (18" diag.)	\$8,960.75	to	\$11,165.10	\$9,987.06
Four-Pipe Vertical Fan Coil Unit Direct Replacement with Drywall Repair	\$3,058.46	to	\$5,495.93	\$4,487.38
Laundry Equipment (Direct Equipment Replacement with Access)				
75# Washer	\$23,895.34	to	\$32,617.14	\$28,148.71
125# Dryer	\$35,843.01	to	\$45,162.19	\$40,215.86
Ironer / Folder	\$119,476.70	to	\$135,486.58	\$126,024.02
Porte Cochere - Re-image: Demolish and Replace	\$41,816.85	to	\$81,542.85	\$62,307.10
Guestroom ADA Modifications				
Bathtub Room	\$22,425.00	to	\$40,084.43	\$30,586.65
Roll-in Shower Room	\$24,150.00	to	\$46,000.00	\$33,899.57
Exterior Signage - Monument - New Graphics on Existing Sign	\$17,921.51	to	\$23,835.60	\$20,777.00
Exterior Signage - New Exterior Brand Sign in Existing Location	\$47,790.68	to	\$57,707.25	\$52,283.00
Power-operated, Bi-parting Entrance Doors (Inner and Outer at a Vestibule)	\$22,000.00	to	\$35,640.00	\$31,686.58
Fireplace - Natural Gas with Stone Hearth and Surrounding Wall (Public Area)	\$17,250.00	to	\$28,750.00	\$23,300.00
Add Screening for Buffet in Restaurant	\$12,075.00	to	\$57,500.00	\$38,755.00
Replace Guestroom Entry Door and Hardware	\$882.78	to	\$1,265.00	\$1,058.76
Replace Guestroom Connecting Doors and Hardware	\$1,663.00	to	\$2,760.00	\$2,231.29
Replace Corridor Service Doors and Hardware	\$1,495.00	to	\$1,932.00	\$1,714.65
Replace Guestroom Closet Door with Pair of Swing Doors and Hardware	\$650.00	to	\$891.00	\$792.46
Replace Guestroom Bath Door with Barn Door and Hardware	\$1,105.00	to	\$1,380.00	\$1,246.87
Incremental Add for LVT in Guestroom Instead of Carpet	\$1,218.35	to	\$3,194.41	\$1,964.04

1

dayer





Prototype Hotel: 200 guestrooms, 20 suites, 6 stories (5 with guestrooms), 37 bays/floor Other assumptions and allowances are listed in each section below.



Assume guestroom area of approximately 17' x 24' and 7' x 10' entry / closet area (578 SF). Ceilings 9' AFF. Painted drywall and coffered.

	R	ANGE		AVERAGE
Demolition	\$612.00	to	\$948.75	\$759.67
FF&E Installation	\$267.38	to	\$438.63	\$349.89
Artwork, Mirrors and Accessories (Installed Package)	\$1,276.40	to	\$2,073.75	\$1,662.08
Full-height Framed Dressing Mirror	\$232.63	to	\$368.51	\$281.87
Decorative Pillow	\$131.97	to	\$171.87	\$152.04
Carpet and Pad	\$1,143.57	to	\$1,425.03	\$1,263.15
Desk Lamp	\$207.94	to	\$268.41	\$238.35
Floor Lamp	\$361.77	to	\$479.53	\$420.47
End Table Lamp	\$695.95	to	\$895.40	\$795.68
Nightstand or Bracket Lamp (2)	\$451.94	to	\$591.98	\$521.96
Welcome Light (in Existing Location)	\$709.86	to	\$996.44	\$843.42
Desk Chair (including Fabric)	\$420.12	to	\$553.79	\$486.95
Lounge Chair (including Fabric)	\$1,913.86	to	\$2,493.12	\$2,203.14
Ottoman (including Fabric)	\$884.79	to	\$1,160.62	\$1,022.71
Sleeper Sofa (including Fabric)	\$1,889.46	to	\$2,466.59	\$2,178.03
Paint Textured or Drywall Ceiling	\$389.97	to	\$584.96	\$482.77
Paint Trim (Base and Crown)	\$436.87	to	\$681.06	\$548.52
Paint Entry Doors, Closet Doors, Frames, and Grilles	\$320.00	to	\$540.00	\$389.91
Vinyl Wallcovering (LY 54")	\$2,166.54	to	\$2,682.82	\$2,389.06
Window Treatments (Sheer, Blackout, Hardware, Installed)	\$815.83	to	\$1,232.77	\$1,024.12
Guestroom Softgoods Renovation Cost Per Key	\$15,328.86	to	\$21,054.02	\$18,013.80

Guestroom	ı - Add fo	or a Full	Renovation

	R	ANGE		AVERAGE
Additional Demolition	\$115.00	to	\$300.00	\$215.60
Casegoods Installation	\$677.50	to	\$869.10	\$802.82
Bedsets (Box Spring, Mattress, and Frame)	\$988.09	to	\$1,274.90	\$1,131.50
Headboard	\$1,429.03	to	\$2,141.96	\$1,785.49
Nightstands	\$1,080.53	to	\$1,419.48	\$1,249.74
Dresser	\$4,114.17	to	\$5,334.21	\$4,723.83
Desk	\$1,400.39	to	\$1,820.50	\$1,610.45
Side Table	\$1,287.93	to	\$1,663.49	\$1,476.07
Coffee Table	\$1,344.16	to	\$1,742.00	\$1,543.26
Credenza	\$2,349.89	to	\$3,054.33	\$2,702.11
Closet Shelf Unit	\$496.55	to	\$854.25	\$650.29
Refrigerator Cabinet / Welcome Center	\$1,757.76	to	\$2,254.28	\$2,005.72
Mini Refrigerator	\$254.62	to	\$275.83	\$265.23
Crown Molding	\$928.41	to	\$1,598.21	\$1,128.37
Drapery Valance - Painted Wood	\$242.31	to	\$290.77	\$256.87
Wood Base	\$1,534.28	to	\$2,604.59	\$2,019.38
Entry Area Hard Surface Flooring	\$1,610.00	to	\$2,451.23	\$2,068.05
TV and Mount (HD LCD, including Programming Allowance)	\$2,672.32	to	\$3,005.31	\$2,828.11
Guestroom Full Renovation Additional Cost Per Key	\$24,282.93	to	\$32,954.44	\$28,462.86

Prototype Hotel: 200 guestrooms, 20 suites, 6 stories (5 with guestrooms), 37 bays/floor. Other assumptions and allowances are listed in each section below.

#### **Guest Bathroom Softgoods Renovation**

Assume guest bathroom area of 10' x 10' (5-fixture) bathroom. Ceilings 9' AFF. Painted drywall and coffered.

	R	RANGE		
Demolition	\$192.00	to	\$400.00	\$305.01
Artwork (Installed)	\$483.07	to	\$728.69	\$606.84
Lighted Mirror	\$1,444.57	to	\$1,942.55	\$1,682.56
Makeup Mirror	\$245.80	to	\$290.28	\$263.80
Night Light	\$75.00	to	\$101.56	\$84.94
Paint Ceiling	\$50.00	to	\$76.00	\$65.49
Vinyl Wallcovering (LY 54")	\$435.38	to	\$619.08	\$509.81
Paint Door and Trim	\$80.00	to	\$135.00	\$97.48
Regrout Floor Tile	\$228.00	to	\$520.00	\$363.34
Regrout Wall Tile	\$199.50	to	\$455.00	\$317.92
Guest Bathroom Softgoods Renovation Cost Per Ke	y \$3,433.32	to	\$5,268.15	\$4,297.19

Guest Bathroom -	Add for a	Full Renovation
------------------	-----------	-----------------

	R	ANGE		AVERAGE
Additional Demolition	\$621.50	to	\$1,200.00	\$851.99
Architectural Lighting	\$450.00	to	\$714.00	\$545.22
Replace Bathroom Door and Hardware	\$896.08	to	\$1,194.77	\$1,058.57
Electrical Upgrades (Add One GFI Outlet)	\$110.00	to	\$178.00	\$143.20
Tub-to-Shower Conversion (New Pan, Tile Surround, Valve, and Shower Head)	\$4,025.00	to	\$5,500.00	\$4,592.38
Shower Valve and Head, Tub Diverter, Tub Drain	\$1,433.72	to	\$1,672.67	\$1,571.48
Tub Surround (Tile)	\$1,340.00	to	\$2,317.25	\$1,618.03
Lavatory	\$716.86	to	\$828.00	\$760.14
Faucet (and Connections)	\$750.00	to	\$2,944.00	\$1,803.82
Vanity Top	\$2,409.72	to	\$3,607.91	\$3,013.16
Vanity Base	\$1,580.39	to	\$2,389.97	\$1,987.53
Toilet Accessories	\$410.53	to	\$616.75	\$500.26
Tile Flooring	\$2,090.84	to	\$2,927.18	\$2,362.65
Toilet and Seat	\$646.46	to	\$830.00	\$734.41
Guest Bathroom Full Repoyation Additional Cost Per Key	\$17 <b>4</b> 81 09	to	\$26 920 49	\$21 542 85

Prototype Hotel: 200 guestrooms, 20 suites, 6 stories (5 with guestrooms), 37 bays/floor Other assumptions and allowances are listed in each section below.



#### Corridors

Per room with each unit 17' long and half of a 6'-wide corridor; 37 bays per floor.

	R	ANGE		AVERAGE
Demolition	\$50.18	to	\$104.44	\$69.33
Artwork (Installed)	\$20.06	to	\$30.26	\$25.09
Carpet and Pad	\$240.84	to	\$322.20	\$280.73
Millwork Base	\$172.18	to	\$255.92	\$207.61
Ceiling-mounted Lighting	\$187.64	to	\$258.76	\$223.91
Sconces	\$316.74	to	\$442.77	\$380.69
Elevator Lobby Furniture (Allowance)	\$83.52	to	\$125.30	\$104.41
Ice Machine	\$204.55	to	\$225.03	\$214.79
Millwork (Allowance for Elevator Lobby)	\$101.14	to	\$195.81	\$148.63
Paint Ceiling	\$20.70	to	\$45.00	\$32.11
Signage Package (Room Numbers, Wayfinding, Complete)	\$230.00	to	\$313.95	\$275.54
Vinyl Wallcovering (LY 54")	\$261.09	to	\$364.26	\$303.12
Window Treatments (with Hardware and Installation)	\$25.12	to	\$37.93	\$31.53
Corridors Renovation Cost Per Key	\$1,913.75	to	\$2,721.64	\$2,297.50

#### **Lobby Softgoods Renovation**

Assume a 4,000 SF area. Ceiling 12' AFF, coffered.

	R.	ANGE		AVERAGE
Demolition	\$5,734.88	to	\$7,025.23	\$6,420.16
Artwork and Artifacts (Installed)	\$15,623.23	to	\$24,150.72	\$19,971.21
Area Rugs	\$29,232.43	to	\$43,850.73	\$36,540.88
Millwork (Refinish)	\$4,779.07	to	\$5,896.18	\$5,265.34
Millwork Screen Walls (Refinish)	\$10,752.90	to	\$13,925.01	\$12,175.87
Paint Drywall Ceiling	\$3,680.00	to	\$8,000.00	\$5,708.95
Paint Doors and Trim	\$1,200.00	to	\$2,025.00	\$1,462.18
Vinyl Wallcovering (LY 54", 40% Openings)	\$3,647.62	to	\$4,647.77	\$4,068.89
Window Treatments (with Hardware and Installation)	\$7,697.89	to	\$11,557.44	\$9,627.67
Seating Groups	\$51,657.04	to	\$67,242.66	\$59,450.66
Lobby Softgoods Renovation Cost Subtotal	\$134,005.06	to	\$188,320.73	\$160,691.81
Lobby Softgoods Renovation Cost Per SF	\$33.50	to	\$47.08	\$40.17

Prototype Hotel: 200 guestrooms, 20 suites, 6 stories (5 with guestrooms), 37 bays/floor Other assumptions and allowances are listed in each section below.

Lobby - Add for a Full Renovation				
	R	ANGE		AVERAGE
Additional Demolition	\$47,790.68	to	\$54,194.63	\$50,409.61
Decorative Lighting	\$34,144.20	to	\$48,734.76	\$41,356.62
Electrical	\$64,354.00	to	\$87,616.20	\$75,740.84
Hard Surface Flooring	\$80,000.00	to	\$167,267.38	\$123,140.82
HVAC	\$47,790.68	to	\$65,234.28	\$56,297.42
Life Safety	\$20,311.04	to	\$26,344.61	\$23,190.43
Architectural Lighting	\$71,686.02	to	\$105,378.45	\$88,460.55
Front Desk (New Pods, in Existing Location)	\$64,400.00	to	\$115,000.00	\$91,149.00
Front Desk Equipment	\$14,934.59	to	\$17,939.43	\$16,288.26
Concierge Desk	\$11,273.43	to	\$16,800.00	\$13,656.02
Bell Stand	\$17,760.60	to	\$20,968.16	\$19,056.82
Millwork Running Trim (Stained Hardwood Crown and Base)	\$10,350.00	to	\$19,200.00	\$15,055.21
Millwork Screen Walls (New)	\$53,764.52	to	\$79,033.84	\$66,345.41
Articulated Drywall Ceiling (New)	\$46,308.80	to	\$72,321.00	\$57,732.47
Sound System	\$12,545.05	to	\$26,344.61	\$19,695.73
Drywall Partitions	\$12,668.40	to	\$14,688.00	\$13,751.03
Business Center (Millwork / Finishes / Seating)	\$26,130.75	to	\$39,872.11	\$32,887.24
Lobby Full Renovation Additional Cost Subtotal	\$636,212.76	to	\$976,937.47	\$804,213.49
Lobby Full Renovation Additional Cost Per SF	\$159.05	to	\$244.23	\$201.05

#### Marketplace / Sundries Shop

Typically, hotels in this market segment do not have marketplaces.

#### Public Restrooms Softgoods Renovation

Assume four restrooms, totaling 1,920 SF. Each with 5 lavs and 7 fixtures, upgraded. Ceiling 12' AFF, coffered.

	R	ANGE		AVERAGE
Demolition	\$1,204.33	to	\$1,806.49	\$1,384.97
Artwork and Artifacts (Installed)	\$11,287.07	to	\$17,088.27	\$14,177.00
Backlit Mirror	\$7,222.87	to	\$9,712.74	\$8,412.81
Paint Drywall Ceiling	\$2,880.00	to	\$4,377.60	\$3,803.74
Paint Doors and Trim	\$640.00	to	\$1,080.00	\$792.17
Vinyl Wallcovering (LY 54")	\$6,705.61	to	\$8,572.01	\$7,490.48
Decorative Vanity Lighting	\$5,640.75	to	\$8,923.99	\$7,169.99
Public Restrooms Softgoods Renovation Cost Subtotal	\$35,580.62	to	\$51,561.10	\$43,231.17
Public Restrooms Softgoods Renovation Cost Per SF	\$18.53	to	\$26.85	\$22.52

Prototype Hotel: 200 guestrooms, 20 suites, 6 stories (5 with guestrooms), 37 bays/floor Other assumptions and allowances are listed in each section below.



\$173.42

Public Restrooms - Add for a Full Renovation				
	RANGE			AVERAGE
Additional Demolition	\$18,351.62	to	\$24,086.50	\$21,104.36
Toilet Partitions	\$59,570.00	to	\$80,790.15	\$69,052.95
Toilet Accessories	\$8,871.15	to	\$11,828.19	\$10,106.01
Replace Doors	\$9,000.00	to	\$14,310.60	\$11,306.25
Toilets / Urinals	\$13,510.00	to	\$39,412.80	\$22,337.50
Architectural Lighting	\$19,269.20	to	\$24,086.50	\$20,907.08
Tile Flooring	\$57,348.82	to	\$80,288.34	\$64,804.16
Tile Walls	\$24,086.50	to	\$32,688.83	\$26,908.06
Motion-sensing Flush Valves	\$18,272.36	to	\$23,324.00	\$20,577.67
Motion-sensing Faucets	\$13,500.00	to	\$17,820.00	\$15,534.24
Vanity Top, Sinks	\$16,380.00	to	\$34,500.00	\$26,833.69
Millwork Vanity Base	\$18,954.00	to	\$26,565.00	\$23,494.84
Public Restrooms Full Renovation Additional Cost Subtotal	\$277,113.65	to	\$409,700.91	\$332,966.83

\$144.33

\$213.39

#### **Restaurant Softgoods Renovation**

Assume a 120-seat restaurant area of approximately 32' x 100' (3,200 SF). Ceiling 12' AFF, coffered.

Public Restrooms Full Renovation Additional Cost Per SF

	R	ANGE		AVERAGE
Demolition	\$7,646.51	to	\$9,634.60	\$8,579.38
Artwork (Installed)	\$10,536.87	to	\$15,893.28	\$13,240.15
Carpet and Pad (80% of Floor Area)	\$17,587.47	to	\$20,578.86	\$19,063.15
Millwork Buffet, Host Station (Refinish)	\$7,168.60	to	\$10,537.85	\$8,846.05
Millwork Screen Walls (Refinish)	\$5,376.45	to	\$8,906.99	\$7,169.80
Millwork Running Trim (Refinish - Hardwood Crown, Chair, and Base)	\$1,338.48	to	\$1,987.14	\$1,624.94
Reupholster Banquettes	\$18,361.30	to	\$27,932.06	\$23,146.68
Paint Drywall Ceiling	\$2,944.00	to	\$4,864.00	\$4,029.05
Paint Doors and Trim	\$960.00	to	\$1,620.00	\$1,188.25
Vinyl Wallcovering (LY 54", 40% Openings)	\$5,532.13	to	\$7,071.91	\$6,179.65
Window Treatments (with Hardware and Installation)	\$4,571.42	to	\$6,856.60	\$5,714.01
Dining Chairs (With Arms)	\$59,817.25	to	\$76,878.17	\$68,347.71
Dining Chairs (No Arms)	\$10,777.51	to	\$14,148.08	\$12,455.86
Restaurant Softgoods Renovation Cost Subtotal	\$152,617.98	to	\$206,909.52	\$179,584.67
Restaurant Softgoods Renovation Cost Per SF	\$47.69	to	\$64.66	\$56.12
Restaurant Softgoods Renovation Cost Per Seat	\$1,271.82	to	\$1,724.25	\$1,496.54

Prototype Hotel: 200 guestrooms, 20 suites, 6 stories (5 with guestrooms), 37 bays/floor. Other assumptions and allowances are listed in each section below.

#### Restaurant - Add for a Full Renovation

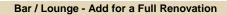
	RANGE			AVERAGE
Additional Demolition	\$15,293.02	to	\$20,072.09	\$17,586.97
Banquettes	\$7,080.10	to	\$12,083.94	\$9,658.67
Decorative Lighting	\$24,895.05	to	\$38,128.37	\$31,715.83
Architectural Lighting	\$47,790.68	to	\$66,237.88	\$56,832.68
Electrical	\$32,115.34	to	\$40,144.17	\$34,845.14
Tile Flooring (20% of Floor Area)	\$19,116.27	to	\$26,762.78	\$21,601.39
HVAC	\$24,851.15	to	\$34,409.29	\$28,550.15
Life Safety	\$16,248.83	to	\$21,075.69	\$18,552.34
Millwork, Host Station (New, in Existing Location)	\$12,482.40	to	\$21,034.29	\$15,551.73
Millwork Screen Walls (New)	\$41,816.85	to	\$50,180.21	\$45,580.36
Millwork Running Trim (Hardwood Crown, Chair, and Base)	\$8,910.00	to	\$13,627.68	\$10,669.69
Articulated Drywall Ceiling (New)	\$37,047.04	to	\$52,219.20	\$43,156.05
Sound System	\$6,492.07	to	\$14,769.45	\$10,960.77
Tables	\$19,478.12	to	\$25,291.86	\$22,377.92
Drywall Partitions	\$13,711.24	to	\$22,809.60	\$20,162.14
Restaurant Full Renovation Additional Cost Subtotal	\$327,328.15	to	\$458,846.51	\$387,801.83
Restaurant Full Renovation Additional Cost Per SF	\$102.29	to	\$143.39	\$121.19
Restaurant Full Renovation Additional Cost Per Seat	\$2,727.73	to	\$3,823.72	\$3,231.68

#### **Bar / Lounge Softgoods Renovation**

Assume a 52-seat bar / lounge area of approximately 30' x 40' (1,200 SF). Ceiling 12' AFF, coffered.

		RANGE			AVERAGE
Demolition		\$2,867.44	to	\$3,612.98	\$3,217.27
Artwork, Accessories, and Mirrors (Installed)		\$11,469.99	to	\$17,222.03	\$14,343.94
Bar / Back Bar (Refinish)		\$2,090.84	to	\$3,073.54	\$2,580.10
Carpet and Pad (60% of Floor Area)		\$4,970.24	to	\$5,886.89	\$5,401.28
Millwork Running Trim (Refinish)		\$845.25	to	\$1,267.88	\$1,054.73
Paint Drywall Ceiling		\$552.00	to	\$966.00	\$809.54
Paint Doors and Trim		\$160.00	to	\$270.00	\$198.04
Vinyl Wallcovering (LY 54")		\$4,889.51	to	\$6,250.42	\$5,461.81
Reupholster Banquettes		\$9,961.91	to	\$15,100.99	\$12,518.28
Dining Chairs (With Arms)		\$26,319.59	to	\$33,826.39	\$30,072.99
Dining Chairs (No Arms)		\$9,699.76	to	\$12,733.27	\$11,210.27
Bar Stools		\$6,397.85	to	\$9,706.00	\$8,051.92
Seating Group		\$18,777.67	to	\$24,429.57	\$21,604.29
Bar / Lounge So	ftgoods Renovation Cost Subtotal	\$99,002.04	to	\$134,345.96	\$116,524.46
Bar / Lounge S	oftgoods Renovation Cost Per SF	\$82.50	to	\$111.95	\$97.10
Bar / Lounge So	ftgoods Renovation Cost Per Seat	\$1,903.89	to	\$2,583.58	\$2,240.85

Prototype Hotel: 200 guestrooms, 20 suites, 6 stories (5 with guestrooms), 37 bays/floor Other assumptions and allowances are listed in each section below.



Dai / Eddige / Add for a fair Nonovation	R	ANGE		AVERAGE
Additional Demolition	\$8,280.00	to	\$11,592.00	\$9,977.40
Bar Die and Top (New in Existing Location)	\$57,500.00	to	\$90,562.50	\$75,612.50
Back Bar (New in Existing Location)	\$56,250.00	to	\$98,109.38	\$79,746.88
Bar Equipment	\$47,790.68	to	\$65,234.28	\$56,297.42
Articulated Drywall Ceiling (New)	\$13,892.64	to	\$19,582.20	\$16,183.52
Banquettes	\$10,237.66	to	\$31,200.00	\$25,135.03
Communal Table	\$18,139.80	to	\$29,348.69	\$24,068.54
Communal Table Chairs	\$12,351.42	to	\$18,527.13	\$15,443.73
Decorative Lighting	\$10,753.25	to	\$16,902.94	\$14,032.40
Electrical	\$12,043.25	to	\$15,054.06	\$13,066.93
Tile Flooring (40% of Floor Area)	\$14,337.20	to	\$20,072.09	\$16,201.04
HVAC	\$9,319.18	to	\$12,903.48	\$10,706.31
Life Safety	\$6,093.31	to	\$7,903.38	\$6,957.13
Architectural Lighting	\$17,921.51	to	\$24,839.21	\$21,312.25
Millwork Running Trim (Stained Hardwood Crown, Chair, and Base)	\$4,725.00	to	\$7,728.00	\$5,758.41
Other Seating and Tables (Allowance)	\$6,220.99	to	\$9,325.25	\$7,773.12
Sound System	\$9,738.10	to	\$22,154.17	\$16,441.16
TVs - 50" LCD HD	\$2,148.70	to	\$2,422.71	\$2,288.54
Tables	\$7,163.20	to	\$7,893.10	\$7,528.15
Drywall Partitions	\$17,388.00	to	\$20,160.00	\$18,873.96
Bar / Lounge Full Renovation Additional Cost Subtotal	\$342,293.89	to	\$531,514.58	\$443,404.42
Bar / Lounge Full Renovation Additional Cost Per SF	\$285.24	to	\$442.93	\$369.50
Bar / Lounge Full Renovation Additional Cost Per Seat	\$6,582.57	to	\$10,221.43	\$8,527.01

#### Kitchen

Assume a kitchen area of approximately 60' x 70' (4,200 SF), including banquet prep and upgraded and increased equipment.

		R	ANGE		AVERAGE
Selective Demolition		\$35,017.50	to	\$40,064.85	\$37,269.36
Vinyl-coated Tile Ceiling (2' x 4' Tiles and New Grid)		\$18,984.00	to	\$35,532.00	\$27,196.04
Fluorescent Lighting (2' x 4')		\$15,806.77	to	\$26,344.61	\$19,126.19
Paint Door Frames and Trim		\$1,440.00	to	\$2,430.00	\$1,782.38
Paint Walls		\$1,120.00	to	\$1,702.40	\$1,466.87
Quarry Tile Flooring		\$60,375.00	to	\$65,277.45	\$63,129.76
Replace Doors		\$13,978.77	to	\$31,567.50	\$24,261.65
Kydex-paneled Walls		\$1,540.00	to	\$3,444.00	\$2,587.20
Kito	chen Renovation Cost Subtotal	\$148,262.04	to	\$206,362.81	\$176,819.46
K	itchen Renovation Cost Per SF	\$20.59	to	\$28.66	\$24.56

#### Kitchen Equipment

		RANGE			AVERAGE	
Select Kitchen Equipment		\$166,974.66	to	\$220,206.19	\$192,581.90	
		<b>*</b> 100 0 <b>7</b> 1 00		<b>****</b>	\$400 F04 00	
	Kitchen Equipment Cost Subtotal	\$166,974.66	to	\$220,206.19	\$192,581.90	
	Kitchen Equipment Cost Per SF	\$23.19	to	\$30.58	\$26.75	

Prototype Hotel: 200 guestrooms, 20 suites, 6 stories (5 with guestrooms), 37 bays/floor. Other assumptions and allowances are listed in each section below.

#### **Prefunction Softgoods Renovation**

Assume prefunction areas are approximately 15' to 20'-wide (3,100 SF). Ceiling 12' AFF, double coffered.

		RANGE		
Demolition	\$7,407.56	to	\$9,333.52	\$8,311.28
Paint Articulated Drywall Ceiling	\$3,100.00	to	\$4,712.00	\$4,060.08
Carpet and Pad	\$23,326.86	to	\$25,845.96	\$24,682.09
Paint Doors and Trim (Service Doors and Exits)	\$480.00	to	\$810.00	\$594.13
Millwork Running Trim (Refinish - Stained Hardwood Crown, Chair, and Base)	\$2,473.17	to	\$3,635.56	\$3,051.73
Protect / Remove / Reinstall All Light Fixtures	\$1,792.15	to	\$3,136.26	\$2,479.14
Vinyl Wallcovering (LY 54")	\$18,731.77	to	\$23,942.91	\$20,923.69
Window Treatments (with Hardware and Installation)	\$5,306.62	to	\$7,954.63	\$6,630.27
Seating Groups	\$56,333.01	to	\$73,288.70	\$64,809.87
Prefunction Softgoods Renovation Cost Subtotal	\$118,951.13	to	\$152,659.54	\$135,542.28
Prefunction Softgoods Renovation Cost Per SF	\$38.37	to	\$49.25	\$43.72

Prefunction - Add for a Full Renovation				
	RANGE			AVERAGE
Additional Demolition	\$24,955.00	to	\$30,881.81	\$27,922.86
Artwork, Accessories, and Mirrors (Allowance, Installed)	\$63,364.37	to	\$95,079.98	\$79,221.65
Articulated Drywall Ceiling (New)	\$35,889.32	to	\$56,048.78	\$44,742.66
Decorative Lighting	\$130,471.45	to	\$198,932.79	\$163,597.59
Electrical	\$27,778.33	to	\$36,945.18	\$32,204.35
HVAC	\$37,037.78	to	\$50,556.57	\$43,630.50
Life Safety	\$15,741.06	to	\$20,417.07	\$17,972.58
Architectural Lighting	\$55,556.67	to	\$81,668.30	\$68,556.93
Millwork Running Trim (Stained Hardwood Crown, Chair, and Base)	\$15,525.00	to	\$23,745.20	\$18,591.12
Portable Bars	\$15,236.00	to	\$22,872.00	\$19,053.33
Prefunction Full Renovation Additional Cost Subtotal	\$421,554.97	to	\$617,147.68	\$515,493.57
Prefunction Full Renovation Additional Cost Per SF	\$135.99	to	\$199.08	\$166.29

#### **Ballroom Softgoods Renovation**

Assume a ballroom area of approximately 60' x 80' (4,800 SF) with 3 divisions. Ceiling 18' AFF, double coffered.

	RANGE			AVERAGE
Demolition	\$11,469.76	to	\$14,451.90	\$12,869.07
Paint Articulated Drywall Ceiling	\$4,800.00	to	\$7,680.00	\$6,741.42
Carpet and Pad	\$28,518.78	to	\$33,687.79	\$31,068.75
Paint Doors and Trim	\$3,000.00	to	\$3,612.98	\$3,226.60
Millwork Running Trim (Refinish - Stained Hardwood Crown, Chair, and Base)	\$1,505.41	to	\$2,212.95	\$1,857.57
Protect / Remove / Reinstall All Light Fixtures	\$3,584.30	to	\$6,272.53	\$4,958.28
Vinyl Wallcovering (LY 54")	\$14,659.64	to	\$18,737.93	\$16,375.06
Operable Partition Wallcovering	\$3,538.47	to	\$4,430.49	\$3,914.95
Ballroom Softgoods Renovation Cost Subtotal	\$71,076.37	to	\$91,086.56	\$81,011.71
Ballroom Softgoods Renovation Cost Per SF	\$14.81	to	\$18.98	\$16.88

Prototype Hotel: 200 guestrooms, 20 suites, 6 stories (5 with guestrooms), 37 bays/floor Other assumptions and allowances are listed in each section below.



Ballroom - Add for a Full Renovation				
	R	ANGE		AVERAGE
Additional Demolition	\$34,409.29	to	\$40,947.05	\$37,322.6
Artwork, Accessories, and Mirrors (Allowance, Installed)	\$5,813.73	to	\$8,720.60	\$7,267.52
Banquet Chairs	\$86,569.44	to	\$114,067.97	\$100,488.45
Articulated Drywall Ceiling (New)	\$55,570.56	to	\$86,785.20	\$69,278.96
Decorative Lighting	\$386,917.42	to	\$578,650.60	\$482,898.84
Electrical	\$71,686.02	to	\$99,356.82	\$85,249.02
HVAC	\$57,348.82	to	\$78,281.13	\$67,556.91
Life Safety	\$24,373.25	to	\$31,613.54	\$27,828.51
Architectural Lighting	\$86,023.22	to	\$126,454.14	\$106,152.66
Millwork Running Trim (Stained Hardwood Crown, Chair, and Base)	\$9,450.00	to	\$14,453.60	\$11,316.33
Operable Partitions (New, Manual)	\$59,400.00	to	\$89,100.00	\$75,200.18
Portable Bars	\$15,236.00	to	\$22,872.00	\$19,053.33
Tables (14" x 72", including Meeting Rooms)	\$50,127.53	to	\$53,628.50	\$51,878.01
Tables (72" rounds, including Meeting Rooms)	\$25,079.68	to	\$27,816.80	\$26,437.63
AV Infrastructure: Ceiling speakers and cabling; wall and floor input/output plates and cabling; control plates and cabling and processors; rack in AV room with audio				
processing and amplification; array of ceiling rigging points with CAT 6 AVnet cabling and power (power by others); retractable projection screens. Portable equipment by others.	\$254,598.75	to	\$445,547.55	\$381,898.65
Ballroom Full Renovation Additional Cost Subtotal  Ballroom Full Renovation Additional Cost Per SF	\$1,222,603.70 \$254.71	to to	\$1,818,295.50 \$378.81	\$1,549,827.60 \$322.88

#### Meeting Rooms Softgoods Renovation

Assume 6 meeting rooms with areas approximately 20' x 25' each (500 SF each; 3,000 SF total). Ceiling 12' AFF, double coffered.

	RANGE			AVERAGE
Demolition	\$7,168.60	to	\$9,032.44	\$8,043.17
Carpet and Pad	\$17,746.42	to	\$20,965.38	\$19,333.67
Paint Articulated Drywall Ceiling	\$3,000.00	to	\$4,800.00	\$4,213.39
Paint Doors and Trim	\$3,150.00	to	\$3,793.62	\$3,387.92
Millwork Running Trim (Refinish - Stained Hardwood Crown, Chair, and Base)	\$2,737.80	to	\$4,064.60	\$3,323.73
Protect / Remove / Reinstall All Light Fixtures	\$5,520.00	to	\$8,694.00	\$7,327.80
Vinyl Wallcovering (LY 54")	\$18,848.11	to	\$24,091.63	\$21,053.65
Window Treatments (with Hardware and Installation)	\$48,517.08	to	\$72,750.16	\$60,634.68
Operable Partition Wallcovering	\$7,223.62	to	\$9,394.09	\$8,123.44
Meeting Rooms Softgoods Renovation Cost Subtotal	\$113,911.63	to	\$157,585.91	\$135,441.46
Meeting Rooms Softgoods Renovation Cost Per SF	\$37.97	to	\$52.53	\$45.15

Prototype Hotel: 200 guestrooms, 20 suites, 6 stories (5 with guestrooms), 37 bays/floor Other assumptions and allowances are listed in each section below.

Meeting Rooms - Add for a Full Renovation				
	R	ANGE		AVERAGE
Additional Demolition	\$35,843.01	to	\$40,645.97	\$37,807.21
Banquet Chairs	\$50,923.20	to	\$68,109.78	\$59,622.58
Artwork, Accessories, and Mirrors (Installed)	\$35,032.39	to	\$52,593.59	\$43,801.63
Articulated Drywall Ceiling (New)	\$34,731.60	to	\$54,240.75	\$43,299.35
Decorative Lighting	\$40,258.84	to	\$64,743.19	\$52,648.30
Electrical	\$30,108.13	to	\$37,635.16	\$32,667.32
HVAC	\$23,297.96	to	\$32,258.71	\$26,765.77
Life Safety	\$15,233.28	to	\$19,758.46	\$17,392.82
Architectural Lighting	\$44,803.76	to	\$62,098.02	\$53,280.63
Millwork Running Trim (Stained Hardwood Crown, Chair, and Base)	\$18,225.00	to	\$27,874.80	\$21,824.36
Millwork Serving Stations	\$50,807.47	to	\$67,743.29	\$58,917.84
Operable Partitions (New, Manual)	\$79,200.00	to	\$118,800.00	\$100,266.91
AV Infrastructure: Ceiling speakers and cabling; input/output plates and cabling; control plates and cabling and processors; rack in AV room with audio processing and amplification; CAT 6 AVnet cabling; retractable projection screens built into ceiling, ceiling attachments for portable projectors. Portable equipment by others.	\$56,878.50	to	\$99,528.45	\$85,317.75
Meeting Rooms Full Renovation Additional Cost Subtotal	\$515,343.14	to	\$746,030.17	\$633,612.47
Meeting Rooms Full Renovation Additional Cost Per SF	\$171.78	to	\$248.68	\$211.20

#### **Board Room Softgoods Renovation**

Assume two, 2-bay board rooms, each approximately 26' x 28' (1,456 SF) with upgraded finishes. Ceiling 12' AFF, double coffered.

	R.	ANGE		AVERAGE
Demolition	\$3,479.16	to	\$4,383.74	\$3,903.62
Carpet and Pad	\$8,612.93	to	\$10,175.20	\$9,383.27
Paint Articulated Drywall Ceiling	\$728.00	to	\$1,092.00	\$923.15
Paint Doors and Trim	\$600.00	to	\$722.60	\$640.52
Millwork Running Trim (Refinish - Stained Hardwood Crown, Chair, and Base)	\$963.52	to	\$1,625.84	\$1,247.70
Protect / Remove / Reinstall All Light Fixtures	\$230.00	to	\$483.00	\$372.60
Vinyl Wallcovering (LY 54")	\$7,539.25	to	\$9,636.65	\$8,421.46
Window Treatments (with Hardware and Installation)	\$6,049.25	to	\$9,094.03	\$7,571.29
Executive Chairs	\$26,423.62	to	\$34,121.84	\$30,265.79
Board Room Softgoods Renovation Cost Subtotal	\$54,625.73	to	\$71,334.90	\$62,729.40
Board Room Softgoods Renovation Cost Per SF	\$37.52	to	\$48.99	\$43.08

Prototype Hotel: 200 guestrooms, 20 suites, 6 stories (5 with guestrooms), 37 bays/floor Other assumptions and allowances are listed in each section below.



Board Room - Add for a Full Renovation				
	R	ANGE		<b>AVERAGE</b>
Additional Demolition	\$17,395.81	to	\$19,726.85	\$18,349.10
Artwork, Accessories, and Mirrors (Installed)	\$3,075.69	to	\$4,628.53	\$3,847.97
Articulated Drywall Ceiling (New)	\$16,856.40	to	\$26,324.84	\$21,014.62
Decorative Lighting	\$7,208.24	to	\$12,228.69	\$9,765.66
Electrical	\$30,139.20	to	\$37,799.58	\$34,015.44
HVAC	\$11,307.27	to	\$15,656.23	\$12,990.32
Life Safety	\$7,393.22	to	\$9,589.44	\$8,441.32
Architectural Lighting	\$29,355.43	to	\$40,686.62	\$34,909.47
Millwork Running Trim (Stained Hardwood Crown, Chair, and Base)	\$7,290.00	to	\$11,149.92	\$8,729.74
Millwork Serving Stations	\$40,645.97	to	\$54,194.63	\$47,134.28
Board Room Conference Table	\$16,172.36	to	\$24,400.00	\$20,261.54
AV Infrastructure: Ceiling speakers and cabling; wall and floor input/output plates and cabling; control plates and cabling and processors; rack in AV room with audio processing and amplification; array of ceiling rigging points with CAT 6 AVnet cabling and power (power by others); retractable projection screens. Portable equipment by others.	\$24,559.50	to	\$42,979.65	\$36,839.25
Board Room Full Renovation Additional Cost Subtotal	\$211,399.09	to	\$299,364.97	\$256,298.69
Board Room Full Renovation Additional Cost Per SF	\$145.19	to	\$205.61	\$176.03

#### **Exercise Facility Softgoods Renovation**

Assume an exercise facility of approximately 28' x 65' (1,820 SF). Ceiling 12' AFF.

	R	ANGE		AVERAGE
Demolition	\$4,348.95	to	\$5,479.68	\$4,879.52
Artwork (Installed)	\$2,065.71	to	\$3,102.96	\$2,579.84
Clock	\$188.18	to	\$265.60	\$227.85
Hamper	\$961.18	to	\$1,247.62	\$1,104.04
Towel Caddy	\$1,039.68	to	\$1,345.22	\$1,192.45
Sport Flooring	\$32,483.52	to	\$35,490.00	\$33,978.70
Mirrors	\$2,484.00	to	\$3,960.00	\$3,329.88
Paint Drywall Ceiling	\$910.00	to	\$1,383.20	\$1,191.83
Paint Doors and Trim	\$480.00	to	\$810.00	\$571.59
Remove and Reinstall Exercise Equipment	\$5,376.45	to	\$7,903.38	\$6,634.54
Vinyl Wallcovering (LY 54")	\$4,244.66	to	\$5,828.37	\$4,892.82
Window Treatments (with Hardware and Installation)	\$659.88	to	\$983.45	\$821.49
Exercise Facility Softgoods Renovation Cost Subtotal	\$55,242.21	to	\$67,799.49	\$61,404.55
Exercise Facility Softgoods Renovation Cost Per SF	\$30.35	to	\$37.25	\$33.74

Prototype Hotel: 200 guestrooms, 20 suites, 6 stories (5 with guestrooms), 37 bays/floor Other assumptions and allowances are listed in each section below.

Exercise Facility - Add for a Full Renovation				
	R	ANGE	·	AVERAGE
Additional Demolition	\$21,744.76	to	\$24,658.56	\$22,936.37
Articulated Drywall Ceiling (New)	\$21,070.50	to	\$24,592.75	\$23,322.69
Exercise Equipment (Installed)	\$91,642.66	to	\$119,131.64	\$105,387.33
Electrical	\$18,265.60	to	\$22,832.00	\$19,818.17
HVAC	\$14,134.09	to	\$19,570.28	\$16,237.90
Life Safety	\$9,241.52	to	\$11,986.80	\$10,551.64
Architectural Lighting	\$27,180.95	to	\$37,672.80	\$32,323.59
Millwork Lockers	\$26,882.26	to	\$31,237.18	\$28,756.85
TVs and Mounts (42", including Programming Allowance)	\$5,889.43	to	\$6,541.13	\$6,217.41
Water Fountain	\$3,584.30	to	\$5,268.92	\$4,423.03
Sound System	\$3,246.03	to	\$7,384.72	\$5,480.39
Exercise Facility Full Renovation Additional Cost Subtotal	\$242,882.11	to	\$310,876.78	\$275,455.37
Exercise Facility Full Renovation Additional Cost Per SF	\$133.45	to	\$170.81	\$151.35

#### **Outdoor Pool**

Assume a 50' x 75' (3,750 SF) pool and a 20'-wide deck, approximately 6,600 SF surface.

		R	ANGE		AVERAGE
ADA Lift		\$8,050.00	to	\$16,905.00	\$12,351.00
Pool Furniture		\$52,779.00	to	\$79,168.00	\$65,973.67
Pool Equipment		\$23,895.34	to	\$37,635.16	\$30,824.99
Resurface Pool Bottom		\$43,125.00	to	\$71,250.00	\$52,162.50
Resurface Pool Deck (Kool Deck)		\$42,900.00	to	\$77,550.00	\$58,729.91
Signage (Life Safety, Pool Rules)		\$1,150.00	to	\$3,018.75	\$2,156.25
	Outdoor Pool Renovation Cost Subtotal	\$171,899.34	to	\$285,526.91	\$222,198.31
	Outdoor Pool Renovation Cost Per SF	\$16.61	to	\$27.59	\$21.47

#### **Indoor Pool**

Assume a 50' x 75' (3,750 SF) pool and a 12'-wide deck, approximately 3,576 SF surface.

	·	R	ANGE		AVERAGE
ADA Lift		\$8,050.00	to	\$16,905.00	\$12,351.00
Architectural Lighting		\$134,545.70	to	\$186,480.34	\$160,001.75
Drywall Ceiling (New, from Scaffolding)		\$50,029.98	to	\$72,072.00	\$58,072.75
Paint Doors and Trim		\$900.00	to	\$1,083.89	\$960.78
Pool Deck Tile		\$67,384.86	to	\$94,338.80	\$76,144.89
Pool Equipment		\$23,895.34	to	\$37,635.16	\$30,824.99
Pool Furniture		\$20,711.33	to	\$31,077.92	\$25,894.45
Pool Pak HVAC		\$227,927.70	to	\$275,585.31	\$250,582.33
Replace Doors (Storefront)		\$1,728.00	to	\$2,634.46	\$2,118.57
Resurface Pool Bottom		\$43,125.00	to	\$71,250.00	\$52,162.50
Wall Tile		\$63,026.35	to	\$85,535.76	\$70,409.44
Decorative Water Feature (Allowance)		\$41,816.85	to	\$76,524.83	\$59,630.82
Signage (Life Safety, Pool Rules)		\$1,150.00	to	\$3,018.75	\$2,156.25
	Indoor Pool Renovation Cost Subtotal	\$684,291.11	to	\$954,142.23	\$801,310.51
	Indoor Pool Renovation Cost Per SF	\$93.41	to	\$130.24	\$109.38

Prototype Hotel: 200 guestrooms, 20 suites, 6 stories (5 with guestrooms), 37 bays/floor Other assumptions and allowances are listed in each section below.



Outdoor Amenities					
		R/	ANGE		AVERAGE
Stone Paving at Arrivals		\$73,776.86	to	\$108,649.13	\$86,586.39
Outdoor Furniture		\$63,142.05	to	\$94,712.03	\$78,927.21
Fire Pit		\$17,250.00	to	\$36,225.00	\$27,945.00
Outdoor Lighting		\$22,103.19	to	\$48,298.46	\$35,705.61
Patio Landscaping		\$23,297.96	to	\$34,498.90	\$28,883.49
Water Feature		\$89,607.53	to	\$106,005.70	\$97,307.80
Outdoor Audio System		\$12,545.05	to	\$26,344.61	\$19,695.73
	Outdoor Amenities Renovation Cost Subtotal	\$301,722.64	to	\$454,733.83	\$375,051.24

#### **Outdoor Parking**

Typically, hotels in this market segment do not have outdoor parking.

#### Structured Parking

Assume 352 parking spaces, 9' x 18', and 25'-wide aisles.

	R	ANGE		AVERAGE
Concrete Sealer and Traffic-bearing Membrane	\$367,904.13	to	\$482,874.17	\$423,089.75
Lighting Upgrades	\$20,700.00	to	\$24,150.00	\$22,287.00
Paint Ceilings, Columns, etc.	\$92,956.25	to	\$195,208.12	\$150,589.12
Stripe Spaces	\$5,280.00	to	\$14,080.00	\$10,262.42
Structured Parking Renovation Cost Subtotal	\$486,840.38	to	\$716,312.29	\$606,228.28
Structured Parking Renovation Cost Per Space	\$1,383.07	to	\$2,034.98	\$1,722.24

Landscaping					
		R	ANGE		AVERAGE
Landscaping Allowance		\$107,529.03	to	\$150,540.64	\$128,676.41
	Landscaping Renovation Cost Subtotal	\$107,529.03	to	\$150,540.64	\$128,676.41

Prototype Hotel: 200 guestrooms, 20 suites, 6 stories (5 with guestrooms), 37 bays/floor Other assumptions and allowances are listed in each section below.

Common Additives				
	R/	ANGE		AVERAGE
New RFID Key System	\$345.00	to	\$483.00	\$424.35
Elevator Cab Finishes	\$29,869.18	to	\$38,889.67	\$34,182.28
Elevator Modernization				
Traction, per Cab	\$177,064.47	to	\$219,187.18	\$196,578.84
Escalator Modernization	\$358,430.10	to	\$526,892.25	\$442,302.75
Electronic Signage Boards				
Basic System - One Lobby Screen (42" diag.)	\$29,869.18	to	\$48,925.71	\$39,534.84
Additional Lobby / Prefunction Screens	\$9,956.39	to	\$16,308.57	\$13,178.28
Additional Meeting Room Door Screen (18" diag.)	\$8,960.75	to	\$11,165.10	\$9,987.06
Four-Pipe Vertical Fan Coil Unit Direct Replacement with Drywall Repair	\$3,058.46	to	\$5,495.93	\$4,487.38
Laundry Equipment (Direct Equipment Replacement with Access)				
75# Washer	\$23,895.34	to	\$32,617.14	\$28,148.71
125# Dryer	\$35,843.01	to	\$45,162.19	\$40,215.86
Ironer / Folder	\$119,476.70	to	\$135,486.58	\$126,024.02
Porte Cochere - Re-image: Demolish and Replace	\$59,738.35	to	\$132,977.57	\$97,803.63
Guestroom ADA Modifications				
Bathtub Room	\$36,918.30	to	\$49,343.88	\$41,236.19
Roll-in Shower Room	\$43,125.00	to	\$55,200.00	\$47,253.50
Exterior Signage - Monument - New Graphics on Existing Sign	\$17,921.51	to	\$23,835.60	\$20,777.00
Exterior Signage - New Exterior Brand Sign in Existing Location	\$47,790.68	to	\$57,707.25	\$52,283.00
Power-operated, Bi-parting Entrance Doors (Inner and Outer at a Vestibule)	\$22,000.00	to	\$35,640.00	\$31,686.58
Fireplace - Natural Gas with Stone Hearth and Surrounding Wall (Public Area)	\$20,125.00	to	\$30,187.50	\$26,217.50
Replace Guestroom Entry Door and Hardware	\$921.00	to	\$1,750.88	\$1,278.38
Replace Guestroom Connecting Doors and Hardware	\$1,960.95	to	\$2,565.00	\$2,309.59
Replace Corridor Service Doors and Hardware	\$1,610.00	to	\$2,233.88	\$1,953.28
Replace Guestroom Closet Door with Pair of Swing Doors and Hardware	\$650.00	to	\$1,092.50	\$849.96
Replace Guestroom Bath Door with Barn Door and Hardware	\$1,105.00	to	\$1,947.00	\$1,394.77



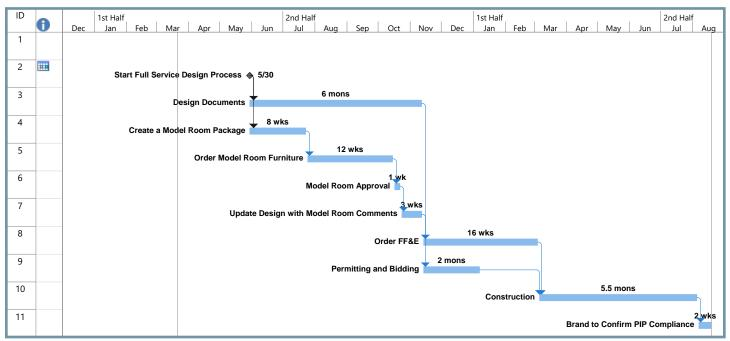


Determining the budget for a project is just one step in the renovation process. It is also important to develop a thorough and achievable project schedule to help make the project a reality. We have put together the following conceptual schedules to serve as a guide when creating your own project schedule.

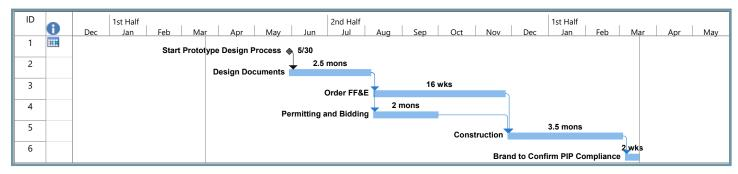
- Full-service Hotel
- Select Service Hotel Prototype Design
- Select Service Hotel Custom Design

These schedules are not intended to be one size fits all. Each project is unique. However, these durations can assist you and be a check point when developing your project-specific schedule.

## FULL SERVICE HOTEL Sample Renovation Schedule



## SELECT SERVICE HOTEL Sample Renovation Schedule | Prototype Design



## SELECT SERVICE HOTEL Sample Renovation Schedule | Custom Design



### FREIGHT AND WAREHOUSE PRICING

Provided by Audit Logistics

#### ESTIMATED PERCENTAGES FOR FREIGHT AND WAREHOUSING

ECONOMY					
	Freight	Warehousing			
Guestrooms	10.50%	6.50%			
Public Space	n/a	n/a			

EXTENDED STAY			
	Freight	Warehousing	
Guestrooms	10.50%	5.50%	
Public Space	14.75%	n/a	
		•	

MIDSCALE		
	Freight	Warehousing
Guestrooms	8.00%	4.00%
Public Space	10.50%	n/a
		.,,,,,

UPSCALE				
	Freight	Warehousing		
Guestrooms	6.25%	3.50%		
Public Space	8.50%	3.50%		
	-			

UPPER UPSCALE			
	Freight	Warehousing	
Guestrooms	5.50%	3.00%	
Public Space	7.50%	3.00%	

LUXURY			
	Freight	Warehousing	
Guestrooms	5.00%	3.00%	
Public Space	6.75%	3.00%	

These percentages are intended to provide a baseline idea for these costs when completing your budget. There are several considerations that can influence this percentage including:

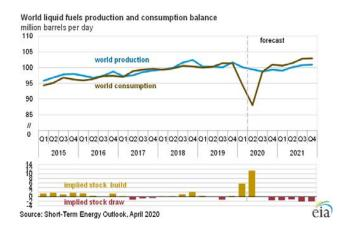
- 1. Vendor Selection
  - Factory FOB
  - Country of Origin
  - Packing Techniques
- 2. Schedule and Lead Times
  - Expedited Shipping
  - Storage Duration
- 3. Fuel Surcharges
- 4. Final FF&E Budget
- 5. Duty and Tariff Charges
- 6. Special Project Dispensations
- 7. Natural Disasters, Acts of War, or Terror

### FREIGHT AND WAREHOUSE PRICING

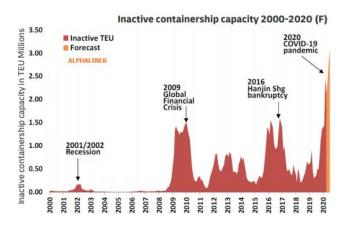
Provided by Audit Logistics

#### **VARIABLES**

**FUEL PRICES** | Fuel prices experienced a decline based on COVID-19 and reduced consumption globally. Once travel begins to increase, prices are anticipated to increase back to pre-COVID-19 prices.



**RECORD DECREASE IN INTERNATIONAL SHIPPING** | Asia-Pacific containers held steady during COVID-19 as shipping companies reduced capacity. International air freight costs were at an all-time high as airlines decreased capacity.



ALTERNATE PORTS OF ENTRY | Utilization of alternative ports for casegoods entering the U.S. can reduce costs significantly. Lead time for transit from Asia increases approximately 2 weeks to travel through Panama Canal. CO2 emissions and fuel consumption are reduced as well as the risk of damage.




**WAREHOUSE RATES** | Warehouse rates will remain stable, but could see up to a 20% decrease in some markets due to COVID-19 business disruption.

















BOULDER I CHICAGO I DALLAS I LONDON

World Leader in FF&E and OS&E Purchasing

www.benjaminwest.com 303.530.3885

# AUDIT | LOGISTICS

Freight, Warehouse & Installation Management

### Cross Logistics off Your List

You have a whole project to worry about. It's our job to make sure it stays on schedule.

One Call and it's Done: 303.951.9000

You have a lot on your plate. It's our job to get you the things you need.













Pre Construction / Project Development Services

Turn-Key Interior & Exterior Renovations

SUSTAINovation® Renovations

Complete Project Oversight from Concept to Completion

Maintenance, Repair & Emergency Services


www.ADDASTAR.COM 732.751.2522

EXPERIENCE. INTEGRITY. EXCEPTIONAL SERVICE.

RESORTS | LIFESTYLE | FULL SERVICE | SELECT SERVICE | CONFERENCE CENTER

With a national reach The Allied Group has been exceeding client expectations since 1987.



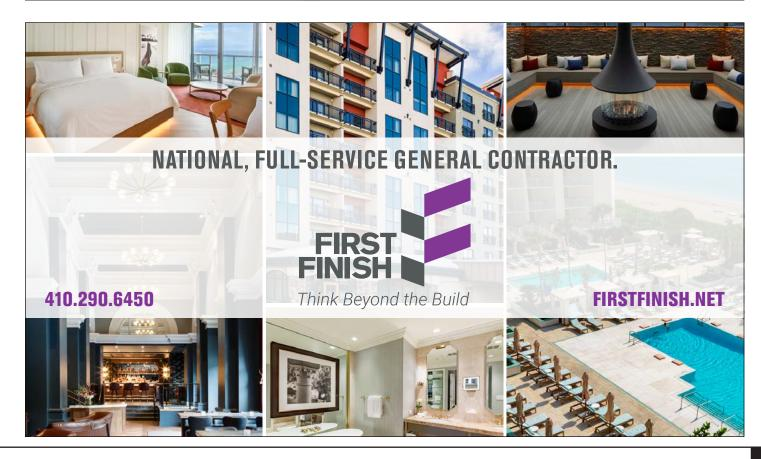




Reliance Construction is a bold and innovative company dedicated solely to hotel and restaurant renovations. We do awesome work that we are extremely proud of, yet it's the relationships we build that humble us the most.


Over the years , we have developed extraordinary relationships with architects, designers, vendors, and subcontractors and we consider each one an essential part of the Reliance Team. Together, we form a finely tuned orchestra that constructs masterpieces — at least we think so.

From the renovation of a single suite to multi-million dollar public space, guestrooms. restaurants, and entertainment venues, Reliance Construction ensures that your renovation experience is as seamless as possible.









A

**AMS Automated Manifest System** | An application that expedites the clearance of cargo for the subsequent release of containers when imported to U.S.A. through electronic submission of cargo manifests in lieu of bulk paper manifests.

Americans with Disabilities Act of 2010 (ADA) | The Americans with Disabilities Act of 1990 established the clear and comprehensive prohibition of discrimination on the basis of disability. Hotels in the United States are required to adhere to the ADAAG (The Americans with Disabilities Act Accessibility Guidelines), which outline the minimum standards to make places of lodging accessible to those of disabilities. In 2010, the Department of Justice issued revised regulations that all hotels must comply with since March 15, 2012.

Arrival Notice | An advisory that the carrier or forwarder sends to the consignee advising of goods coming forward for delivery. Pertinent information such as bill of lading number, container number, total charges due from consignee, etc. are included and sent to consignee prior to vessel arrival. This is done gratuitously by the carrier or forwarder to ensure smooth delivery, but there is no obligation by the carrier or forwarder to do so. The responsibility to monitor the transit and present himself to take timely delivery still rests with the consignee.

**Automated Manifest System (AMS)** | An application that expedites the clearance of cargo for the subsequent release of containers when imported to the U.S. through electronic submission of cargo manifests in lieu of bulk paper manifests.

**Average Daily Rate (ADR)** | The average daily rate charged by a hotel for one room for one day; calculated by dividing the total room revenue by the actual rooms occupied.

**Awkward Cargo** | Cargo of irregular size that can either be containerized (packaged in container) or non-containerized (without equipment associated with) during transportation. It requires prior approval on a case-by-case basis before confirmation of booking.

**Axle Load** | Maximum load permitted to be carried on each axle of a motor vehicle.

**A8A Manifest** | A form issued by a licensed Customs broker which allows CCRA to monitor in-bound shipments as they move through Canada.

**A/E Fees** | Architecture and Engineering fees for a project that are part of the soft costs of a project budget.



**Bay** | A term used to describe an area that is defined by the building's structural system. Each structural bay forms the basic unit size for a single guestroom.

**Berth** | The place beside a pier, quay, or wharf where a vessel can be loaded or unloaded.

**Block Train** | Railcars grouped in a train by destination so that segments (blocks) can be uncoupled and routed to different destinations as the train moves through various junctions. This eliminates the need to break up a train and sort individual railcars at each junction.

**Bonded Carrier** | A carrier licensed by U.S. Customs to carry Customs-controlled merchandise between Customs points.

**Bonded Warehouse** | A warehouse authorized by Customs for storage of goods on which payment of duties is deferred until the goods are removed.

**Booking** | Arrangement with a steamship company for the acceptance and artage of freight.

**Booking Number** | A reference number for bookings registered with a carrier. It should be unique without duplication for a three-year period.

**Box** | Common term for an ocean-going freight container.

**Brand** | The trade name of a hotel. Most major hotel companies have groups of hotel brands, each brand targeting a different industry segment. (e.g. Parent company Marriott owns many hotel brands: Fairfield Inn, Courtyard, TownePlace Suites, etc.)

**Broker** | An individual, partnership, or corporation that arranges transportation service for client companies.

**Break-bulk Cargo** | Goods shipped loose in the vessel hold and not in a container.

**Broken Stowage** | The spare volume of a container of the cargo hold of a vessel where no cargo is stowed. It is a reflection of the bad stowage of the container or the vessel.

**Budget** | An itemized forecast of the expenses expected for a renovation or construction project. A complete budget should contain all construction and installation costs, FF&E costs, systems costs, professional fees, operating supplies and equipment costs, pre-opening expenses, freight, tax, warehousing, land costs, and a contingency amount.

**Bulk Carriers** | Vessels carrying dry, liquid, grain, not packaged, bundled, or bottled cargo and loaded without marks and number or count.

**Bull Rings** | Cargo-securing devices mounted in the floor of containers which allow lashing and securing of cargoes.

Bunker Adjustment Factor (BAF)/Bunker Surcharge (BSC) | Surcharges assessed by the carrier to freight rates to reflect current cost of bunker.

**Bunker** | Heavy oil used as fuel for ocean vessels.

## C

Canada Customs and Revenue Agency (CCRA) | Canadian government Customs authority.

Capital or Capitalized Expense (CapEx) | Capital expenditures for this study are broadly defined as all improvements made to the physical building of a hotel that would be capitalized as opposed to expensed for accounting purposes.

**Cargo Manifest** | A manifest that lists only cargo, without freight and charges.

**Carrier** | Any individual, company or corporation engaged in transporting cargoes.

**Carriers Owned Containers (COC)** | The containers used for the transportation of cargoes belonging to the property of the carriers.

Casegoods / Hardgoods | Hard furniture such as dressers, chests, nightstands, headboards, tables, etc.

**C-corporation** | A business that is a completely separate entity from its owners, unlike a partnership. C-corporations are taxed under Subsection C of the Internal Revenue Code. Most major companies are treated as C-corporations for Federal tax purposes.

**Cells** | The construction system employed in container vessels that permits containers to be stowed in a vertical line, with each container supporting the one above it inside the cargo hold.

**Cellular Vessel** | A vessel designed with internal ribbing to permit the support of stacked containers. See "Containership."

**Certificate of Origin** | Document certifying the country of origin of goods, which is normally issued or signed by the relevant government department, Chamber of Commerce, or embassy of the exporting country.

**CFR** | A pricing term indicating that the cost of the goods and freight charges are included in the quoted price.

**CFS/CFS** | A kind of cargo movement by container. Delivered loose at origin point with vanning by carrier, devanned by carrier at destination, and picked up loose at destination.

**Chassis** | A wheeled flat-bed constructed to accommodate containers moved over the road. Also termed as "Trailers."

Closing | The published deadline for export cargo or containers to be accepted for a sailing of the carrier. CY closing is applicable to FCLs and CFS closing is applicable to LCLs. Normally, CFS closing is around 24 hours ahead of CY closing, depending on the complexities of export Customs clearance formalities at the country. See "Late-Come."

**Connecting Carrier Agreement (CCA)** | An agreement of freight rates for connections between feeder ports and the ports of call of vessels.

**Consolidated Cargo** | Cargo containing shipments of two or more shippers, usually shipped by a firm called a consolidator. The consolidator takes advantage of lower FCL rates, and savings are passed on to shippers.

**Consolidation** | The combination of many small shipments into one container.

**Consolidator** | A person or firm performing a consolidation service of small lots of cargo for shippers.

**Consortium** | A group of carriers pooling resources, normally container vessels, in a trade lane to maximize their resources efficiently.

**Construction Management** | A construction delivery method in which the Construction Manager solicits bids from and holds all contracts with the individual subcontractors that are performing the construction work on a project. A Construction Manager generally works either for a flat fee or for a percentage of the total construction cost.

**Container** | A van-type body that can be relatively easily interchanged between trucks, trains, and ships.

**Container Freight Station (CFS)** | Consolidation depots where parcels of cargo are grouped and loaded into containers. Alternatively, inbound cargo in a container are devanned for deliveries to consignees as LCLs.

Container Load Plan (CLP) | A document prepared to show all details of cargo loaded in a container, e.g. weight (individual and total), measurement, markings, shippers, consignees, the origin and destination of goods, and location of cargo within the container. A Container Load Plan is either prepared by the cargo consolidator or the shipper that ships its cargo on FCL terms.

**Container Number** | The unique identification of a container.

**Container Seal Number** | A number embossed on high-security seals for closing up containers which will serve identification purposes.

**Container Size** | The length of a container i.e. 20', 40' and 45' (feet).

**Containership** | An ocean vessel specifically designed to carry ocean cargo containers. It is fitted with vertical cells for maximum capacity.

**Container Terminal** | A facility which allows container vessels to berth alongside for the operations of loading and unloading of containers. Shippers deliver their export containers to the Container Terminal awaiting for loading onto container vessels whilst consignees at ports take delivery of containers from the Container Terminal after they are unloaded from the container vessels.

**Container Type** | Containers are classified under different types, e.g. dry cargo, reefer, open top, flatrack, open-side, etc.

**Container Yard (CY)** | A facility inside or outside the Container Terminal that accepts laden export containers from shippers or laden import containers for delivery to consignees.

**Contingency** | Part of the budget that is reserved for unforeseen conditions. Commonly calculated as a percentage of total project cost, but can also be a set amount.

**Controlled Atmosphere (CA)** | An atmosphere in which oxygen, carbon dioxide, and nitrogen concentrations are regulated, as are tempurature and humidity.

Cost and Freight (C&F) A term of trading in which the buyer of the goods pays an amount that covers the cost of the goods plus the cost of transporting the goods from origin to the port of discharge or final destination.

Cost, Insurance, and Freight (CIF) A term of trading in which the buyer of the goods pays for the cost of the goods, the cost of transporting the goods from origin to the port of discharge or final destination, and the insurance premium for a maritime insurance policy for the value of the order.

**Cost Per Key** | The total renovation cost for the hotel divided by the number of "keys" (or rooms) in the hotel. Different owners and consultants may calculate this in different ways.

**Cost Per Square Foot** | The renovation cost of a given area of a hotel, e.g. ballroom, divided by the area of that space.

**Cube the Shipment** | Measure the total cubic feet of the shipment.

Currency Adjustment Factor (CAF) | An ancillary charge on ocean freight to compensate for exchange rate fluctuations.

Customs Bonded Warehouse | A publicly - or privately - owned warehouse where dutiable goods are stored pending payment of duty or removal under bond. The storage or delivery of goods are under the supervision of customs officers, and if the warehouse is privately-owned, the keeper has to enter into a bond as indemnity in respect of the goods deposited, which may not be delivered without a release from Customs.

**Customs Broker** | A private business that provides documentation and entry preparation services required by CCRA and U.S. Customs on behalf of an importer/exporter of record. Hired by an importer to carry out Customs-related responsibilities and covered by power of attorney to act on behalf of the importer/exporter of record.

**Customs House** | A government office where import duties, etc. on foreign shipments are handled.

**Customs House Broker** | An individual or firm licensed to enter and clear goods through Customs.

**Customs Self Assessment (CSA)** | A joint Canada/ U.S. border initiative aimed at speeding up the Customs process on low-risk shipments.

**Customs-Trade Partnership Against Terrorism (C-TPAT)** | A joint government and trade community initiative in developing, enhancing, and maintaining effective security processes throughout the global supply chain.

**Customs Valuation** | The determination of the value imported goods for the purpose of collecting ad valorem duties.

**Cut-off Time** | Latest possible time the cargo of container may be delivered to the vessel or designated point. See "Closing."

**Cwt.** | Hundredweight (100 pounds in the U.S., 112 pounds in the U.K.).

**CY/CFS** | Cargo loaded in a full container by a shipper at origin, delivered to a CFS facility at destination, and then devanned by the carrier for loose pickup.

**CY/CY** | Cargo loaded by the shipper in a full container at origin and delivered to the carrier's terminal at destination for pickup intact by consignee.



**Dangerous and Hazardous (D&H)** | See "Dangerous Goods."

**Dangerous Goods** | The term used by I.M.C.O. for hazardous materials that are capable of posing a significant risk to health, safety, or property while being transported.

**Deadweight (D.W.)** | The number of tons of cargo, stores, and bunker fuel a ship can carry and transport. See "Deadweight Tonnage."

**Deadweight Tonnage (D/W)** | The number of total weight tons of cargo, stores, and bunker fuel that a vessel can carry and transport. It is the difference between the number of tons of water a vessel displaces "light" and the number of tons it displaces when submerged to "load line."

**Dedicated Unit Train** | A unit train operated by various railroads for exclusive usage.

**Delivered Duty Paid (DDP)** In DDP, the shipper clears the goods for export and is responsible for making them available to the buyer at the named place of destination, cleared for import, and paid duty and tax.

**Delivered Duty Unpaid (DDU)** In DDU, the shipper clears the goods for export and is responsible for making them available to the buyer at the named place of destination, not cleared for import.

**Delivery Order** | A document authorizing delivery to a nominated party of cargo in the care of a third party. The document is issued by a carrier or a forwarder on surrender of a bill of lading and then used by the merchant to transfer title by endorsement.

**Destination Delivery Charge (DDC)** | A charge assessed by the carrier for the handling of a full container at destinations. The term is more commonly used in the U.S. trade.

**Detention (Demurrage)** | Charges raised by the carrier or the forwarder for detaining a container/trailer at customer premises for a period longer than that provided in the tariff of the carrier or the forwarder.

**Devanning** | The removal of cargo from a container. Also known as unstuffing, unloading, or stripping.

**Differential Rate** | An amount added to or deducted from the base rate to make a rate to or from some other point or via another route.

**Dock Receipt** | A document used to acknowledge receipt of cargo or container at a CFS, a CY, or a Container Terminal. When delivery of an expert shipment is completed, the operator's agent in exchange for the ocean or house of bill of lading.

**Door-to-Door** | Through transportation of a container and its cargo from consignor's premises to consignee's premises.

**Double-deck Load** | A second tier of cargo placed on top of the first tier.

**Double Stack Train (DST)** | Rail or train capable of carrying two 40' containers, one on top of the other.

**Drayage** | Charge made for local hauling by dray or truck; road transportation between the nearest ocean port or railway terminal and the stuffing/destuffing place.

**Dry Cargo** | Cargo that does not require temperature control.

**Dry-Bulk Container** | A container constructed to carry grain, powder, and other free-flowing solids in bulk.

**Dunnage** | Lumber or other material used to brace materials in carrier's equipment or containers.

**Dwell Time** | Expressed in terms of number of days that a container changed from one status to another, e.g. from inbound load to empty available to outbound load. The shorter the dwell time, the more efficient the container utilization will be.



**Empty Depot** | A container yard used for the storage of empty containers.

**Ex Works** | An INCOTERMS term of sale in which the buyer is responsible for taking delivery of the goods at the premises of the factory. Also known as "F.C.A."

**Export Declaration** | A government document permitting designated goods to be shipped out of the country.



FCA | Free Carrier. See "Ex-Works."

FCL/FCL | See "CY/CY."

FCL/LCL | See "CY/CFS."

**Federal Maritime Commission (FMC)** | U.S. government agency responsible for the regulation of all maritime activities.

**FF&E** (Furniture, Fixtures, & Equipment) | Pieces of movable furniture, fixtures, or other equipment that have no permanent connection to the structure of a building or utilities.

**Final Destination** | The place at which the carrier or the forwarder actually turns over the container or cargo to the consignee of its agent. It is the end of liability of carriers or forwarders.

**Flash Point** | A temperature at which certain flammable cargo will trigger and spontaneously ignite. It is an IMCO standard information requirement for dangerous goods.

**F.O.B. Destination** | Changes the location where title and risk pass. Under this arrangement, title and risk remain with the seller until they have delivered the freight to the delivery location specified in the contract.

**F.O.B. Origin** | Title and risk pass to the buyer at the moment of the seller's delivery to the carrier. The parties may agree to have title and risk pass at a different time or to allocate freight charges by a written agreement.

**Force Majeure** | Force of nature. Accidents or incidents caused by the forces of nature, which are beyond the power of people to control.

**Foreign Exchange Controls** | Government restrictions on the use of currency, bank drafts, or other payment types to regulate imports, exports, and trade balances.

Forty Foot (40') Equivalent Unit (FEU) | Commonly describes a 40-foot container or two TEUs.

**Free Along Side (FAS)** | A basis of pricing meaning the price of goods alongside a transport vessel at a specified location. The buyer is responsible for loading the goods onto the transport vessel and paying all of the cost of shipping beyond that location.

**Free and Secure Trade (FAST)** | A joint Canada/U.S. border security agreement, of which C-TPAT and PIP are the main initiatives.

**Free In and Out (FIO)** | A term used in ship-chartering whereby the owner of the ship is not responsible for any charges incurred in the ports of loading or unloading.

**Free On Board (FOB)** | The seller agrees to deliver merchandise, free of all transportation expense, to the place specified by the contract. Once delivery is complete, the title to all the goods and the risk of damage becomes the buyer's.

Free Storage Period (FSP) | A carrier offers a period of time, normally three to five days, at destinations whereby imported containers or cargo are allowed to be taken for delivery by consignees free of any storage charge. After the FSP, there will be an overtime storage charge or demurrage levied by the carriers to the consignee. When bulk shipments are involved, the carriers are prepared to negotiate a longer FSP with the consignees.

**Freight** | (a) The price paid to the carrier for the transportation of goods or merchandise by sea or air from one place to another. (b) Also used to denote goods that are in the process of being transported from one place to another.

**Freight All Kind (FAK)** | A system whereby freight is charged per container, irrespective of the nature of the cargo, and not according to a tariff.

**Freight Collect** | The freight and charges agreed upon by the shipper and carrier are payable at the destination.

**Freight Forwarder** | A freight forwarder combines less-than-truckload (LTL) or less-than-carload (LCL) shipments into carload or truckload lots. Freight forwarders are designated as common carriers. They also issue bills of lading and accept responsibility for cargo. The term may also refer to the company that fills railroad trains with trailers.

**Freight Prepaid** | Freight and charges are required to be paid by a shipper before an original bill of lading is released.

**Fuel Adjustment Factor (FAF)** | An ancillary charge on ocean freight shipments to account for fluctuations in fuel costs.

**Full Berth Terms (FBT)** | Indicates that the cost of loading and discharge is included in the steamship rate quoted. Ship owner pays these.

**Full Container Load (FCL)** An arrangement whereby the shipper packs cargo into a container provided by the carrier or the forwarder before.

**Functional Currency** | The currency of the primary economic environment of an entity. For ODFL, this is U.S. dollars.



**General Agreement on Tariff and Trade (GATT)** An international multi-lateral agreement embodying a code of practice for fair trading in international commerce.

**General Average** | An unwritten, non-statutory, international maritime law that is universally recognized and applied. It is founded on the principle that vessel and goods are parties to the same venture and share exposure to the same perils, which may require sacrifice or the incurring of extraordinary expense on the part of one for the benefit of the whole venture. It is an arrangement that will be applied when the vessel encounters serious accidents caused by force majeure.

**G.R.I.** | General Rate Increase.

**Gross Tonnage** | Applies to vessels, not to cargo. Determined by dividing by 100 the contents, in cubic feet, of the vessel's closed-in spaces.

**Gross Weight** | Entire weight of goods, packaging, and container, ready for shipment.



**Hague Rules** | These rules, set by the 1924 International Convention on Carriage of Goods by Sea, govern liability for loss or damage to goods carried by sea under a bill of lading.

Hague-Visby Rules | 1968 Revision of Hague Rules.

**Hamburg Rules** | A new set of rules that radically alters the liability that shipowners have to bear for loss or damage of goods in the courts of those nations where the rules apply, adopted in March 1978 at an international conference in Hamburg.

Harmonized Commodity Description and Coding A multi-purpose international goods-**System** classifications for manufacturers. transporters, exporters, importers, customs officials, statisticians, and others in classifying goods moving in international trade under a single commodity code. Developed under the auspices of the Customs Cooperations Council (CCC), an international customs organization in Brussels, this code is a hierarchically-structured product nomenclature containing approximately 5,000 headings and subheadings describing the articles moving in international trade. It is organized into 99 chapters arranged in 22 sections. Sections encompass an industry (e.g. Section XI, Textiles and Textile Articles), and chapters encompass the various materials and products of the industry (e.g. Chapter 50, Silk; Chapter 55, Manmade Staple Fibres; Chapter 57, Carpets). The basic code contains four-digit headings and six-digit subheadings. (The U.S. will add digits for tariff and statistical purposes.) In the U.S., duty rates will be at the eight-digit level; statistical suffixes will be at the ten-digit level.

**Haulier** | The participating carrier responsible for drayage of containers.

**Heavy Lift** | Articles too heavy to be lifted by a ship's tackle.

**Heavy-Lift Charge** | A charge made for lifting articles too heavy to be lifted by a ship's tackle.

**High Cube (HC or HQ)** | Any container that exceeds 8'-6" (102") in height, usually 9'-6".

**Hold** | It is the part of the ship below deck where the cargo is stored.

**House Bill of Lading (HB/L)** | Bill of lading issued by a forwarder or an NVOCC operator

House-to-House (H/H) | See "CY/CY"

House-to-Pier (H/P) | See "CY/CFS"

**Hull Underwriter** | The person with whom the ship hull, machinery apparel, and tackle is insured.

**HVAC** | Heating, Ventilation, and Air Conditioning system

**Import License** | A document required and issued by some national governments authorizing the importation of goods into their individual countries.

**Import Permit** | Usually required for items that might affect public health, morals, animal life, vegetation, etc. Examples include foodstuffs, feedstuffs, pharmaceuticals (human and veterinary), medical equipment, seeds, plants, and various written material (including tapes, cassettes, movies, TV tapes, or TV movies). In some countries, an import permit is the same as an import license.

**In Bond** | A term indicating that an imported shipment was not cleared by Customs at the border and is moving under a surety bond.

**In Transit** | In passage from one place to another.

**Inbound** | Inward bound. Direction of vessel or cargo going to port of discharge or final destination.

**Incentive Fees** | Management fees that are contingent upon achieving certain pre-defined levels of profitability.

**Incoterms** | A set of uniform rules codifying the interpretation of trade terms defining the rights and obligations of both buyer and seller in an international transaction, thereby enabling an otherwise complex basis of a sale contract to be accomplished in three letters. Incoterms are drafted by the International Chamber of Commerce.

**Inland Clearance Depot** | A CFS with Customs clearance facilities.

**Insulated Container** | A container insulated on the walls, roof, floor, and doors to reduce the effect of external temperatures on the cargo.

**Insulated Tank Container** | The frame of a container constructed to hold one or more thermally insulated tanks for liquids.

**Integrated Project Delivery (IPD)** | A collaborative system where the design team, contractor, and purchasing agent are all retained for the project at the beginning to create efficiencies and manage tight schedules.

**Interchange** | Transfer of a container from one party to another.

**Interior Points Intermodal (IPI)** A term used by ocean carriers to describe door-to-door delivery service.

**Intermodal** | Pertaining to transportation involving more than one form of carrier: truck, ship, and rail.

**Intermodal Transport** | Moving ocean freight containers by various transportation modes. The fact that the containers are of the same size and have common handling characteristics permits them to be transferred from truck to railroad to air carrier to ocean carrier.

**International Maritime Consultative Organization** (IMCO) | A forum in which most major maritime nations participate and through which recommendations for the carriage of dangerous goods, bulk commodities, and maritime regulations become internationally acceptable.

International Maritime Dangerous Goods (IMDG) Code | The IMCO recommendations for the carriage of dangerous goods by sea.

International Organization for Standardization (ISO) | ISO is a worldwide federation of national standards bodies from some 130 countries, one from each country. It is a non-governmental organization established in 1947 to promote the development of standardization facilitating international trade. ISO's work results in international agreements, which are published as International Standards.

**Invoice** | Documentation supplying Customs with the type of goods, quantity, price of each type, and terms of sale. The type of invoice required is determined by the shipment's value.

K

**Keel** | The main center-line structural member, running fore and aft along the bottom of a ship, sometimes referred to as the backbone.

**Key** | A term used to describe a single sellable guestroom. It may be composed of one or more structural bays. In order to qualify as a "key," it must have at least one bed and one bathroom, consisting of at least one toilet, sink, and tub or shower.

**Knot** | A unit of speed. The term "knot" means velocity in nautical miles per hour whether of a vessel or current. One nautical mile is roughly equivalent to 1.15 statute miles or 1.85 kilometers.

**Lashing** | Support for cargoes inside a container or a cargo hold to ensure they are secured and will not be subject to rolling during the voyage from origin to destination.

**Late-Come** | A term used in the liner industry when extensions are being given to the shippers against the official CY or CFS closing date and time, which carriers publish to the trade.

LCL/FCL | See "CY/CFS."

LCL/LCL | See "CY/CFS."

**Less than Container Load (LCL)** | Cargo in quantity less than required for the application of a container load rate.

**Letter of Indemnity** | Guarantee from the shipper or consignee to indemnify carriers or forwarders for costs and/or loss, if any, in order to obtain favorable action by carriers or forwarders. It is customary practice for carriers and forwarders to demand letters of indemnity from consignees for taking delivery of cargo without surrendering a bill of lading that has been delayed or is lost.

**Lien** | A legal claim upon goods for the satisfaction of some debt or duty.

**Lift-On/Lift-Off (LO-LO)** | A container ship onto which containers are lifted by crane.

**Lighter** | An open or covered barge towed by a tugboat and used mainly in harbors and inland waterways.

**Lighterage** | Refers to the carriage of cargo by lighter and the charge assessed therefor.

**Liner** | Vessel plying a regular trade/defined route against a published sailing schedule.

**Liner Terms** | Freight includes the cost of loading onto and discharging from the vessel.

**Lloyd's Registry** | An organization maintained for the surveying and classing of ships so that insurance underwriters and others may know the quality and condition of the vessels offered for insurance or employment.

**Load Factor** | Percent of loaded containers against total capacity of vessel or allocation.

**Locking Bar** | Device that secures container doors at top and bottom.

**Long Ton** | 2,240 pounds.

**Longshoreman** | Workers employed in the terminals or quays to load and unload ships. They are also known as "stevedores."

Loose | Without packing.

**Low-Bed** | A trailer or semi-trailer with no sides and with the floor of the unit close to the ground.

**Luxury Hotel** | A hotel that offers the highest level of service, facilities, guest amenities, and design and often includes special features for guests such as a spa, tennis courts, or golf course.



**Manifest** | A document that lists in detail all the bills of lading issued by a vessel or its agent or master, i.e. a detailed summary of the total cargo or containers loaded in a vessel. Used principally for customs purposes, it is also called a Bill of Lading.

**Maquiladoras** | Duty-free (for U.S. import) manufacturing plants located in Mexico.

Marine Insurance | Broadly, insurance covering loss or damage of goods at sea. Marine insurance typically compensates the owner of merchandise for losses sustained from fire, shipwreck, piracy, and various other causes but excludes losses that can be legally recovered.

Marks and Numbers | Markings placed on packages for export for identification purposes, generally a triangle, square, circle, diamond, or cross with letters and/or numbers and port discharge. They are of important use before containerization.

Master Bill of Lading (MB/L) | See "Ocean Bill of Lading."

**Master Lease** | Master Lease is one form of a short-term lease, which refers to the leasing of the containers by carriers from those leasing companies.

Master Lease Leasing Cost | Master lease leasing cost includes container rental, depot lift-on/life-off charge, on/off hire drayage, drop-off charge, off-hire repair cost, etc. Due to off-hire quota limitation, the average on-hire period is around 73 days for 20'GP and 40'GP, and 102 days for 40'HQ.

**Mate's Receipt** | A receipt signed by a mate of the vessel, acknowledging receipt of cargo by the vessel. The individual in possession of the mate's receipt is entitled to the bill of lading, which in due course is issued in exchange for that receipt.

**Maximum Payload** | Maximum cargo that can be loaded into a container either by weight or volume.

**Maximum Rate** | The highest freight rate permitted by a regulatory body to apply between points.

**Measurement Ton** | One cubic meter. One of the alternative bases of Freight Tariff.

**Microbridge** | A land bridge movement in which cargo originating from/destined to an inland point is railed or trucked to/from the water port for a shipment to/from a foreign country. The carrier is responsible for cargo and costs from origin to destination. Also known as I.P.I. or Through Service.

**Mini-Bridge** | Cargo moving from/to an inland destination on one bill of lading from/to a foreign port through two U.S. ports.

**Mini Landbridge (MLB)** | An intermodal system for transporting containers from/to a foreign country by water to/from a U.S. ocean port other than the arrival port, by rail, at through rates and documents.

**Minimum Charge** | The lowest charge that can be assessed to transport a shipment.

**MT (M/T)** | (a) Metric Ton or Cubic Meter; (b) Empty container; (c) Multimodal Transport

N

**Negotiable Bill of Lading** | Original bill of lading endorsed by shipper that is used for negotiating with banks.

**Negotiating Bank** | A bank named in the credit; examines the documents and certifies to the issuing bank that the terms are complied with.

**Net Tonnage** | A vessel's gross tonnage minus deductions of space occupied by accommodation for crew, by machinery, for navigation, and by the engine room and fuel. A vessel's net tonnage expresses the space available for passengers and cargo.

Net Operating Income (NOI) | Income after management fees and fixed charges (i.e. rent, property, and other taxes and insurance) but before replacement reserves and does not include items such as interest, depreciation, amortization, and income taxes. Income after reserves is now referred to as Adjusted Net Operating Income (but still does not include interest, depreciation, amortization, and income taxes).

**Net Weight** | Weight of the goods alone without any immediate wrappings, e.g. the weight of the contents of a tin can without the weight of the can. Also called actual net weight.

**Non-negotiable Bill of Lading** | Copy of the original bill of lading, which cannot be negotiated with banks.

Non-vessel Owning / Operating Common Carrier (NVOCC) | (a) A cargo consolidator of small shipments in ocean trade, generally soliciting business and arranging for or performing containerization functions at the port. (b) A carrier issuing a bill of lading for carriage of goods on a vessel that he neither owns nor operates.

North American Free Trade Agreement (NAFTA) | The joint Canada, Mexico, and United States treaty to reduce tariffs and trade barriers to promote cross-border economic activity.



Ocean Bill of Lading (Ocean B/L) | A bill of lading issued by the ocean-going carriers.

**Ocean Route** | The all-water transportation portion of a route.

**O.C.P. Rate** | Overland Common Point rates are generally lower than local tariff rates. They were established by the U.S. West Coast steamship companies in conjunction with railroads serving the western U.S. ports so that cargo originating from or destined to the American Midwest and East would be competitive with all-water rates via the U.S. Atlantic and Gulf ports. O.C.P. rates are also applicable to eastern Canada.

**On Board** | Cargoes or containers landed onto the cargo hold or the cells of carriers.

On Board Bill of Lading | A Bill of Lading in which a carrier acknowledges that cargo have been placed on board a certain vessel. The on-board date on the bills of lading is the date on which liabilities of the carrier start.

**On Deck** | A special stowage instruction to confine that the cargo stowage must be on deck rather than under deck.

**One-Way Lease** | The lease of containers that covers the outbound voyage only, after which the containers are returned to the lease holder at or near the agreed destination.

**Open-Top Container** | A container fitted with a solid removable roof or with a tarpaulin roof that can be loaded or unloaded from the top.

**Operator** | The entity that manages the day-to-day functions of the hotel and offers the guestrooms for sale. Some hotel owners are also operators of their hotels, others contract with hotel management companies to operate hotels on their behalf.

**Origin Receiving Charge (O.R.C.)** | A terminal handling charge levied at ports of loading.

**OS&E** | Operating Supplies and Equipment.

**Overheight Cargo** | Cargo that exceeds 9-1/2 feet in height. They normally have to be stowed in an opentop container.



**Packing List** | A document provided by the shipper detailing the packaging of the goods, including their weight and measurement, assortment, etc.

**Participating Carrier (Tariff)** | A carrier that is a party, under concurrence, to a tariff issued by another transportation line or by a tariff's publishing agent.

Partners in Protection (PIP) | A CCRA initiative designed to enlist the cooperation of private industry in efforts to enhance border security and increase awareness of customs compliance issues.

**Perishable Cargo** | Cargo subject to decay or deterioration, normally fresh food and vegetables, etc.

Pier-to-House (P/H) | See "CY/CFS."

Pier-to-Pier (P/P) | See "CY/CFS."

PIP | See "Property Improvement Plan."

Place of Acceptance | See "Place of Receipt."

Place of Delivery | See "Final Destination."

**Place of Receipt (P.O.R.)** | Location where cargo enters the care and custody of the carrier. Same as Place of Acceptance. It is the starting port of carrier's liability upon receipt of cargo from shippers.

**Port** | (a) Harbor with piers or dock. (b) Left side of a ship when facing the bow. (c) Opening in a ship's side for handling freight.

**Port of Arrival** | Location where imported merchandise is off-loaded from the importing aircraft or vessel.

**Port of Call** | A port where a vessel discharges or receives traffic

**Port of Entry** | A port where cargo and containers destined elsewhere are actually discharged from a vessel.

**Port of Discharge (POD)** | The port at which cargo or containers are unloaded from a vessel. When transshipment is needed, there can be a number of PODs during the course of shipment until it reaches the final POD.

**Port of Loading (P.O.L.)** | The port at which cargo or containers are loaded onto vessels.

**Pre-Arrival Processing System (PAPS)** | An electronic system that allows U.S. Customs to review and pre-release shipments for import into the U.S.

Pre-Arrival Review System (PARS/INPARS) | Available both at the border and inland (INPARS). An electronic system that allows CCRA to review and pre-release shipments for import into Canada.

**Private Company** | A company whose shares are not traded on the open market.

Product Improvement Plan / Property Improvement Plan (PIP) | A document, usually created by a hotel brand, that details the improvements that must be made to a hotel property to obtain or maintain that hotel brand flag. PIPs are usually created upon transfer of ownership and renewal of license agreements.

**Project Management** | A type of firm that works directly on behalf of the owner, managing all the portions of the design and construction work, and that generally holds no subcontracts.

**Property Condition Assessment** | A detailed inspection of a property's existing conditions often done as part of a property transfer or as a due diligence project.

**Public Company** | A company that has issued securities through a public offering, and whose securities are traded on the open market.

**Purchasing Agent** | An individual who is responsible for sourcing, quotations, negotiations, planning, coordinating, tenders, material inward etc. for the project's FF&E and OS&E.

Q

**Quarantine** | The period during which a vessel is detained in isolation until free from any contagious disease among the passengers or crew. The word is now applied to the sanitary regulations, which are the modern substitute for quarantine. During the quarantine period, the Q flag is hoisted.

**Quarantine Buoy** | One of the yellow buoys at the entrance of a harbor indicating the place where vessels must anchor for the exercise of quarantine regulations.

Quarantine Declaration | A document signed by the captain and the ship's doctor before the port health officer when a ship arrives at the quarantine station. It gives the name of the ship, tonnage, number of crew, first port of voyage and date of sailing, intermediate ports called, number of passengers for the port at which the vessel is arriving, number of transit passengers, cases of infectious diseases during voyage, deaths, nature of cargo, and name of agents. The port health officer then proceeds with the medical inspection of passengers and crew. Also called 'Entry Declaration.'

**Quarantine Dues** | A charge against all vessels entering a harbor to provide for the maintenance of medical control service. Also called "Quarantine Fees."

Quarantine Flag (Q Flag) | A yellow flag used as a sanitary signal. It is displayed by all vessels entering a harbor, and also when a contagious or infectious disease exists on board or when the vessel has been placed in quarantine.

**Quarantine Harbor** | A place where vessels in quarantine are stationed when arriving from contaminated ports.

**Quarantine Station** | A medical control center located in an isolated spot ashore where patients with contagious diseases from a vessel in quarantine are taken. It is also used for passengers and crews of vessels arriving from suspected ports while fumigation or any other disinfection is carried out onboard ship.

R

**Real Estate Investment Trusts (REITs)** | A company that purchases and manages a portfolio of real estate or real estate loans to earn profit for its shareholders, using money invested by its shareholders.

Received-for-Shipment Bill of Lading | A term used in contrast to shipped bill of lading or on-board bill of lading. This kind of bill of lading is normally issued to acknowledge receipt of shipment before cargo loading or before the official original bill of lading is issued. Nowadays, not many shippers ask for this kind of bill of lading.

**Reefer** | The generic name of a temperature-controlled container. The containers, which are insulated, are specially-designed to allow temperature-controlled air circulation within the container. A refrigeration plant is built into the rear of the container.

**Relative Humidity** % | The ratio of the actual amount of water vapor in the air to the maximum it can hold at a given temperature, multiplied by 100.

**Relay** | To transfer cargo from one ship to another of the same ownership.

**Release Note** | A receipt signed by a customer acknowledging the delivery of cargo.

**Release Notification System (RNS)** | The electronic notification system that provides customers, customs agencies, and customers' broker representatives with proactive notification of shipment acceptance, review, and release.

Repairs and Maintenance (R&M) | Preventative maintenance and normal repairs to equipment due to wear and tear. These repairs need to be done whether or not a property is being upgraded, renovated, or repositioned. For instance, replacing a filter on the HVAC system is an R&M item; replacing the entire HVAC system is a capital expense.

**Return on Investment (ROI)** | The monetary benefits derived from having spent money on developing or renovating a hotel.

**RevPAR** | Room Revenue Per Available Room, expressed as the product of the occupancy rate times the attained average daily rate.

**Revenue Ton (R/T)** | The greater weight of measurement of cargo where 1 ton is either 1,000 kilos or 1 cubic meter (for metric system). Also known as "Bill of Lading Ton" or "Freight Ton." It is used to calculate freight charges.

**Roll-on/Roll-off (Ro/Ro)** | A feature designed in the specially constructed vessel in both the loading and discharging ports.

**Route** | The plan of movements of a vessel from the first port of call to her final destination.

S

**Said to Contain (STC)** | A standard clause used to protect carriers, NVOCC operators, or forwarders when cargo are stuffed into the container by shippers, their agents, or other third parties. See also "Shipper's Load and Count."

**Salvage** | Property that has been recovered from a wrecked vessel or the recovery of the ship herself.

**Salvage Clause** | A marine insurance policy clause that states the proportion of salvage charges for which underwriters are liable.

**Salvage Lien** | A maritime lien that exists when a ship or goods come into the possession of one who preserves them from the perils at sea. All salvage services carry with them a maritime lien on the items saved.

**Salvage Value** | The value of which salvage is awarded. It generally means the value of ship and cargo when they have been brought to a place of safety by the salvors.

**S-corporation** | A form of corporation, allowed by the IRS for most companies with 75 or fewer shareholders, which enables the company to enjoy the benefits of incorporation, but be taxed as if it were a partnership.

**Scope of Services** | The itemized description of all services to be rendered by a consultant.

**Scope of Work** | The itemized description of all renovation or construction tasks in a capital project.

**Seal** | A metal strip and lead fastener used for locking containers, freight cars, or truck doors. Seals are numbered for record and security purposes.

**Seal Record** | A record of the number, condition, and marks of identification on seals made at various times and places, referring to the movement of the container between origin and destination.

**Select Service Hotel** | A hotel that offers only some of the facilities, services, and guest amenities typically offered by Full Service hotels, if offered at all. This product type largely reflects rooms-only operations, typically with nonexistent or very limited food and beverage options and meeting facilities.

Service Contract | The Shipping Act of 1984 of the U.S. allows a contract between a shipper (or a shippers' association) and an ocean common carrier, NVOCC operator, or a Shipping Conference in which the shipper makes a commitment to provide a certain minimum quantity of cargo or freight revenue over a fixed time period, and the ocean common carrier, NVOCC operator, or conference commits to a certain rate or rate schedule and a defined service level (such as assured space, transit time, port rotation, or similar service features). The contract may also specify provisions in the event of nonperformance on the part of either party.

**Ship Chandler** | An individual or company selling equipment and supplies for ships.

**Ship Owner** | One of the persons in whom the title of property of a ship or ships is vested.

**Ship Planning** | A function in the operations of container vessels where containers have to be planned for loading onto vessels, taking into consideration the size and weight of containers, transshipment and discharging port rotation, types of cargo, etc. The officer responsible for such function is called a "Ship Planner."

**Shipped Bill of Lading** | A bill of lading issued only after the cargo has actually been shipped on board the vessel, as distinguished from the Received-for-Shipment bill of lading. Also see "On-board Bill of Lading."

**Shipped On-board** | Endorsement on a bill of lading confirming loading of cargoes or containers on a vessel.

**Shipper** | The person for whom the owners of a ship agree to carry goods to a specified destination and at a specified price. Also called "Consignor." The conditions under which the transportation is effected are stipulated in the bill of lading.

**Shipper Owned Container (SOC)** | The container used for cargo shipment is owned by the shipper.

**Shipper's Export Declaration (SED)** | A form often required prior to exporting a product. See "Overview of the Shipper's Export Declaration (SED)" for more information.

**Shipper's Load and Count** | Shipments loaded and sealed by shippers and not checked or verified by the carriers or forwarders. Neither the carriers nor the forwarders will assume any liability for shortages of cargo as long as the container seal remains intact at the time of devanning.

**Shipping Order** | A set of documents of carriers or forwarders that allows the shippers to book shipping space with them. There are a number of copies with the same form and contents but with different names – the 1st copy is called Shipping Order, and the remainder are called Shipping Order Copy or Dock Receipt – and for different purposes such as space control, surveyor, and sworn measurer, confirmation of receipt of cargo/containers, etc. As EDI is more popular nowadays and used by both the shipper and Customs, a hard copy Shipping Order is no longer widely used.

**Shipside Delivery** | A special cargo handling instruction for cargo to be delivered right away at shipside after discharge.

**Shop Drawings** | Drawings of contractor- or vendorsupplied items (i.e. light fixtures, furniture) utilized in a renovation or a construction project. Shop drawings are submitted to the design team for review to verify a product's consistency with the item specified by the designer.

**Shut-out** | Cargo or containers that are not loaded on-board the intended vessel in line with the Shipping Order confirmed with the carrier.

**Slot** | Space on board a vessel occupied by a container.

**Softgoods** | This term can be defined differently by different firms. One common definition is that softgoods consist of everything in the guestroom that is not a casegood (i.e. softgoods would include lighting, wallcovering, artwork, etc.). Others would define softgoods as only the "soft" or fabric items in the room: window treatments and bed treatments, carpet and pad, and soft seating.

**Stability** | The force that holds a vessel upright or returns it to upright if keeled over. Weights on the lower hold increase stability. A vessel is still if it has high stability; tender if it has low stability.

**Stack Car** | An articulated five-platform railcar that allows containers to be double-stacked. A stack car holds ten 40-foot equivalent units.

Standard International Trade Classification (SITC)

A standard numerical code used by the United Nations to classify commodities used in international trade.

Stevedore | See "Longshoreman."

**Store-Door Delivery (STOR/DOR)** | Delivery of goods to the consignee's place of business or warehouse by motor vehicle. Refers to a complete package of delivery services performed by a carrier from origin to final consumption point, whether that be retail, wholesale, or other final distribution facility.

**Store-Door Pickup** | Picking up an empty container from a carrier, delivering it to a merchant, and returning the laden container; the portion of store-door pickup performed by the carrier's trucker.

**Stowage** | A marine team referring to loading freight into the ship's holds.

**Straight Bill of Lading** | A term for non-negotiable bill of lading.

**Stripping** | The unloading of a container.

**Stuffing** | The loading of a container.

**Supply Air** | Cooled or warmed air leaving the evaporator delivered to the interior of the container. Supply air is sometimes called delivery air.

**Surcharge** | An extra or additional charge.

Т

**T-floor** | Interior floor in a reefer, so named because of the longitudinal T-shaped rails that support the cargo and form an plenum for air flow beneath the cargo.

**Tail** | The rear of a container.

**Tank Container** | A specially constructed container for transporting liquids and gases in bulk.

**Tare Weight** | The weight of packing material, or in car-load shipments, the weight of the empty freight car or the weight of the container.

**Tariff** | A publication setting forth the charges, rates, and rules of transportation companies.

**Terminal** | An assigned area in which containers are prepared for loading into a vessel or are stacked immediately after discharge from the vessel.

**Terminal Handling Charge (THC)** | A charge of carriers for recovering the costs of handling FCLs at container terminals at origin or destination.

**Terminal Receiving Charge (TRC)** | A charge assessed by the terminal for cargo being delivered for export.

**Through Rate** | The total rate from the point of origin to the final destination.

**Through Service (Thru Service)** | A combination of transportation by sea and land services to/from the point of origin to the final destination.

**Time Charter** | A charter party hiring a vessel for a specified period of time in which the ship owner provides the vessel, bunkers, and crew while the charterer supplies the cargo.

**Time Volume Agreement (TVA)** | A contract between a carrier and shipper specifying the movement of a number of containers over time.

**Tonnage** | Generally refers to freight handled.

**Total Revenue** | Total income for a hotel from all sources, such as room charges, FF&E income, meeting space rental income, etc.

**Towage** | The charge made for towing a vessel.

**Tramp** | A freighter vessel that does not run in any regular trade lane, but takes cargo wherever the shippers desire.

**Transship** | To transfer goods from one transportation line (trade line) to another or from one ship to another.

**Transshipment Hub** | A port that is employed by a carrier for transshipping its carriers from one transportation line (trade lane) to another.

**Transit Cargo** | Goods onboard, which upon their arrival at a certain port are not to be discharged at that port.

**Transit Port** | A port where cargo received is merely en route and from which they have to be transferred and dispatched to their ultimate destination by coasters, barge, and so on. Also called "Transshipment Port."

Twenty Foot (20') Equivalent Unit (TEU) | Commonly describes 20-foot container.



**UCP500** | Revised and updated version of UCP operating from January 1, 1994.

**UN |** United Nations.

**UNCTAD** | United Nations Conference on Trade and Development

UNCTAD MMO | UNCTAD Multi-Modal Transport Convention

**Underwriter** | In marine insurance, one who subscribes his name to the policy indicating his acceptance of the liability mentioned therein, in consideration of which he receives a premium.

**Uniform Customs and Practice of Documentary Credit (UCP)** | The "Bankers Bible" on Documentary Credit Interpretation issued by the International Chamber of Commerce (I.C.C.).

**Unit Load** | Packages loaded on a pallet, in a crate, or any other way that enables them to be handled at one time as a unit.

**Unit Train** | A train of a specified number of railcars, perhaps 100, wherein the cars remain in a unit for a designated destination of until a change in routing is made.



**Vanning** | A term sometimes used for stowing cargo in a container.

**VAT, Mexico** | Valued-Added Tax on the portion of service provided by the Mexican carrier. The invoicing party is due to collect and remit this tax.

**Vessel's Manifest** | Statement of a vessel's cargo or containers (revenue, consignee, marks, etc.)

**Voyage Charter** | A charter party hiring a vessel for a particular voyage in which the ship owner provides the vessel, bunkers, and crew while the charterer supplies the cargo.

**Voyage Direction** | The sector of a round trip voyage normally denoted by the direction of the sailing.

**Voyage Number** | The numeric identification of a trip undertaken by a vessel on a fixed trade lane.



War Risk | Insurance coverage for loss of goods resulting from any act of war.

**Waybill (WB)** | A document prepared by a transportation line at the point of a shipment. Shows the point of the origin, destination, route, consignor, consignee, description of shipment, and amount charged for the transportation service. A waybill is forwarded with the shipment or sent by mail to the agent at the transfer point or waybill destination. Unlike a bill of lading, a waybill is not a document of title.

**Weight Cargo** | A cargo on which the transportation charge is assessed on the basis of weight.

**Wharfage** | A charge assessed by a pier or dock owner against freight handled over the pier or dock or against a steamship company using the pier or dock.

## NEHMER and HVS DESIGN

702 King Farm Blvd, Suite 600 Rockville, MD 20850 ph: 301.670.1635 | ph: 240.683.7123 info@nehmer.com | designinfo@hvs.com nehmer.com | hvsdesign.com

Warren G. Feldman, AIA, ISHC | CEO | wfeldman@nehmer.com

Scott P. Rosenberg, AIA, MRICS, LEED AP, BD+C | President | srosenberg@nehmer.com

Christine Shanahan, NCIDQ, ASID | Principal | cshanahan@hvs.com